

our power, your passion

EN



Product Catalogue 2021









Contents

CORPORATE SETUP	The Emak Group Outdoor Power Equipment	4 6
LOW-LEVEL ENVIRONMENTAL IMPACT WORK	Battery-powered products	12
CUTTING AND PRUNING	Chainsaws and Pruners Hedgetrimmers	20 38
CUTTING GRASS	Brushcutters Lawnmowers Scarifiers Wheeled brushcutters/Shredders Garden Tractors	44 78 94 98 104
TREATMENTS AND IRRIGATION	Water Pumps Backpack Mistblowers	116 120
PREPARING THE GROWN	Rotary Tillers Earth Augers	124 128
CLEANING	Blowers and Vacuum Cleaners High-pressure Washers	130 136
TRANSPORTING	Transporters	144
SAFETY AND ACCESSORIES	Protective Clothing Lubricant and sundry Accessories	148 160

Symbols

Dawer Constant	Constat Power Motor control electronic system designed to guarantee unvarying performance irrespective of battery charge.	plus Gut	Pluscut Multifunction lawnmowers with collection or mulching system (in mulching operation the grass cuttings are finely shredded and distributed over the lawn surface where they decompose rapidly to become an efficient natural fertiliser).
Easy	EasyOn User-friendly starting system ensures a smooth pick-up of the engine with no kickback, and limits the number of pulls required.	₿iK-GO	iK-GO Emak engine with electric starter running on a rechargeable battery.
Ecsystart	EasyStart System that offers the same advantages as the EasyOn system but with the addition of reduced kickback, thanks to a double starter spring.	instartis	InstartIS Briggs & Stratton engine with electric starter running on a rechargeable battery.
	Decompressor The compression ratio in the cylinder reduces when the starter is pushed in, allowing the engine to be started with less effort.	READ SHART	ReadyStart System that automatically detects the engine temperature and feeds the optimal quantity of fuel to the carburettor. No need for primer or closing of the choke.
	Lateral chain tensioner This device simplifies tensioning adjustments while avoiding any contact with the chain.	W O Govice	3-cutting device Versatile cutting system that includes mulching, pick-up and deflector for rear discharge (optional).
OnBoard	OnBoard Clutch Reduces the risk of the clutch jamming and simplifies routine maintenance while also making for easier chain replacements.		4-cutting device Versatile cutting system that includes mulching, collection and side discharge as standard, with optional deflector for rear discharge.
Vib Cut	VibCut An antivibration system that isolates the engine from the handles and the body of the machine, considerably reducing the vibrations transmitted to the user during operation so as to guarantee maximum comfort and easy handling.	Decksb	Deck Wash Quick-fit connector for washing the cutting deck after use. Convenient and practical, it helps keeps the deck in tip-top condition at all times.
SRS D-C	SRS Safety Release System Innovative quick release system allowing the operator to step away from the machine in an instant, for maximum protection and safety.	Powensharp	Power Sharp Practical system that enables the chain to be sharpened in just 5 seconds without the use of tools. Simply attach the sharpening stone device onto the guide bar and operate the chain saw at maximum speed, pressing hard against the device for several seconds.
Strake	4-Stroke Four-stroke engines that reduce unburned hydrocarbon emissions by up to 85% and nitrogen oxide emissions by up to 65%. Tiltable through 360°, they run smoothly in any position.	Premium Safety	Premium Safety A complete line of protective work clothing. Ensures maximum safety without restricting movement.
AlwaysOn	AlwaysOn On/off switch that returns automatically to the "on" position after each stop, thus eliminating the risk of flooding the carburettor.	original accessories spore parts	Original accessories and spare parts Quality mark identifying original Emak parts and accessories. Designed to the most stringent quality standards, these items guarantee smoother operation of the machine and longer service life.

efco'

The Emak Group

Our Vision

"Innovative solutions for the best customer value"

We aim to operate as one of the world's foremost players in the development, production and distribution of machines, components and accessories for gardening, agriculture, forestry and industry, with an offering of innovative products and services designed to make the work of our clients in the consumer and professional markets efficient and enjoyable, guaranteeing that they always receive the highest possible value.



Structure

The **Emak Group** is active in the development, production and worldwide sale of an extensive range of products for three business segments:

Outdoor Power Equipment

 products for gardening, forestry and agriculture, including brushcutters, lawnmowers, garden tractors, chainsaws, rotary tillers and rotary cultivators.

Pumps and High Pressure Water Jetting

- products for agriculture, including centrifugal and diaphragm pumps for crop spraying and weed control;
- products for industry, including pumps for industrial applications and high and very-high pressure systems;
- products for cleaning, namely professional and semiprofessional high-pressure washers, floor scrubber-dryers and vacuum sweepers.

Components and Accessories

• products such as strimmer line and line heads for brushcutters, accessories for chainsaws, guns, valves and nozzles for high-pressure washers and for agricultural applications, plus precision farming products (sensors and computers).

The group has approximately 2,000 employees overall.





The Emak Group

Divisions and Product Range

Outdoor Power Equipment







efco'



BNBBI

Pumps and High Pressure Water Jetting



Components and Accessories





efco'

Outdoor Power Equipment

Our Passion

Emak's green ethos is made up of certainty, innovation and completeness. Our green credentials are based on care, respect, passion and design focus. That's why, with our **Efco**, **Oleo-Mac**, **Bertolini** and **Nibbi** brands, **Emak** stands as a benchmark in groundcare and garden maintenance for professionals and amateurs alike. A passion that has been all-Italian for more than 50 years. There's an **Emak** for everyone.



Structure

Emak operates in the **Outdoor Power Equipment** segment through **9** companies engaged in the development, production and sale of products for gardening and forestry, and small agricultural machines, including brushcutters, lawnmowers, garden tractors, chainsaws, rotary tillers and rotary cultivators.

EMAK UK LTD. Burntwood, United Kingdom

EMAK FRANCE SAS Rixheim, France

EMAK SUMINISTROS ESPAÑA SA Madrid, Spain

> **EMAK DO BRASIL INDUSTRIA LTDA** Ribeirão Preto, Brazil

VICTUS-EMAK Sp.z o.o. Poznan, Poland EPICENTER Ltd

Kiev, Ukraine

EMAK S.P.A. Bagnolo in Piano, Italy Isernia, Italy JIANGMEN EMAK OUTDOOR POWER EQUIPMENT Co.Ltd Jiangmen, China

TAILONG (ZHUHAI) MACHINERY MANUFACTURING EQUIPMENT Co.Ltd Zhuhai - Guangdong, China

- PRODUCTION SITES
- BRANCHES
- PRODUCTION SITES AND BRANCHES


Facts and Figures

4 brands 4 production units 8 countries with direct presence ~800 personnel distributors 150 115 countries served 22 product families 250 models



Outdoor Power Equipment

Products and Accessories Range



Gardening, farming and forestry tools for home users and professionals. **Efco** covers all shades of green. With different models to meet each user's needs but all sharing the same exceptional quality standards in terms of performance, reliability, comfort and safety. The accessories range is offered as an extension and completion of the product range. Ergonomics, quality and styling are essential ingredients of the development of **Efco**'s products: primarily designed to meet the needs of professionals whilst also taking care of the requirements of less expert users who insist on the very best. A truly comprehensive range of superb quality products at highly competitive prices – that's the **Efco** formula.

Home-plus





Home-plus

A range of machines aimed at the home user, for tidying and cleaning the garden, cutting hedges and small trunks or stems, and DIY jobs in general. Characterized by lightweight and compact construction, to make the task of the operator that much simpler. Easy to start, easy to use, easy to maintain: these are the ideal tools for getting things done quickly and neatly around the home.

Tough-tech





Tough-tech

Solid and dependable, these are machines designed for heavy and frequent use in countryside environments: clearing overgrown and uncultivated areas, pruning and cutting firewood, crop irrigation and disinfestation tasks. Designed adopting solutions certain to ensure high work rates and maximum durability over time.

Sharp-pro





Sharp-pro No-nonsense everyday tools for the busy professional, these are machines that stand out for the toughness of their components, their high performance and their matchless long-term durability. Specific materials used in construction guarantee unwavering quality even when tackling the most severe and lengthy of tasks, like forestry work and the clearance of uncultivated areas or scrub and undergrowth.













The New Products

Battery-powered products

Battery-powered Lawnmowers LRi 40 P LRi 44 T	17
Chainsaws and Pruners	
Professional petrol engine Chainsaws MT 6300	28
H series pruners PTH 2500	30
Brushcutters	
Bradhouttore	
H series petrol engine Brushcutters - Multifun DSH 250 D - DSH 2500 D	ction 50
H series petrol engine Brushcutters - Multifun	
H series petrol engine Brushcutters - Multifun DSH 250 D - DSH 2500 D	
H series petrol engine Brushcutters - Multifund DSH 250 D - DSH 2500 D Scarifiers Scarifier for home use	50

Wheeled brushcutters	
Wheeled brushcutters for home use DEB 517	100
Wheeled brushcutters for intensive use DEB 518	101
Professional wheeled brushcutters DEB 5158 DEB 528	102
Garden Tractors	
Side-discharge Garden Tractors EF 108 L/16 K	107
Rear-discharge Garden Tractors EF 92/16 K H	108
Professional all-terrain Garden Tractors TUAREG 92 EVO TUAREG 92 EVO 4X4	112
Blowers and Vacuum Cleaners	
Handheld Blowers and Vacuum Cleaners SA 2500	133
Backpack Blowers SA 2063	134



LOW-LEVEL ENVIRONMENTAL IMPACT WORK		CUTTING WOOD FOR FIREPLACES, SMALL PRUNING, DIY JOBS WITH A BATTERY- POWERED CHAINSAW CUTTING HEDGES WITH SMALL STEMS WITH A BATTERY-POWERED HEDGETRIMMER FINISHING THE LAWN ON SMALL AND FLAT GROUND WITH A BATTERY-POWERED BRUSHCUTTER CUTTING THE GARDEN LAWN WITH A BATTERY-POWERED LAWNMOWER CLEAR LEAVES WITH A BATTERY-POWERED BLOWER CUTTING WOOD FOR FIREPLACES, SMALL PRUNINGS, DIY JOBS	Battery-powered products
	CUTTING AND PRUNING	CUTTING DOWN AND CUTTING UP LARGE TREES PRUNING TREES	Chainsaws and Pruners
		CUTTING HEDGES WITH SMALL STEMS CUTTING LARGE HEDGES WITH DENSE VEGETATION	DGETRIMMER POWERED Battery-powered products R Chainsaws and
		FINISHING OFF THE LAWN ON SMALL AND FLAT GROUND	Brushcutters
		FINISHING OFF THE LAWN ON LARGE TRACTS OF LAND FINISHING OFF THE LAWN ON WIDE AND DISCORDANT TERRAIN CUTTING RUSHES, CLEANING THE UNDERGROWTH	Pruners Hedgetrimmers Brushcutters Brushcutters Vater Pumps Backpack
	CUTTING GRASS	CUTTING THE GARDEN LAWN	Lawnmowers
		SCARIFYING THE LAWN	Scarifiers
		TRIMMING AND MOWING GRASS, WEEDS, INVASIVE VEGETATION	
		CUTTING THE LAWN GRASS ON A LARGE SCALE	Garden Tractors
	TREATMENTS AND	IRRIGATING PLANTS, VINEYARDS, ORCHARDS	Water Pumps
	IRRIGATION	DISINFESTING PLANTS, VINEYARDS, ORCHARDS	Backpack Mistblowers
	PREPARING THE GROWN	SOWING AND CULTIVATING DRILLING THE SOIL	
	CLEANING	BLOWING AND COLLECTING LEAVES BLOWING LEAVES, OLIVES, HAZELNUTS	
	CLEANING	WASHING THE CAR, WASHING THE OUTSIDE FLOORING	
	TRANSPORTING	TRANSPORTING LOADS, WOOD, SOIL	Transporters



Chainsaws
Hedgetrimmers
Brushcutters
Lawnmowers
Blowers
Electric
Battery-powered
H series compact
MT series compact
H series medium power
MT series medium power
Professional
Pruning
H series pruners
Telescopic Pruners
Electric
Battery-powered
Professional
Shaft
F () ()
Electric
Battery-powered
H series lightweight
H series lightweight multifunction
STARK series lightweight
DS series lightweight
DS series lightweight multifunction
H series medium power
STARK series medium power
DS series medium power
DS series medium power multifunction
Professional
Backpack
Electric
Battery-powered
COMFORT PLUS push-type
COMFORT PLUS self-propelled
ALLROAD PLUS 4 self-propelled
ALLROAD ALUMINIUM self-propelled
ALUIMINIUM PRO self-propelled
MR 55 self-propelled professional
For home use
Professional
For home use
For intensive use
Professional
Professional
Rider
Side-discharge
Rear-discharge
Professional all-terrain

Self-priming Water Pumps Not self-priming Water Pumps

Backpack

Compact
Medium power
Medium power
Battery-powered
Handheld
Backpack
Cold water
Hot water
Compact
Professional





The evolution of eco-friendly tools: quiet, practical and versatile.

Technology and comfort

The **Efco** battery-powered range constitutes the evolution of DIY gardening power tools. These tools combine efficiency and performance akin to that of their medium power petrol engine counterparts, with the practicality and ease of use typical of a battery-powered tool. Switching to **Efco** battery-powered products removes the hassle of preparing fuel/oil mixture, making sure it doesn't deteriorate, and dealing with oil and fuel spills. The battery used is a high-tech device, compatible with a huge number of charging cycles equivalent to many years of use, whether fully charged or partially charged. The battery is also completely interchangeable, functioning like an energy store that's always ready for use with any application in the range. Finally, **Efco** battery-powered tools deliver the all-important guarantee of environmental respect, thanks to the absence of combustible fuel and the elimination of noise pollution. The attractive styling of **Efco** battery-powered products makes them absolutely unique and iconic in the field of garden maintenance equipment.





Exterior mounted battery to reduce structural bulk without reducing ruggedness or increasing weight.



Machines designed for optimal balance and minimal operator fatigue.



Fully interchangeable batteries rated 2.5 or 5 Ah, compatible with all applications in the range.



Motor control electronic system designed to guarantee unvarying performance irrespective of battery charge.



Adjustable speed blower to provide exactly the right power for the job in hand.



Steel deck lawnmower, cutting diameter of 41 or 46 cm, with facility to operate also with a double battery for the utmost flexibility and to mow areas of up to 1000 m².



Battery-powered products

Guide to selection

		HOME	COUNTRYSIDE
CUTTING WOOD FOR FIREPLACES, SMALL PRUNING, DIY JOBS WITH A BATTERY-POWERED CHAINSAW	Chainsaws	MTi 30	
CUTTING HEDGES WITH SMALL STEMS WITH A BATTERY-POWERED HEDGETRIMMER	Hedgetrimmers	TGi 45	
FINISHING THE LAWN ON SMALL AND FLAT GROUND WITH A BATTERY-POWERED BRUSHCUTTER	Brushcutters	DSi 30	
CUTTING THE GARDEN LAWN WITH A BATTERY-POWERED LAWNMOWER	Lawnmowers	LRi 40 LRi 44 LRi 48	
CLEAR LEAVES WITH A BATTERY-POWERED BLOWER	Blowers	SAi 60	

efco"

Battery-powered Chainsaws

The cordless battery-powered chainsaw is the perfect tool for pruning, cutting branches and small and medium-sized firewood. The battery-powered chainsaw stands out for its compact and ergonomic design for more comfortable use of the tool. Equipped with a top notch Oregon cutting tool with high-strength thin chain for optimal penetration, the **MTi 30** battery-powered chainsaw is ideal for DIY duties, eliminating the exhaust fumes and noise of a petrol engine tool with no compromise in terms of performance and reliability.





Low weight and compact dimensions.

Oregon 12" bar and chain.



No-tools chain adjustment.



Home

	MTi 30	
Motor type	Brushless	
Voltage	40 V	
Operating batteries	Bi 5,0 EF	
Bar type	Oregon, sprocket-nose	
Bar length	30 cm / 12"	
Chain pitch	3/8" x .043"	
Chain speed	16 m/s	
Oiler	automatic/zero oil flow with motor stopped	
Oil reservoir capacity	0.2 L	
Chain tensioner	tool-free, knob system	
Working time up to (*)	160 cuts	
Weight without battery	2.8 kg	
Charging time with CRG	220' (5.0 Ah)	
Charging time with FAST CRG	70' (5.0 Ah)	

* Cut of wood section up to 10 cm diameter. Working time can be subject to variations according to working conditions and type of wood to be cut

Available from spring 2021



Battery-powered Hedgetrimmers

The freedom of movement allowed by the absence of a power cable makes battery-powered hedgetrimmers ideal for duties around the garden. Equipped with high quality laser-treated blades to ensure high cutting precision without damaging vegetation, battery-powered hedgetrimmers are the perfect solution thanks to their ergonomic design and total absence of exhaust emissions. The rugged gearbox ensures reliability and long life, while the batteries provide up to 2 hours of continuous operation so that jobs can be completed on a single charge.







High quality laser-sharpened 45 cm blades.

Very long working times.

Dual action.



Home

	TGi 45	
Motor type	Brushed	
Voltage	40 V	
Operating batteries	Bi 2,5 EF / Bi 5,0 EF	
Blade type	dual action	
Blade length	45 cm	
Blade tooth spacing	20 mm	
Sound pressure/power level	81.4/90 dB(A)	
Lh/rh vibration level	< 2.5 m/s ²	
Running time, light use (*)	60' (2.5 Ah) / 120' (5.0 Ah)	
Running time, intensive use (*)	45' (2.5 Ah) / 90' (5.0 Ah)	
Weight without battery	3.0 kg	
Charging time with CRG	110' (2.5 Ah) / 220' (5.0 Ah)	
Charging time with FAST CRG	50' (2.5 Ah) / 70' (5.0 Ah)	

(*) Indicative data which may vary depending on working conditions and the type of vegetation cut

efco'

Battery-powered Brushcutters

The **DSi 30** is an irreplaceable tool for working around the garden. Combines the low weight and ease of use typical of battery powered tools with the practicality of a Load&Go line head, easily refillable without the use of tools. Performance is fully comparable with that of a medium power petrol engine brushcutter, with 30 cm cutting diameter and 2 mm diameter "Pro-Silent" line.





Rugged and well-balanced handle.

30 cm cutting diameter.

Load&Go head.



Home

DSi 30

Motor type	Brushed	
Voltage	40 V	
Operating batteries	Bi 2,5 EF / Bi 5,0 EF	
Cutting diameter	30 cm	
Cutting equipment	103 mm dia. Load&Go line head with 2 mm dia. nylon line	
Handle	single, adjustable	
Sound pressure/power level	76/87 dB(A)	
Lh/rh vibration level	< 2.5 m/s ²	
Running time, light use (*)	30' (2.5 Ah) / 60' (5.0 Ah)	
Running time, intensive use (*)	20' (2.5 Ah) / 40' (5.0 Ah)	
Weight without battery	2.9 kg	
Charging time with CRG	110' (2.5 Ah) / 220' (5.0 Ah)	
Charging time with FAST CRG	50' (2.5 Ah) / 70' (5.0 Ah)	

(*) Indicative data which may vary depending on working conditions and the type of vegetation cut



Battery-powered Lawnmowers

The transition to battery power offers significant benefits even for lawnmowers, including results that rival classic petrol engine machines. With these machines (of which **LRi 44** and **LRi 48** are also available in a self-propelled version), mowing duties benefit from ease of use, reduced noise levels and the complete elimination of exhaust gas. Forget about having to empty the fuel tank to prepare for winter storage, replace the spark plug, clean the air filter, or worry about stored fuel-oil mixture deteriorating: all this is no more than a distant memory with battery-powered motors, without any compromise in performance. The **LRi 44** and **LRi 48** are both equipped with a double battery housing, making it possible to extend running time with up to two 5 Ah batteries, sufficient for mowing larger areas. Both machines feature a steel deck, centralised cutting height adjustment controls, generously sized grass catcher and, for **LRi 48** models, a 4-in-1 cutting function, allowing for cutting without grass collection, with mulching system or side discharge. Model **LRi 40 P** is suitable for small gardens thanks to its compact plastic deck and maneuverability.



	< 300 m ²	<700 m²	< 500 m²	Contraction of the second seco	
	LRi 40 P***	LRi 44 P	LRi 44 T***	LRi 48 P	LRi 48 T
Motor type	Brushless	Brushless	Brushless	Brushless	Brushless
Voltage	40 V	40 V	40 V	40 V	40 V
Max no. of batteries	up to 1	up to 2	up to 2	up to 2	up to 2
Operating batteries	Bi 2,5 EF / Bi 5,0 EF	Bi 2,5 EF / Bi 5,0 EF	Bi 5,0 EF	Bi 5,0 EF	Bi 5,0 EF
Deck material	polypropylene	steel	steel	steel	steel
Propulsion	push-type	push-type	self-propelled	push-type	self-propelled
Cutting diameter	37 cm	41 cm	41 cm	46 cm	46 cm
Cutting height	from 18 to 60 mm	from 28 to 75 mm	from 28 to 75 mm	from 28 to 75 mm	from 28 to 75 mm
Grass catcher capacity	40 L	70 L	70 L	70 L	70 L
Mulching/Side-discharge	not available/not available	not available/not available	not available/not available	standard/standard	standard/standard
Mowing surface area up to (*)	150 m² (1x2.5 Ah) 300 m² (1x5.0 Ah)	175 m ² (1x2.5 Ah) 350 m ² (2x2.5 Ah) 350 m ² (1x5.0 Ah) 700 m ² (2x5.0 Ah)	250 m² (1x5.0 Ah) 500 m² (2x5.0 Ah)	250 m² (1x5.0 Ah) 500 m² (2x5.0 Ah)	250 m² (1x5.0 Ah) 500 m² (2x5.0 Ah)
Weight without batteries	13 kg	23 kg	25 kg	27 kg	29 kg
Charging time with CRG	110' (2.5 Ah) / 220' (5.0 Ah)	110' (2.5 Ah) / 220' (5.0 Ah)	220' (5.0 Ah)	220' (5.0 Ah)	220' (5.0 Ah)
Charging time with FAST CRG	50' (2.5 Ah) / 70' (5.0 Ah)	50' (2.5 Ah) / 70' (5.0 Ah)	70' (5.0 Ah)	70' (5.0 Ah)	70' (5.0 Ah)

(*) Cutting performance depends on several factors including: garden shape, surface characteristics (length, grass moisture), ground speed, type of cut (collection, mulching or side discharge)

*** Available from spring 2021

efco'

Battery-powered Blowers

With the leaf blower having become an essential piece of equipment for clearing work in the yard and garden, the **SAi 60** is the most modern and practical version thanks to its battery operation, ideal power output for various duties, and air velocity control.



Air outlet velocity regulator.



Constant performance irrespective of battery charge.



Well-balanced tool.



Home

	SAi 60
Motor type	Brushless
Voltage	40 V
Operating batteries	Bi 2,5 EF / Bi 5,0 EF
Max outlet air velocity	40 m/s
Adjustable air velocity	yes, specific command (roller)
Sound pressure/power level	83.2/97 dB(A)
Vibration level	< 2.5 m/s ²
Running time, maximum speed	15' (2.5 Ah) / 30' (5.0 Ah)
Running time, minimum speed	40' (2.5 Ah) / 90' (5.0 Ah)
Weight without battery	3.3 kg
Charging time with CRG	110' (2.5 Ah) / 220' (5.0 Ah)
Charging time with FAST CRG	50' (2.5 Ah) / 70' (5.0 Ah)



Bi Batteries

The **Efco** range of batteries comprises two power ratings: 2.5 and 5 Ah, both of which are the same dimensions and perfectly interchangeable in all applications. Equipped with indicator system to overload cutout and battery charge. When the tool is in use the LEDs constantly show the charge status of the batteries.



	Bi 2,5 EF	Bi 5,0 EF
Charging time with CRG	110 min	220 min
Charging time with FAST CRG	50 min	70 min
Voltage	40 V	40 V
Capacity	2.5 Ah	5 Ah
Technology	Lithium Ion cells	Lithium Ion cells
Charge levels	4 LEDs	4 LEDs
Weight	0.7 kg	1.3 kg

Cannot be used on the LRi 48 lawnmower.

CRG Battery chargers

For charging **Bi 2,5 EF** and **Bi 5,0 EF** batteries and keeping them in perfect condition. Use of the latest electronics means batteries are charged in complete safety to maximise their working life and minimise mains power consumption. The **FAST CRG** charger also makes it possible to have the charging time: this means it takes just 50 minutes to charge the 2.5 Ah battery. GS and ETI certified, the battery chargers are available with different plug types (EU, UK and US standard).



The battery charger body is designed to allow it to be hung on a wall.





	CRG	FAST CRG
Voltage	110-240 V, 50-60 Hz	110-240 V, 50-60 Hz
EF Bi 2,5 battery charging time	110 min	50 min
EF Bi 5,0 battery charging time	220 min	70 min
Weight	0.6 kg	1.0 kg



Powerful, versatile and easy to use: your indispensable helpmates for cutting and pruning.

Technology and comfort

Pruning, felling, limbing and DIY: there's an **Efco** chainsaw to meet the needs of every task, whether in the garden or in the woods. Albeit with different characteristics, all the models share quality, ease of use and maintenance, and reliable top performance. Top-quality bars and chains ensure clean and accurate cuts, without damaging the vegetation. Even in the event of prolonged use, our chainsaws offer superior performance and maximum efficiency thanks to the low fuel consumption and smooth and constant engine torque. The high standards of technical equipment fitted as standard ensure the maximum safety which, in the electric models, is attested to by our international certifications, including GS and IMQ.





Piston with 2 rings, forged and machined steel crankshaft and connecting rod, needle roller bearings, nickel plated cylinder: high and constant efficiency guaranteed over time, even when undertaking heavy work schedules.



The EasyOn starting system ensures any user can set the machine running simply and effortlessly, with a minimal number of pulls on the cord.



The Primer facilitates starting even in the harshest climates.



Fuel tank with externally visible level; easy management of refueling intervals.



Aluminium oil pump: ensures zero flow with engine idling and long, durable service.



"Ice device": ensures the machine can operate without difficulty even at low temperatures (below 0°C), avoiding the formation of ice on the air filter.



Chainsaws and Pruners

Guide to selection

		HOME	COUNTRYSIDE	WOODLAND	URBAN
CUTTING WOOD FOR	Electric	MT 2000 E			
FIREPLACES, SMALL PRUNINGS, DIY JOBS	Battery-powered	MTi 30			
	H series compact	MTH 400 /	/ MTH 4000		
LIMBING UP, CUTTING OF SMALL PLANTS AND FIREWOOD	MT series compact	МТ	/ MT 3500 S 3710 4110		
	H series medium power		/ MTH 5100 / MTH 5600		
	MT series medium power		4510 5200		
CUTTING DOWN AND CUTTING UP LARGE TREES	Professional			MT 6 MT 6	5500
	Pruning	MTT 2500 MTT 3600			
PRUNING TREES	H series pruners	PTH 2500			
	Telescopic Pruners		РТХ	2710	



Electric Chainsaws

Electric chainsaws are the ideal tool for quick and easy jobs around the home and minor pruning tasks: from cutting firewood for stoves and fireplaces to pruning trees around the garden and DIY activities. **MT 2000 E** model is a compact, extremely easy to handle chainsaw, with an easy starting procedure and minimal maintenance requirements: it's the perfect combination of superior performance and practicality.



Chain tensioning by means of a simple knob, without the use of tools.



Home

MT 2000 E

2.0 KW
230 V / 50 Hz
41 cm/16" (sprocket)
3/8" x .050"
automatic/zero oil flow with engine stopped
0.35 L
84.3/106.5 dB(A)
3.9/4.4 m/s ²
4.4 kg



Battery-powered Chainsaws

The cordless battery-powered chainsaw is the perfect tool for pruning, cutting branches and small and medium-sized firewood. The battery-powered chainsaw stands out for its compact and ergonomic design for more comfortable use of the tool. Equipped with a top notch Oregon cutting tool with high-strength thin chain for optimal penetration, the **MTi 30** battery-powered chainsaw is ideal for DIY duties, eliminating the exhaust fumes and noise of a petrol engine tool with no compromise in terms of performance and reliability.





Low weight and compact dimensions.

Oregon 12" bar and chain.

No-tools chain adjustment.



МТі

Home

IVITI SU
Brushless
40 V
Bi 5,0 EF
Oregon, sprocket-nose
30 cm / 12"
3/8" x .043"
16 m/s
automatic/zero oil flow with motor stopped
0.2 L
tool-free, knob system
160 cuts
2.8 kg
220' (5.0 Ah)
70' (5.0 Ah)

* Cut of wood section up to 10 cm diameter. Working time can be subject to variations according to working conditions and type of wood to be cut

Available from spring 2021

efco"

H series petrol engine Chainsaws

Compact

At the entry level of the Efco range, "H" series chainsaws are designed to provide the ideal combination of performance and economy for jobs around the home and on smallholdings. Perfect for home use, MTH 4000 model is the most compact and lightweight in the series, featuring innovative design, top-of-class performance and extremely reliable components.



Nylon filter: the large filtration surface increases working time between filter cleaning operations.



EasyOn: reduced kick-back easy starting system.



adjustments while avoiding all risks of contact with the chain.



Adjustable aluminium oil pump: facilitates the operator's job by allowing the oil feed to be adjusted to suit the workload on the machine and the bar/chain combination. Zero oil flow with the engine at idling speed ensures lower consumption and reduced environmental impact.





MTH 400 MTH 4000

Power/Displacement	2.3 HP - 1.7 kW/38.9 cm ³
Bar length (nose)	35-41 cm/14"-16"
Chain (pitch x gauge)	Oregon 3/8" x .050"
Oil pump	automatic in aluminium/adjustable/zero flow rate at idle speed
Oil/fuel tank capacity	0.22 L/0.32 L
Sound pressure/power level	103.2/111.5 dB(A)
Lh/rh vibration level	6.9/7.1 m/s ²
Dry weight without bar and chain	4.5 kg



H series petrol engine Chainsaws

Medium power

Suitable for home use and for smallholders, the higher displacement "H" series chainsaws provide the ideal combination of performance and economy.



Low operating temperatures: enhanced operator comfort and safety, plus longer engine life.



Minimal vibrations: guaranteed by the machine's anti-vibration systems, which enhance the overall operating comfort.



Nickel plated cylinder: for longer working life.



Stable fuel-air mixture: for smooth operation of the machine.







MTH	510
MTH	5100

MTH 560 MTH 5600

Power/Displacement	3.0 HP - 2.2 kW/50.9 cm ³	3.5 HP - 2.6 kW/54.5 cm ³
Bar length (nose)	41-46-51 cm/16"-18"-20" (sprocket-nose)	41-46-51 cm/16"-18"-20"
Chain (pitch x gauge)	Oregon .325" x .050" (16"-18")325" x .058" (20")	Oregon .325" - 3/8"
Oil pump	automatic/adjustable/zero flow rate at idle speed	automatic/adjustable/zero flow rate at idle speed
Oil/fuel tank capacity	0.27 L/0.5 L	0.27 L/0.5 L
Sound pressure/power level	110/113 dB(A)	113/116 dB(A)
Lh/rh vibration level	5.2/4.8 m/s ²	7.2/7.0 m/s ²
Dry weight without bar and chain	5.4 kg	5.5 kg

efco'

MT series petrol engine Chainsaws Compact

The compact chainsaws are designed incorporating the technology used in higher power models: they guarantee performance at the top of their category, ensuring the maximum efficiency and minimum expenditure of time and energy. Occasional minor pruning tasks or cutting small diameter firewood can be carried out using practical and easy-to-use tools. The devices specifically designed for incorporation on these models make for extremely practical use and routine maintenance.



Piston with 2 rings, forged and machined steel crankshaft and connecting rod, needle roller bearings, nickel-plated cylinder: high and constant efficiency guaranteed over time, even when undertaking heavy work schedules (MT 3710, MT 4110).



Nylon filter for **MT 3710** and **MT 4110**: longer working time between filter cleaning operations thanks to the large filtration surface.



EasyOn starting system: reduces recoil kick-backs during engine starts (**MT 3710**, **MT 4110**).



Lateral chain tensioner for **MT 3710** and **MT 4110**: simplifies tensioning adjustments while avoiding all risks of contact with the chain. The fixing nuts are integral with the chain guard: no risk of nuts falling or getting lost for easier fastening.





MT series petrol engine Chainsaws

Medium power

The medium power petrol engine chainsaws are sufficiently compact for intensive use and compatible with frequent use. Designed to accommodate the needs of the most demanding users on farmland, woodland, as well as in the garden. The versatility combined with an excellent power-weight ratio guarantee optimal cutting performance in all types of applications, such as limbing, pruning and cutting of medium-size trunks. These chainsaws are designed to offer exceptional performance for demanding tasks, from gardening to agriculture.



Piston with 2 rings, forged and machined steel crankshaft and connecting rod, needle roller bearings, nickel-plated cylinder: constant efficiency through time, even when undertaking heavy work schedules.



Nylon filter: the large filtration surface increases working time between filter cleaning operations.



EasyOn starting system: reduces recoil kick-backs during engine starts (**MT 4510**).



The cylinder of model **MT 4510** allows exhaust gas recirculation and is optimised to allow appreciable reductions of fuel consumption.







MT 5200

Power/Displacement	2.9 HP - 2.1 kW/42.9 cm ³	3.4 HP - 2.5 kW/51.7 cm ³
Bar length (nose)	41-46 cm/16"-18" (sprocket - microlite)	41-46 cm/16"-18" (sprocket)
Chain (pitch x gauge)	.325" x .050"	.325" x .058"
Oil pump	automatic/adjustable/zero flow rate at idle speed	automatic/adjustable/zero flow rate at idle speed
Oil/fuel tank capacity	0.22 L/0.32 L	0.27 L/0.5 L
Sound pressure/power level	103/114 dB(A)	104.4/112.9 dB(A)
Lh/rh vibration level	4.3/4.8 m/s ²	5.2/5.5 m/s ²
Dry weight without bar and chain	4.5 kg	5.4 kg

MT 4510

Professional petrol engine Chainsaws

The professional chainsaws are powerful machines designed for felling, cutting and sectioning large trees. The variable advance digital coil with rpm limiter guarantees a smooth-running engine and improved cooling, even in difficult weather conditions. The handle and fuel tank are separate from the machine body, thus reducing the fuel/oil mixture temperature and minimising the transmission of vibration. The aluminium oil pump is automatic and adjustable so the flow rate can be adapted in accordance with the task to be performed, thus avoiding wastage.



Anti-vibration system composed of 6 vibration dampers - 2 spring dampers and 4 rubber stops: interposed between the handle and the crankcase, the dampers ensure optimal isolation from vibration for enhanced operator comfort.



Nylon filter: the large filtration surface increases working time between filter cleaning operations.



Decompression valve: facilitates engine starting without kick-back, reducing operator effort.



OnBoard clutch: quick fitting of bar and chain, cleaner clutch for lasting performance.





Power/Displacement	4.7 HP – 3.5 kW/63.2 cm ³	4.7 HP – 3.5 kW/63.4 cm ³	4.7 HP – 3.5 kW/63.4 cm ³
Bar length (nose)	46-51 cm /18"-20" (replaceable sprocket)	46-51 cm /18"-20" (replaceable sprocket) 51-61-71 cm /20"-24"-28" (stellite)	46-51 cm /18"-20" (replaceable sprocke
Chain (pitch x gauge)	3/8" x .058"	3/8" x .058"	3/8" x .058"
Oil pump	automatic/adjustable/zero flow rate at idle speed	automatic/adjustable/zero flow rate at idle speed	automatic/adjustable/zero flow rate at idle speed
Oil/fuel tank capacity	0.35 L/0.70 L	0.45 L/0.80 L	0.45 L/0.80 L
Sound pressure/power level	104.1/115 dB(A)	103.3/112 dB(A)	103.3/112 dB(A)
Lh/rh vibration level	5.9/6.8 m/s ²	5.3/5.3 m/s ²	5.3/5.3 m/s ²
Dry weight without bar and chain	5.8 kg	6.5 kg	6.5 kg



Petrol engine pruning Chainsaws

The power, manoeuvrability and accuracy required during pruning and tending of plants, olive groves and orchards are guaranteed by the quality of the **MTT 2500** pruning chainsaw, the flagship model in this category owing to its manoeuvrability, low weight and superior power. The combination of these three aspects in a single product make the **MTT 2500** the perfect tool for efficient, quick and safe pruning operations. Power, ergonomics and balance are the distinguishing features of the **MTT 3600** chainsaw. Compact and with an excellent power to weight ratio, it's the ideal chainsaw for pruning tasks at height on tall trees, for limbing and for felling. Its ability to handle the toughest jobs makes it the perfect tool in the hands of professional tree-climbers. The low-emission eco-friendly engine is protected by a double air filter in foam and nylon, and the high-speed high-power chain guarantees clean and accurate cuts without damaging the bark. Models **MTT 2500** and **MTT 3600** are designed by **Giugiaro**, a world leading brand in the industrial design field. **MTT 2500** available also with 1.1 mm chain and sprocket-nose bar (0.043" thickness).



Snap hook: fold-away steel snap hook for rapid attachment of the tool to the operator's harness.



OnBoard clutch: quick fitting of bar and chain, cleaner clutch for lasting performance.



AlwaysOn switch: rapid engine stopping and, thanks to the autoreset function, always ready to restart.



Translucent tanks: allow easy monitoring of oil and fuel levels, thus reducing unscheduled stops for top-ups (MTT 2500).



pro-	¥>	Awayson	
		MTT 2	2500

MTT 3600

Power/Displacement	1.3 HP - 1.0 kW/25.4 cm ³	2.0 HP - 1.5 kW/35.1 cm ³
Bar length (nose)	25 cm/10" (sprocket/carving)	30-35 cm/12"-14" (sprocket)
Chain (pitch x gauge)	1/4" x .050" (sprocket) 1/4" x .050" (carving) 1/4" x .043" (sprocket)	3/8" x .050" (sprocket)
Oil pump	aluminium, automatic/zero flow rate at idle speed	aluminium, adjustable/zero flow rate at idle speed
Oil/fuel tank capacity	0.19 L/0.22 L	0.23 L/0.28 L
Sound pressure/power level	97.7/107.9 dB(A)	103/115 dB(A)
Lh/rh vibration level	4.3/5.2 m/s ²	4.9/5.2 m/s ²
Dry weight without bar and chain	2.7 kg	3.8 kg



H series pruners

These pruners are designed to easily solve the problem of cutting and limbing at height, while at the same time guaranteeing a constantly comfortable and safe working position: these tools eliminate the need for access solutions such as ladders and platforms of various types once and for all. If you want the best value for money, the **PTH 2500** model is an excellent choice. Lightweight and easy to handle, it is well suited for jobs around the home and on smallholdings.



Piston with 2 elastic rings, forged and machined steel crankshaft and connecting rod, needle roller bearings, nickel plated cylinder: constant high efficiency guaranteed over time, even when undertaking heavy work schedules.

P P



Exceptional reliability thanks to the Ø 8mm rigid drive shaft running on 6 selflubricating plain bearings.



AlwaysOn switch: rapid engine stopping, and thanks to the autoreset function, always ready to restart.





Power/Displacement	1.2 HP – 0.9 kW/25.4 cm ³
Pruner adjustment	fixed implement
Bar length (nose)	25 cm/10" (sprocket)
Chain (pitch x gauge)	3/8" x .050"
Overall length of machine	2.2 m
Sound pressure/power level	-
Lh/rh vibration level	-
Dry weight of complete tool without bar and chain	



Telescopic pruners

Model **PTX 2710** is designed to solve your cutting and limbing problems at a height with ease, while at the same time guaranteeing a constantly comfortable and safe working position. Suitable for use in woodland, in rural surroundings and in urban open spaces, this tool eliminates the need for access solutions such as ladders and platforms of various types once and for all. Thanks to the telescopic pole that can be extended up to 3.12 metres, this chainsaw can reach branches up to 5 metres from the ground. The pruner can be adjusted to 5 intermediate angles from 0° to 90°, thanks to a device that allows excellent performance in any working position and allows a far clearer view of the cutting area. The aluminium engine shroud affords superior mechanical strength. The professional oil pump ensures constant lubrication of the bar and chain.



Piston with 2 rings, nickel-plated diecast cylinder, forged connecting rod and crankshaft: all features guaranteed to make the engine extremely rugged and durable.



Straightforward pruner fixing system: with 5 alternative cutting positions (from 0° to 90°) for maximum visibility of the operating area and greater precision.



AlwaysOn switch: rapid engine stopping and, thanks to the autoreset function, always ready to restart.



Aluminium clutch housing and cover: optimised and reduced weight of the machine while imparting high strength and lasting reliability.

-





PTX 2710

Power/Displacement	1.3 HP – 1.0 kW/27.0 cm ³
Adjustment of pruning head	from 0° to 90° (5 positions)
Bar length (nose)	25 cm/10" (microlite sprocket)
Chain (pitch x gauge)	3/8" x .043"
Overall length of machine	2.60 m/3.80 m
Sound pressure/power level	97.0/107.5 dB(A)
Lh/rh vibration level	4.2/5.9 m/s ²
Dry weight of complete tool without bar and chain	7.9 kg

efco'

Accessories for Chainsaws and Pruners - Description of chains

	.		Tooth		Gai			
	Chain type	Pitch	design	.043" 1.1 mm	.050" 1.3 mm	.058" 1.5 mm	.063" 1.6 mm	Bar length
C 30-36-30-35	Micro Chisel	3/8	7	N143C-K	1.0 1111	1.5 1111	1.0 1111	12" (30 cm)
000000000000000000000000000000000000000	Micro Chisel	1/4	7	E143MC-K				10" (25 cm)
00000000000000000000000000000000000000	Micro Chisel	1/4	7		E650MC-K			up to 16" (40 cm)
C 20 0 0 0 0 0 0 0 0 0 0 0 0 0 0 0 0 0 0	Semi Chisel	3/8 LOW PRO	7	N143C-K				
ের্ব্রান্ট উত্ত্ব্র্ব্র	Semi Chisel	3/8 LOW PRO	7		N150C-N			from 12" to 16" (from 30 to 40 cm)
10000 000000	Semi Chisel	3/8 LOW PRO	7		N150C-K			
000000000000000000000000000000000000000	Semi Chisel	.325	7		K250C-N			
00000000000000000000000000000000000000	Semi Chisel	.325	7		K250C-K			
000000000000000000000000000000000000000	Semi Chisel	.325	7			K258C-N		from 11" to 20" (from 28 to 50 cm)
000000000000000000000000000000000000000	Semi Chisel	.325	7			K258C-K		
4 60000000 A	Semi Chisel	.325	7				K263C-N	
000000000000000000000000000000000000000	Semi Chisel	.325	7		K250NK-K			from 13" to 18" (from 33 to 45 cm)
000000000000000000000000000000000000000	Chisel	.325	7		K250L-N	K258L-N	K263L-N	from 11" to 20" (from 28 to 50 cm)
	Semi Chisel	3/8	7		A350EP-N			
00000000000000000000000000000000000000	Semi Chisel	3/8	7			A358EP-N		up to 36" (up to 90 cm)
	Semi Chisel	3/8	7				A363EP-N	
60000000000000000000000000000000000000	Pro-Chisel	3/8	7			A358EP-K		
00000000000000000000000000000000000000	Pro-Chisel	3/8	7			A358LM-N		from 13" to 24" (from 33 to 60 cm)
0.0000000000	Pro-Chisel	3/8	7				A363LM-N	
(0000) (00000)	Semi Chisel	404	7				B463EP-N	

		K	50			С		К	072	EOM			
Z	ø						•		# \$ ()				
CHAIN		.325"		.050"	Semi-Chisel		Anti-kickback tooth		N° links reel length	Lo	oop boxes, reels		
<		Pitch		Gauge		Tooth type		i-kickback rotection					
IDENTIFY	Α	3/8"	50	.050" (1.3 mm)	C	Semi-Chisel	K	Ф		EOM			
IDE	В	.404	58	.058" (1.5 mm)	EP	Type "E" professional (Semi-Chisel)	N	Ø		EOIVI			
ном то	Е	E 1/4"		1/4" 63 .063" (1.6 mm) LM Magna Chisel (PRO-CHISEL)		63 .063" (1.6 mm)						EEF	
ЮН	к	.325"	43	.043" (1.1 mm)	MC	Micro Chisel				CEF			
	N	3/8"Lo Pro			NK	Narrow Kerf				REM			

efco"

Accessories for Chainsaws and Pruners - Description of chains

		e						
			Electric		Petrol c	hainsaws		Description
			chainsaws	< 35 cc	35 - 45 cc	45 - 60 cc	> 60 cc	
•	•		•	•	•			Recommended for small and medium displacement chainsaws. Clean cut, high performance. Installed on pruner chainsaws.
•			•	•	•			Compact, lightweight and strong. The bar-chain combination offers a weight reduction of around 15% compared to a traditional chain.
•	•		•	•	•			Maximum performance level. Ideal for intensive pruning work.
•			•	•	•			Developed for DIY applications. Guarantees low vibration and maximum safety thanks to the anti-kickback tooth.
	٠	٠			••	• •		Lightweight and high performance. This chain was developed for professionals who need an .325" pitch chainsaw.
	•	•			• •	•		Developed for lightweight chainsaws, guarantees optimal performance and low power absorption.
	•	•			• •	•		Developed for professional users requiring an .325" pitch chainsaw.
		٠			•	• •	•	Featuring high performance and strength, this chain is specifically designed for demanding professional applications.
		٠			•	• •	•	The 3/8 chisel chain has always been the benchmark for professional users.
		•				•	•	Designed to handle the heaviest duty applications. Unstoppable and super strong.

Pitch	EMAK	OREGON	CARLTON	WINDSOR	W. J.	\mathbb{Z}		5)		÷	
1/4	E650MC-K	25AP	E1MC-BL	50K	90°	30°	.025	85° - 90°	60°	5/32"- 4.0 mm	
3/8 LP	N143C-K	90SG	N4C-BL	43RG					60°		
3/8 LP	N150C-N	91VXL	N1C	50R	90°	90° 35°	.025	85° - 90°		5/32"- 4.0 mm	
3/8 LP	N150C-K	91VG	N1C-BL	50RG	1						
.325	K250C-N/K	20BPX	K1C-K1C-BL	50J - 50JG			.025				
.325	K258C-N/K	21BPX	K2C-K2C-BL	58J - 58JG	90°	30°		80° - 90°	60°	3/16"- 4.8 mm	
.325	K263C-N	22BPX	K3C	63J - 63JG	90					3/10 - 4.0 1111	
.325	K250NK	95VPX	K1NK-BL	50JSG							
.325	K250L-N	20LPX	K1L	50JL			.025	85° - 90°	60°	11/64"- 4.5 mm	
.325	K258L-N	21LPX	K2L	58JL	80°	30°					
.325	K263L-N	22LPX	K3L	63JL							
3/8	A350EP-N	72D - 72DP	A1EP	50A							
3/8	A358EP-N	73D - 73DP	A2EP	58A	90°	35°	.025	85° - 90°	60°	7/32"- 5.5 mm	
3/8	A363EP-N	75D - 75DP	A3EP	63A	90*	30	.025	85 90.	001	1/32 - 5.5 11111	
3/8	A358EP-K	73V	A2EP-GL								
3/8	A358LM-N	73LGX	A2LM	58APL	80°	30°	.025	80° - 90°	60°	7/32"- 5.5 mm	
3/8	A363LM-N	75LGX	A3LM	63APL	00	50	.025	00 - 90	00	1152 - 5.5 mm	



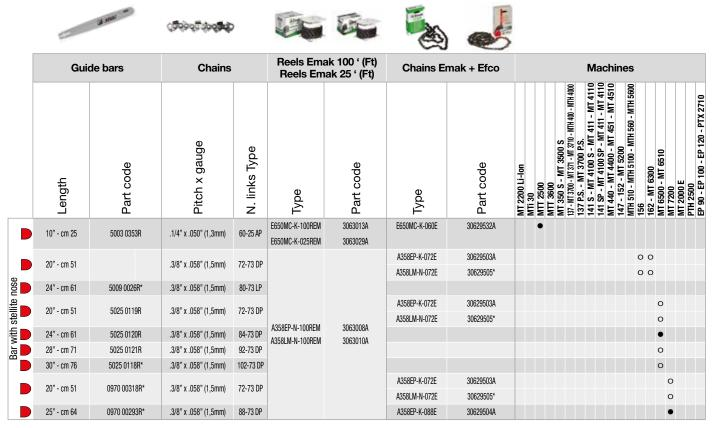
Accessories for Chainsaws and Pruners - Guide-bars and chains

	-	a non a	টেন্ডাব <u>্</u> রজব	N)	E.		-	S								
	Guid	de bars	Chains			nk 100 ' (Ft) ak 25 ' (Ft)	Chains Er	nak + Efco	Machines							
	Length	Part code	Pitch x gauge	N. links Type	Type	Part code	Type	Part code	MT 2200 Li-lon MTI 30 MTI 30 MTI 2600 MT 3605 MT 3605 MT 3605 MT 3605 MT 3605 MT 3605 MT 3700-MT 3700 P.S. 137 P.S. MT 4100 S- MT 411- 141 S- MT 4100 S- MT 411- MT 4400 - MT 410 S- MT 411- MT 4400 - MT 410 S- MT 4150 MT 4400 - MT 4510 MT 4200 MT 6500 - MT 6510 MT 7200 MT 7200 MT 7200 MT 7200 MT 7200 MT 7200 FP1 2500 MT 7500 MT							
PS 📄	16" - cm 41	5018 0030R	.3/8" x .050" (1,3mm)	56-91 PS			Power Sharp	3063006*	• • •							
D	10" - cm 25	6309 0031R	.3/8" x .043" (1,1mm)	39-90 SG	N143C-K-100REM N143C-K-025REM	3063037A 3063023A	N143C-K-039E	30629529A	•							
	12" - cm 30	54050044	.3/8" x .043" (1,1mm)	45-90 PX	N143C-K-100REM N143C-K-025REM	3063037A 3063023A	N143C-K-045E	30629541	•							
	10" - cm 25	3061025R	.1/4" x .043" (1,1mm)	60-A4SMB			EMAK	3062055R								
	10" - cm 25 10" - cm 25	3061026R 5029 0132R	.1/4" x .043" (1,1mm) .1/4" x .050" (1,3mm)	60-A4SMB 58-91 VG	E650MC-K-100REM E650MC-K-025REM	3063013A 3063029A	E650MC-K-058E	30629540A	•							
	12" - cm 30	5003 0233R	.3/8" x .050" (1,3mm)	45-91 VG		0000207	N150C-K-045E N150C-N-045E	30629522A 30629518A	• • o o							
	14" - cm 35	0935 00357R	.3/8" x .050" (1,3mm)	50-91 VG			N150C-K-050E N150C-N-050E	30629524A 30629519A								
	14" - cm 35	50030212R	.3/8" x .050" (1,3mm)	52-91 VG	N150C-K-100REM	3063022A	N150C-K-052E N150C-N-052E	30629525A 30629520A	• • 0 0 0 0 0 0 0							
	14" - cm 35	5003 0212R	.3/8" x .050" (1,3mm)	53-91 VG	N150C-N-100REM	3063021A	N150C-K-053E	30629526A	••							
					N150C-N-025REM	N150C-N-025REM	3063035A	N150C-N-055E	30629534A							
														N150C-K-056E	30629527A	
									N150C-N-056E	30629535A						
	16" - cm 41	5005 2019R	.3/8" x .050" (1,3mm)	57-91 VG					N150C-K-057E	30629528A	••••					
	16" - cm 41	093500536R	.3/8" x .050" (1,3mm)	57-91 VG			N150C-K-057E	30629528A								
	16" - cm 41 16" - cm 41	5006 2014R 093800067	.325" x .050" (1,3mm) .325" x .050" (1,3mm)	66-95 VP 66-95 VP		3063015A	K250C-K-066E K250C-K-066E	30629508A 30629508A								
						3063013A	K250C-K-000L	30629506A 30629514A	0							
	18" - cm 46	5023 0059R	.325" x .050" (1,3mm)	72-95 VP			3063030A	K250C-K-072E	30629514A	•						
with sprocket nose	18" - cm 46	50310214R	.325" x .050" (1,3mm)	72-95 VP			K250C-K-072E	30629514A	•							
Barv	16" - cm 41	0946 00332R	.325" x .058" (1,5mm)	66-21 BP			EMAK	001000710R	•							
	18" - cm 46	0946 00333R	.325" x .058" (1,5mm)	72-21 BP			K258C-K-072E	30629512A	•							
	20" - cm 51	50012040R	.325" x .058" (1,5mm)	78-21 BP	K258C-N-100REM	3063017A	K258C-K-078E	30629513A	• • •							
	20" - cm 51	50310215R	.325" x .058" (1,5mm)	78-21 BP	K258L-N-100REM K258C-K-100REM	3063019A	K258C-K-078E	30629513A	•							
	16" - cm 41	5001 2038R	.325" x .058" (1,5mm)	66-21 BP	K258C-N-025REM	3063018A 3063032A	K258C-K-064E EMAK	30629538A 001000710R	0 0 • 0							
	18" - cm 46	5001 2039R	.325" x .058" (1,5mm)	72-21 BP	NEODO IN OLONEM	COCOLI	K258C-K-072E	30629512A	• •							
	20" - cm 51	5001 2040R	.325" x .058" (1,5mm)	78-21 BP			K258C-K-078E	30629513A	• 0							
	18" - cm 46	50092021R*	.3/8" x .058" (1,5mm)	68-73 DP			A358EP-K-068E	30629502A	0							
Ď	18" - cm 46	5002 2023R	.3/8" x .058" (1,5mm)	68-73 DP			A358EP-K-068E	30629502A	0 ●							
	20" - cm 51	5002 2024R	.3/8" x .058" (1,5mm)	72-73 DP			A358EP-K-072E A358LM-N-072E	30629503A 30629505*	• • • •							
	22" - cm 56	5002 2025*	.3/8" x .058" (1,5mm)	77-73 DP			EMAK	001000754R *	0 0							
	18" - cm 46	5025 0114R	.3/8" x .058" (1,5mm)	68-73 DP	A358EP-N-100REM A358LM-N-100REM		A358EP-K-068E	30629502A	•							
	20" - cm 51	5025 0115R	.3/8" x .058" (1,5mm)	72-73 DP		3063008A 3063010A	A358EP-K-072 A358LM-N-072E	30629503A 30629505*	• 0							
	24" - cm 61	5025 0116R	.3/8" x .058" (1,5mm)	84-73 DP					•							
	18" - cm 46	50310233R	.3/8" x .058" (1,5mm)	68-73 DP			A358EP-K-068E	30629502A	•							
	20" - cm 51	50310234R 0970 00301R	.3/8" x .058" (1,5mm)	72-73 DP			A358EP-K-072E A358EP-K-072E	30629503A 30629503A	•							
	20" - cm 51		.3/8" x .058" (1,5mm)	72-73 DP			A358LM-N-072E	30629505*	0							
	25" - cm 64	5002 2042R*	.3/8" x .058" (1,5mm)	88-73 DP			A358EP-K-088E	30629504A								

Standard cutting systems.
 ° Compatible cutting systems.
 PS Power Sharp
 * While stocks last

[efco[®]]

Accessories for Chainsaws and Pruners - Guide-bars and chains



• Standard cutting systems. • Compatible cutting systems.

* While stocks last

	.325" x .063" (1,6mm)	67-22PBX	K263C-N-100REM	3063020A	K263C-N-067E	30629533A	
	.323 X.003 (1,01111)	74-22PBX	KZ030-IN-TUUNEINI	30030ZUA	K263C-N-074E	30629517A	
	.325" x .063" (1,6mm)		K263L-N-025REM	3063034*			
Cupalomenton choine	2/0" x 062" (1 6mm)	66-75LGX	A363LM-N-100REM	3063012	A363LM-N-066E	30629511*	
Supplementary chains	.3/8" x .063" (1,6mm)	72-75LGX	A363LM-N-025REM	3063027*	A363LM-N-072E	30629507*	
	2/0" v 062" (1 6mm)	66-75D-DP	A363EP-N-100REM	3063011A	A363EP-N-066E	200200501*	
	.3/8" x .063" (1,6mm)	72-75D-DP	A303EP-IN-TUUREINI	3003011A	A303EP-IN-000E	30629501*	
	.3/8" x .050" (1,3mm)	72D-DP	A350EP-N-100REM	3063007A			

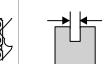
	Pitch	Reels Emak 100 ' (Ft) Reels Emak 25 ' (Ft)
	3/8"	1640 links / 412 links
Number of chain links in chain roll sizes	.325"	1848 links / 464 links
	.404"	1484 links / 372 links
	.1/4"	2392 links / 600 links



Accessories for Chainsaws and Pruners

Guide bars description and key

<u>, 101-, 1</u>



		Bar	Bar	Ness	Bar	Pitch	Gauge					
		Dar	type	Nose	length	Pitch	.043"	.050"	.058"	.063" 1.6 mm		
	D	Microlite [®] Thanks to their reduced thickness and low engine power absorption, Micro-Lite bars are ideal for all types of DIY applications. These guide-bars ensure the maximum lightweight, low	Laminated	Sprocket	10"-12"- 16"-18" / 25-30- 41-46 cm	.3/8"	•					
D'anna (1)		vibration, and reduced kickback.				.325"		•				
etcoj =		Laminated with Sprocket nose Designed for DIY and semi-professional use, are ideal for lightweight, versatile, and highly reliable chain saws. Equipped with a special barrier dam that prevents the loss of oil, these	Laminated	Sprocket	12"-14"-16"- 18"-20" / 30-35-41-	.3/8"		•				
		guide-bars ensure perfect lubrication, top performance, and longer working life of both bar and chain.			46-51 cm	.325"			•			
angled oilway hole		Solid with Replaceable Sprocket Nose (Power Match®) Nose Designed for professional applications, are equipped with an efficient oiling system (Lubrijet®) thanks to an angled	Solid	Replaceable Sprocket	15"-16"-18"- 20"-22"-24"- 25"-28" /	.3/8"			•			
elcel .325"				hole on the bar that is kept clear by the transit of the chain drive links. The replaceable nose is available for .325" and .3/8" pitch chains.		Nose	38-41-46-51- 56-61-64-71 cm	.325"			•	
angled oilway hole		Solid with Stellite Nose For professional use, guarantee excellent performance and lifetime even in the most adverse conditions and when subjected to prolonged stress. The stellite bar nose offers the	Solid	Stellite	10"-18"-20"- 24"-25"-28"- 30" /	.1/4"		•				
0		maximum wear resistance. The chains are equipped with an efficient oiling system (Lubrijet [®]) that features an angled hole on the bar that is kept clear by the transit of the chain drive links.			25-46-51-61- 64-71-76 cm	.3/8"			•			
		Solid with Stellite Nose For professional use, guarantee excellent performance and a long working lifetime even in the most adverse conditions and when subjected to prolonged stress. The stellite bar nose offers the maximum wear resistance.	Solid	Stellite	30"-36" / 76-91 cm	.404"				•		
		Power Sharp Practical system consisting of a sharpening stone, guide bar and a special chain that can be sharpened in just 5 seconds without the use of tools. Simply attach the sharpening stone device onto the guide bar and operate the chain saw at maximum speed, pressing the foot of the device hard against a solid object for several seconds. At this point the chain is sharpened and the operator can resume work immediately.	Laminated	Sprocket	16" / 41 cm	.3/8"		•				





Accessories for Chainsaws and Pruners - Sundry



Part number	Machines
	MT 2200 LI-Ion MTI 30 EF 1800 E MT 1800 E E F2000 E MT 300 S MT 360 - WT 300 S MT 360 - WT 3710 MT 360 - WT 3710 MT 400 - MT 410 - MT 4110 141 S - MT 4100 S MT 411 - MT 4110 141 S - MT 400 - MT 451 - MT 4510 MT 400 - MT 400 - MT 451 - MT 4510 MT 400 - MT 400 - MT 451 - MT 4510 MT 400 - MT 400 - MT 451 - MT 4510 MT 400 - MT 400 - MT 451 - MT 4510 MT 400 - MT 4510 - MT 4510 MT 4500 - MT 2500 125 - MT 2500 - MT 2500 125 - MT 2500 - MT 2500 PT 2500 - PT 2500 - PT 2500 PT 2500 - PT 2500 - PT 2700 - PT 270

Round bars

Special files for sharpening chain cutting edges. Available with various diameters in accordance with the chain to be sharpened. All bars are 8"/200 mm in length. Packing: carton. Quantity per carton: 6. Minimum order: 1 carton.

Ø 5/32" - 4.0 mm suitable for chain type 91VG, 91S, 90VG, 25AP, 91PL	001000605	0	0	0	0	0	0	0		(D											(o c)		
Ø 11/64" - 4.5 mm suitable for chain type 90SG	001000606																							С	> c	0
Ø 3/16" - 4.8 mm suitable for chain type 20BP, 95VP, 21BP, 21LP	001000607								0	С	0	(0	o c												
Ø 7/32" - 5.6 mm suitable for chain type 59AC, 73DX, 73LP, 73DP	001000608											(0	o c	0	0	0	0	0	0	0	0				
Ø 13/64" - 5.2 mm suitable for chain type 59AC, 73DX, 73LP, 73DP as above, for significantly worn chains	001000592												(o c	0	0	0	0	0	0	0	0				

Bar cover

The bar cover is indispensable for operator safety and to prevent chain damage during transport.

Length 25 cm	W000139																						0	0 0
Length 25-30 cm	1144033	0	S																		0	0	0	0 0
Length 35 cm	1144038R		0		0	0	0					0										0		
Length 40 cm	1144043R			0	0	0	0	0	0	0	0	0	0	0	С									
Length 45 cm	1144048R								0		0	0	0	0	С	0	0			0				
Length 50 cm	1144053												0	0		0	0	0	0	0				

Flat files

Files required for sharpening of the depth limiter and to keep it at the correct distance from the cutting edge. Packing: carton. Quantity per carton: 12. Minimum order: 1 carton.

	Length 6" - 150 mm	001000258	0	0	0	0	0	0	0	0	o c	0	0	0	0	0		0	S (o c	o c	c		> c	> c) O	

Harness

Single harness designed for pruners.



000



Precision, safety and freedom of movement: all the ingredients of the perfect cut.

Technology and comfort

With their high performance engine and top-quality blades, **Efco** hedgetrimmers are a guarantee of excellence. Lightweight, powerful and easy to use, these tools are perfect for tackling all types of hedges with clean and accurate cutting action, essential for the aesthetic results of the job and to protect the health of the plants. Ease of use of **Efco** hedgetrimmers is assured also by the Primer and EasyOn devices, designed to facilitate engine starting, even in cold weather conditions.





High quality blades with top cutting edge ensure a clean and precise cut that will not damage vegetation. Equipped with adjustment system for adaptability to any type of foliage.



Professional grade aluminium gear case, drive linkage with pinion carried in bearings and rods with rollers, combining to guarantee long life, low noise and minimal vibration.



EasyOn system to guarantee reduced effort and speed of starting.



Large paper air filter for higher filtration capacity and more effective engine protection, even in dusty conditions.



Anti-vibration system utilizing 4 springs guaranteeing total isolation from the operator's hands.



Rear swivel handle rotatable through 180°: ensures easy trimming even when working at an angle (double-sided blade models only).



Hedgetrimmers

Guide to selection

		HOME	COUNTRYSIDE	WOODLAND	URBAN							
CUTTING HEDGES	Electric	TG 605 E TG 750 E										
WITH SMALL STEMS	Battery-powered	TGi 45										
CUTTING LARGE HEDGES WITH	Professional		TG 24 TG 24 TGS 2	70 P								
DENSE VEGETATION	Shaft	DS 2410 H DS 2410 HL										

efco'

Electric Hedgetrimmers

Lightweight, compact and agile: the practical electric hedgetrimmers are equipped with a motor that offers performance comparable to the petrol engine models. Electric hedgetrimmers, designed to handle smaller occasional jobs with ease, are the ideal tools for amateur gardeners. Suitable for trimming and pruning medium size hedges or bushes and relatively sparse vegetation, these tools are fitted with a quiet running motor that makes them suitable for use around residential areas.



Double safety switch on the handle for maximum operator safety.



180° swivel handle: allows the tool to be used also when holding it at an angle.



Transparent hand guard for maximum visibility of the work area.



tera 🖓 TG 605 E TG 750 E 0.60 kW 0.70 kW Power 230 V 230 V Voltage Frequency 50 Hz 50 Hz Type/Blade double double Length/Blade 570 mm 700 mm Pitch/Blade 35 mm 30 mm Maximum cutting thickness 15 mm 20 mm Sound pressure/power level 78/95.4 dB(A) 86/94.9 dB(A) Lh/rh vibration level 2.3/2.9 m/s² < 2.5 m/s² Weight 3.6 kg 4.3 kg



Battery-powered Hedgetrimmers

The freedom of movement allowed by the absence of a power cable makes battery-powered hedgetrimmers ideal for duties around the garden. Equipped with high quality laser-treated blades to ensure high cutting precision without damaging vegetation, battery-powered hedgetrimmers are the perfect solution thanks to their ergonomic design and total absence of exhaust emissions. The rugged gearbox ensures reliability and long life, while the batteries provide up to 2 hours of continuous operation so that jobs can be completed on a single charge.







High quality laser-sharpened 45 cm blades.

Very long working times.

Dual action.





	TGi 45
Motor type	Brushed
Voltage	40 V
Operating batteries	Bi 2,5 EF / Bi 5,0 EF
Blade type	dual action
Blade length	45 cm
Blade tooth spacing	20 mm
Sound pressure/power level	81.4/90 dB(A)
Lh/rh vibration level	< 2.5 m/s ²
Running time, light use (*)	60' (2.5 Ah) / 120' (5.0 Ah)
Running time, intensive use (*)	45' (2.5 Ah) / 90' (5.0 Ah)
Weight without battery	3.0 kg
Charging time with CRG	110' (2.5 Ah) / 220' (5.0 Ah)
Charging time with FAST CRG	50' (2.5 Ah) / 70' (5.0 Ah)
Charging time with FAST CRG	50' (2.5 Ah) / 70' (5.0 Ah)

(*) Indicative data which may vary depending on working conditions and the type of vegetation cut

efco"

Professional petrol engine Hedgetrimmers

The professional hedgetrimmers have all the features needed to prune very large and thickly vegetated hedges without problems. Powerful and rugged and yet still light enough to be easily manageable, these models have steel blades and an aluminium gearbox: top quality components that ensure consistently high efficiency through time.



Piston with 2 rings, forged and machined steel crankshaft and connecting rod, needle roller bearings, nickel-plated cylinder: constant efficiency through time, even when undertaking heavy work schedules.



High quality steel blades with top cutting edge: designed to ensure a clean and precise cut that will not damage vegetation. Equipped with adjustment system for adaptability to suit any type of foliage.



Model TGS with AlwaysOn switch: rapid engine stopping and, thanks to the autoreset function, always ready to restart.



Single blade deflector for TGS 2470 P. Useful for collecting foliage to ensure it doesn't remain lodged in the hedge, hindering the progress of the operator.

58040150





TG 2460 P

TG 2470 P



TGS 2470 P

		1	
Power	1.0 HP - 0.75 kW	1.0 HP - 0.75 kW	1.0 HP - 0.75 kW
Displacement	21.7 cm ³	21.7 cm ³	21.7 cm ³
Type/Blade	double	double	single
Length/Blade	600 mm	750 mm	750 mm
Pitch/Blade	35 mm	35 mm	35 mm
Sound pressure/power level	98.8/108 dB(A)	98.8/108 dB(A)	98.8/108 dB(A)
Lh/rh vibration level	3.8/4.5 m/s ²	3.8/4.5 m/s ²	6.6/8.6 m/s ²
Weight	5.2 kg	5.4 kg	5.2 kg



Petrol engine shaft Hedgetrimmers

Uneven or steeply sloping terrain and hard-to reach vegetation are no longer a problem for pruning work thanks to the shaft hedgetrimmers. The ergonomic and comfortable handles are equipped with safety switches designed to stop the tool if the operator releases it. High cutting quality is achieved thanks to the double-edge blade, adjustable through 180° with 12 intermediate positions.




Piston with 2 rings, nickel-plated diecast cylinder, forged connecting rod and crankshaft: all features guaranteed to make the engine extremely rugged and durable.



EasyOn starting system: reduces kickback when starting.



AlwaysOn switch: rapid engine stopping and, thanks to the autoreset function, always ready to restart.



High quality steel blades, rotatable through 12 different positions from 0° to 180° : the blades provide clean and accurate cutting action to safeguard the health of the hedge.



Power	1.2 HP - 0.9 kW	1.2 HP - 0.9 kW
Displacement	21.7 cm ³	21.7 cm ³
Type/Blade	double blade, rotatable through 12 positions from 0° to 180°	double blade, rotatable through 12 positions from 0° to 180°
Length/Blade	500 mm	500 mm
Machine overall length	1.8 m	2.4 m
Pitch/Blade	35 mm	35 mm
Sound pressure/power level	93.4/104.7 dB(A)	93.4/104.7 dB(A)
Lh/rh vibration level	8.0/6.5 m/s ²	8.0/6.5 m/s ²
Weight	6.8 kg	7.1 kg



Lawns, ditches, undergrowth: a perfect cut knows no obstacles.

Technology and comfort

Efco has designed a brushcutter for all types of cutting and finishing work. **Efco** models are equipped with engines that deliver a high torque even at low speed. The many features of these models, including the self-lubricating bushes and ergonomic handles, ensure the maximum user comfort when working with these tools. Other aspects, such as the generous size of the clutch, the steel composition of the crankshaft or the two piston rings, make our brushcutters safe and reliable workmates that are guaranteed to endure through time. The safety devices provided make **Efco** tools suitable for both professional and home use.





Forged steel crankshaft and piston with two rings: guarantees longer working life.



Ergonomic loop and handles: clad in soft rubber to provide an anatomic and comfortable grip of the tool in all operating conditions.



AlwaysOn on/off system: returns automatically to the start position after each stop, avoiding flooding of the engine.



Filter support with anti-backflow element (Emak patent): prevents the filter from becoming fouled by fuel and guarantees longer operation between filter maintenance procedures.



User-friendly starting EasyOn system that ensures smooth engine pick-up with no kickback and a limited number of pulls



Large size paper air filter for higher filtration capacity, guaranteeing excellent protection of the engine also in very dusty conditions



Brushcutters

Guide to selection

		HOME	COUNTRYSIDE	WOODLAND	URBAN
	Electric	8061 8091			
	Battery-powered	DSi 30			
FINISHING OFF THE LAWN	H series lightweight	DSH 250 /	DSH 2500		DSH 250 DSH 2500
ON SMALL AND FLAT GROUND	H series lightweight multifunction	DSH 250 D /	DSH 2500 D		DSH 250 D DSH 2500 D
	STARK series lightweight	STARK 25 /	STARK 2500		
	DS series lightweight	DS	2410		DS 2410
	DS series lightweight multifunction	DS 2	410 D		DS 2410 D
	H series medium power	DSH 400 /	' DSH 4000		DSH 400 DSH 4000
INISHING OFF THE LAWN	STARK series medium power	STARK 3810	/ STARK 4410		
ON LARGE TRACTS OF	DS series medium power	DS	2700 3000 3500		DS 2700 DS 3000 DS 3500
	DS series medium power multifunction		DS 30	000 D	
FINISHING OFF THE LAWN ON WIDE AND DISCORDANT TERRAIN	Professional			DS 4000 8460 / 8530 / 8550 I DS 5300 / DS 5500	30SS
CUTTING RUSHES, CLEANING THE JNDERGROWTH	Backpack	STARK 4410 8535 DSF 5500			



Electric Trimmers

Electric trimmers are the perfect tool for clearing small plots of land, combining high performance with easy use. Ranging in power from 600 to 850 W, these tools are particularly indicated for occasional jobs at home, such as tidying the lawn and finishing the edges.



Home

8091

Power	600 W	850 W
Voltage/Frequency	120-230 V/50-60 Hz	120-230 V/50-60 Hz
Tube diameter	22 mm	22 mm
Grip	single	single
Cutting components	105 mm dia. Tap&Go head with 1.65 mm dia. line	109 mm dia. Tap&Go head with 1.60 mm dia. line
Harness	optional	single
Sound pressure/power level	86/95 dB(A)	87/95 dB(A)
Lh/rh vibration level	5.4/3.1 m/s ²	6.4/6.0 m/s ²
Dry weight without cutting tools	3.7 kg	4.0 kg

8061



Battery-powered Brushcutters

The **DSi 30** is an irreplaceable tool for working around the garden. Combines the low weight and ease of use typical of battery powered tools with the practicality of a Load&Go line head, easily refillable without the use of tools. Performance is fully comparable with that of a medium power petrol engine brushcutter, with 30 cm cutting diameter and 2 mm diameter "Pro-Silent" line.





Rugged and well-balanced handle.

30 cm cutting diameter.

Load&Go head.



Home

	DSI 30
Motor type	Brushed
Voltage	40 V
Operating batteries	Bi 2,5 EF / Bi 5,0 EF
Cutting diameter	30 cm
Cutting equipment	103 mm dia. Load&Go line head with 2 mm dia. nylon line
Handle	single, adjustable
Sound pressure/power level	76/87 dB(A)
Lh/rh vibration level	< 2.5 m/s ²
Running time, light use (*)	30' (2.5 Ah) / 60' (5.0 Ah)
Running time, intensive use (*)	20' (2.5 Ah) / 40' (5.0 Ah)
Weight without battery	2.9 kg
Charging time with CRG	110' (2.5 Ah) / 220' (5.0 Ah)
Charging time with FAST CRG	50' (2.5 Ah) / 70' (5.0 Ah)

(*) Indicative data which may vary depending on working conditions and the type of vegetation cut

efco"

H series petrol engine Brushcutters Lightweight

"H" series brushcutters are at the entry level of the **Efco** range. These brushcutters are designed to guarantee the ideal combination of performance and economy, for jobs in home gardens and on smallholdings. Specifically, these compact and lightweight models are perfect for tidying and edging lawns.



Piston with 2 rings, forged and machined steel crankshaft and connecting rod, needle roller bearings, nickel plated cylinder: constant high efficiency guaranteed over time, even when undertaking heavy work schedules.



Exceptional reliability thanks to the \emptyset 8 mm rigid drive shaft running in 6 self-lubricating plain bearings.



AlwaysOn switch: rapid engine stopping, and thanks to the autoreset function, always ready to restart.



Ø 110 mm Tap&Go EVO line head, Ø 2.4 mm line, Tap&Go operation.



	D311230 1
DSH 2500 S	DSH 2500 T

Power/Displacement	1.2 HP - 0.9 kW/25.4 cm ³	1.2 HP - 0.9 kW/25.4 cm ³
Tube diameter	26 mm	26 mm
Grip	single	handlebar
Cutting components	110 mm dia. Tap&Go EVO line head with 2.40 mm line	110 mm dia. Tap&Go EVO line head with 2.40 mm line 255 mm dia. disc with 3 blades
Harness	single	single
Fuel tank capacity	0.64 L	0.64 L
Sound pressure/power level	98/114 dB(A)	98/114 dB(A)
Lh/rh vibration level	5.3/5.5 m/s ²	3.5/4.7 m/s ²
Dry weight without cutting tools	5.8 kg	6.4 kg



H series petrol engine Brushcutters

Medium power

At the entry level of the Efco range, "H" series brushcutters are designed to provide the perfect compromise of performance and economy for jobs in home gardens and on smallholdings. These models deliver constant torgue and power even at low speeds, making them suitable for the most demanding jobs.



Piston with 2 rings, forged and machined steel crankshaft and connecting rod, needle roller bearings, nickel plated cylinder: constant high efficiency guaranteed over time, even when undertaking heavy work schedules.

Power/Displacement

Cutting components

Fuel tank capacity

Lh/rh vibration level

Sound pressure/power level

Tube diameter

Grip

Harness



Exceptional reliability thanks to the Ø 8 mm rigid drive shaft running in 6 selflubricating plain bearings.



AlwaysOn switch: rapid engine stopping, and thanks to the autoreset function, always ready to restart.



Ø 130 mm Tap&Go EVO line head, Ø 2.4 mm, Tap&Go operation.



efco'

H series petrol engine Brushcutters Multifunction

As the name suggests, "**H**" series multifunction brushcutters have multiple uses. Designed to meet the needs of those who occasionally need extra equipment, it combines several high-performance tools in a single machine. As well as pruning bushes, it is very useful for cutting the lawn and trimming hedges. Thanks to the separately purchasable applications and the no-tools quick coupling system, changing activities in the same work session can be done simply and rapidly.



Piston with 2 elastic rings, forged and machined steel crankshaft and connecting rod, needle roller bearings, nickel plated cylinder: constant high efficiency guaranteed over time, even when undertaking heavy work schedules.



Exceptional reliability thanks to the Ø 8mm rigid drive shaft running on 6 selflubricating plain bearings.



AlwaysOn switch: rapid engine stopping, and thanks to the autoreset function, always ready to restart.



AlwaysOn

DSH 250 D
DSH 2500 D
1.2 HP – 0.9 kW/25.4 cm ³
26 mm
single
0.64 L
4.9 kg

Available from spring 2021

Power/Displacement Shaft arm diameter

Handle Tank capacity Weight of engine unit

efco"

H series petrol engine Brushcutters Multifunction

	Pruner	
Machine overall length	2.0 m	
Bar length	25 cm/10"	
Chain (pitch x gauge)	3/8"x .050"	
Oil tank capacity	0.13 L	
Shaft arm diameter	26 mm	
Sound pressure/power level	-	
Lh/rh vibration level	-	
Weight of application	1.7 kg	



	Hedgetrimmer
Machine overall length	2.2 m
Blade length	400 mm
Blades	adjustable through 12 positions from 0° to 180°
Blade pitch	30 mm
Shaft arm diameter	26 mm
Sound pressure/power level	-
Lh/rh vibration level	-
Weight of application	2.2 kg

	1.1.4
1	
R	Y COL
E.	

Brushcutter	Plus
110 mm dia. Tap&Go EVO head with 2.40 mm dia. line	
26 mm	
-	
-	
1.5 kg	
	110 mm dia. Tap&Go EVO head with 2.40 mm dia. line 26 mm - -



	Shaft extension	Flue
Weight	0.9 kg	
Shaft arm diameter	26 mm	
Length	1000 mm	

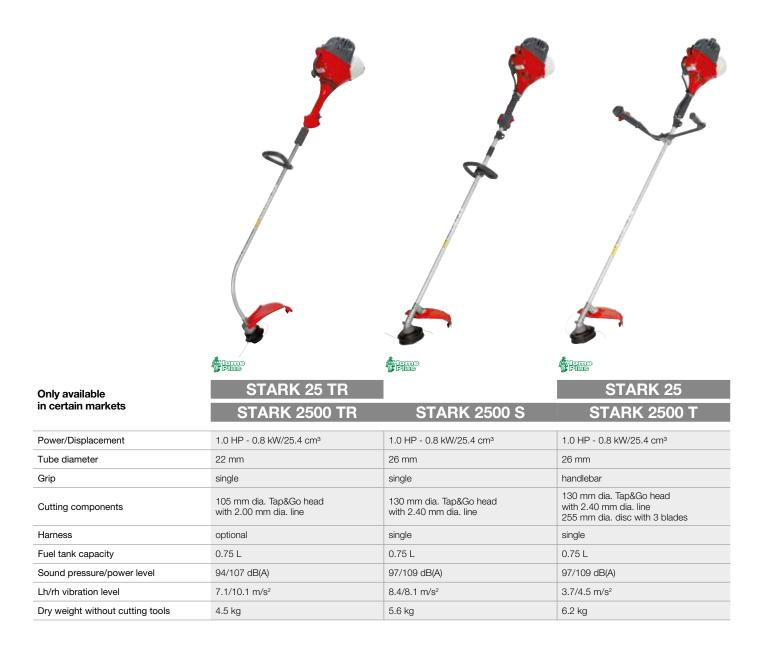


[efco']

STARK series petrol engine Brushcutters

Lightweight

STARK lightweight brushcutters are recommended for tidying and edging lawns in the garden for home users and in larger open spaces. The robust technological solutions adopted guarantee consistently high quality over time. These brushcutters are available with either a rigid drive shaft or with a curved shaft arm to adapt easily to suit all styles of use.





STARK series petrol engine Brushcutters

Medium power

Medium power brushcutters are reliable and can handle the tasks of higher power machines on an occasional basis. The **STARK** models are designed to guarantee high efficiency even when used continuously and in difficult environments. The robust technological solutions adopted guarantee consistently high quality over time.



Piston with 2 rings, forged and machined steel crankshaft and connecting rod, needle roller bearings: guaranteed constant efficiency through time, even when undertaking heavy work schedules.



Large size paper air cleaner for enhanced filtration capacity; equipped also with fuel anti-backflow system.



Exceptional reliability thanks to the Ø 8mm rigid drive shaft running in 6 selflubricating plain bearings.



AlwaysOn switch: rapid engine stopping and, thanks to the autoreset function, always ready to restart.



	AlwaysOn	AlwaysOn	AlwaysOn	AlwaysOn
Only available in certain markets	STARK 3810 S	STARK 3810 T	STARK 4410 S	STARK 4410 T
Power/Displacement	1.8 HP – 1.3 kW/36.2 cm ³	1.8 HP – 1.3 kW/36.2 cm ³	2.1 HP – 1.6 kW/40.2 cm ³	2.1 HP - 1.6 kW/40.2 cm ³
Tube diameter	28 mm	28 mm	28 mm	28 mm
Grip	single	handlebar	single	handlebar
Cutting components	130 mm dia. Load&Go head with 3.00 mm dia. line	130 mm dia. Load&Go head with 3.00 mm dia. line 255 mm dia. disc with 3 blades	130 mm dia. Load&Go head with 3.00 mm dia. line	130 mm dia. Load&Go head with 3.00 mm dia. line 255 mm dia. disc with 3 blades
Harness	single	double	single	double
Fuel tank capacity	0.75 L	0.75 L	0.75 L	0.75 L
Sound pressure/power level	99/112 dB(A)	99/112 dB(A)	98/107 dB(A)	98/107 dB(A)
Lh/rh vibration level	5.7/6.2 m/s ²	3.7/5.4 m/s ²	6.0/5.5 m/s ²	5.1/5.8 m/s ²
Dry weight without cutting tools	7.2 kg	7.9 kg	7.3 kg	8.0 kg

efco"

DS series petrol engine Brushcutters Lightweight

The lightweight brushcutters are recommended for tending the lawn and finishing the edges, both in home gardens and in larger open spaces. The engine of **DS 2410** models has been upgraded in terms of performance: constant torque and power output also at low speeds for improved working capacity.



Piston with 2 rings, nickel-plated diecast cylinder, forged connecting rod and crankshaft: all features guaranteed to make the engine extremely rugged and durable.



WALBRO digital coil with electronic control and revs limiter: for easier starting, enhanced performance thanks to uniform combustion, and reduced fuel consumption.



The illustrated step-by-step start-up instructions ensure quick and safe starting, even for less expert users (**DS 2410** models).



Ø 130 mm Load&Go head: assures quick and straightforward line replacement - just 20 seconds to rewind the line and resume work.



DS 2410 S, DS 2410 T available also with Speed&Go line head. See page 66 for more information.



Only available in certain markets

Power/Displacement	1.2 HP - 0.9 kW/21.7 cm ³	1.2 HP - 0.9 kW/21.7 cm ³
Tube diameter	24 mm	24 mm
Grip	single	handlebar
Cutting components	130 mm dia. Load&Go head with 2.40 mm dia. line 255 mm dia. disc with 3 blades	130 mm dia. Load&Go head with 2.40 mm dia. line 255 mm dia. disc with 3 blades
Harness	single	single with cushion
Fuel tank capacity	0.40 L	0.40 L
Sound pressure/power level	91.5/106 dB(A)	91.5/106 dB(A)
Lh/rh vibration level	4.8/4.6 m/s ²	1.5/2.5 m/s ²
Dry weight without cutting tools	4.5 kg	5.2 kg



DS series petrol engine Brushcutters

Medium power

DS 2700, **DS 3000** and **DS 3500** models are recommended for use by experts engaged in intensive and continuous work, such as gardeners carrying out finishing operations or small grass cutting jobs. High efficiency even under strain, but never impairing the high level of operator comfort and easy handling.



Piston with 2 rings, nickel-plated diecast cylinder, forged connecting rod and crankshaft: all features guaranteed to make the engine extremely rugged and durable.



WALBRO digital coil with electronic control and revs limiter: for easier starting, enhanced performance thanks to uniform combustion, and reduced fuel consumption.



Aluminium clutch housing and cover: optimised and reduced weight of the machine while imparting high strength and lasting reliability.



Ø 130 mm Load&Go head: assures quick and straightforward line replacement – just 20 seconds to rewind the line and resume work.



efco"

DS series petrol engine Brushcutters

Multifunction

As the name suggests, multifunction brushcutters have multiple uses. Designed to satisfy the demands of both private and professional users, they combine the performance of different machines in a single tool. As well as pruning bushes, they are very useful for cutting the lawn, trimming hedges and blowing away leaves or debris. Thanks to the separately purchasable applications and the no-tools quick coupling system, changing the activity in the same work session can be done simply and rapidly. The models in the catalogue are available with two engine displacements, both compatible with the same applications.



Piston with 2 rings, nickel-plated diecast cylinder, forged connecting rod and crankshaft: all features guaranteed to make the engine extremely rugged and durable.



WALBRO digital coil with electronic control and revs limiter: for easier starting, enhanced performance thanks to uniform combustion, and reduced fuel consumption.



The illustrated step-by-step start-up instructions ensure quick and safe starting, even for less expert users (**DS 2410** models).



The "no tools" quick fit system makes it possible to switch between applications easily and without using tools.



AlwaysOn

AlwaysOn

DS 2410 D

DS 3000 D

Power/Displacement	1.2 HP – 0.9 kW/21.7 cm ³	1.5 HP – 1.1 kW/30 cm ³
Shaft arm diameter	24 mm (26 mm application side)	26 mm
Handle	single	single
Tank capacity	0.40 L	0.58 L
Weight of engine unit	4.2 kg	4.8 kg



DS series petrol engine Brushcutters Multifunction

	Pruner	tergiten
Machine overall length	2.0 m	
Bar length	25 cm/10"	
Chain (pitch x gauge)	3/8"x .043"	
Oil tank capacity	0.18 L	
Shaft arm diameter	26 mm	
Sound pressure/power level	91/102.5 dB(A)	
Lh/rh vibration level	7.3/6.6 m/s ²	
Weight of application	2.0 kg	



	Hedgetrimmer	terster
Machine overall length	1.8 m	
Blade length	500 mm	
Blades	adjustable through 12 positions from	n 0° to 180°
Blade pitch	35 mm	
Shaft arm diameter	26 mm	
Sound pressure/power level	93.4/104.7 dB(A)	
Lh/rh vibration level	6.2/9.0 m/s ²	
Weight of application	2.7 kg	





	Brushcutter	tergt
Cutting components	130 mm dia. Load&Go head with 2.40 mm dia. line 255 mm dia. disc with 3 blades	
Shaft arm diameter	26 mm	
Sound pressure/power level	91.5/106 dB(A)	
Lh/rh vibration level	5.4/5.4 m/s ²	
Application weight without cutting tools	1.1 kg	





Blower	teres (A)
600 m³/h	
60 m/s	
26 mm	
93.4/102 dB(A)	
3.0/2.9 m/s ²	
1.5 kg	
	600 m ³ /h 60 m/s 26 mm 93.4/102 dB(A) 3.0/2.9 m/s ²

	Shaft extension	teusten
Weight	0.7 kg	
Shaft arm diameter	26 mm	
Length	750 mm	





efco"

Professional petrol engine Brushcutters

These tools are ideal for professionals and groundcare operators, also when working on large surface areas. Strong and sturdy, these brushcutters are designed to handle intensive and continuous jobs, such as clearing thick grass, brushwood and shrubs, guaranteeing absolutely consistent quality over time. All models are equipped with a professional 3-tooth blade designed specifically for cutting back undergrowth. The technical features of our models ensure efficiency, high performance and maximum operator comfort in action.



Piston with 2 rings, nickel-plated diecast cylinder, forged connecting rod and crankshaft: all features guaranteed to make the engine extremely rugged and durable.



WALBRO digital coil with electronic control and revs limiter: for easier starting, enhanced performance thanks to uniform combustion, and reduced fuel consumption.



Large size paper air cleaner for enhanced filtration capacity and long working times.



Ø 130 mm Load&Go head: assures quick and straightforward line replacement – just 20 seconds to rewind the line and resume work.



in certain markets	DS 4000 S	DS 4000 I	8410	8460
Power/Displacement	2.5 HP – 1.83 kW/44 cm ³	2.5 HP – 1.83 kW/44 cm ³	2.1 HP – 1.6 kW/40.2 cm ³	2.5 HP - 1.8 kW/45.7 cm ³
Tube diameter	28 mm	28 mm	28 mm	32 mm
Grip	single	handlebar	handlebar	handlebar
Cutting components	130 mm dia. Load&Go line head with 3.00 mm line 255 mm dia. disc with 3 blades	130 mm dia. Load&Go line head with 3.00 mm line 255 mm dia. disc with 3 blades	130 mm dia. Load&Go line head with 3.00 mm line 255 mm dia. disc with 3 blades	130 mm dia. Load&Go head with 3.00 mm dia. line 305 mm dia. disc with 3 blades
Harness	single	double professional harness	double	double professional harness
Fuel tank capacity	0.75 L	0.75 L	0.75 L	1.50 L
Sound pressure/power level	102/108 dB(A)	102/108 dB(A)	98/107 dB(A)	91/104 dB(A)
Lh/rh vibration level	7.4/11.4 m/s ²	4.1/4.1 m/s ²	3.7/5.4 m/s ²	3.7/5.4 m/s ²
Dry weight without cutting tools	7.4 kg	8.3 kg	7.9 kg	8.1 kg

Only available



Professional petrol engine Brushcutters

Designed to meet the needs of ground care professionals accustomed to tackling the toughest maintenance schedules in terms of both intensity and duration: clearing of extensive areas, both on flat ground and in hard to access locations, maintenance of green assets in rural areas and, more generally, clearing agricultural land.



AlwaysOn switch: rapid engine stopping and, thanks to the autoreset function, always ready to restart (**DS 5300**, **DS 5500**).



Aluminium clutch housing and cover: combines strength with lightweight construction, guaranteeing lasting reliability.



Innovative Load&Go ExtraLife head with reinforced knob: ensures extremely quick and simple reload, with just 20 seconds needed to rewind the line and resume cutting operations (**DS 5300**, **DS 5500**).



DS 5500 BOSS version: features an advanced anti-vibration system anchored with 2 steel springs to reduce the level of vibration transmitted to the operator.



2.8 HP - 2.1 kW/52.5 cm ³	2.8 HP - 2.1 kW/52.5 cm ³	3.3 HP - 2.4 kW/51.7 cm ³	3.3 HP - 2.4 kW/51.7 cm ³	3.3 HP - 2.4 kW/51.7 cm ³
32 mm	32 mm	28 mm	32 mm	32 mm
handlebar	handlebar	single	handlebar	handlebar
130 mm dia. Load&Go head with 3.00 mm dia. line 305 mm dia. disc with 3 blades	160 mm dia. Tap&Go head with 3.50 mm dia. line 305 mm dia. disc with 3 blades	130 mm dia. Load&Go ExtraLife head (with metal reinforcement) with 3.00 mm dia. line 300 mm dia. disc with 3 blades	130 mm dia. Load&Go ExtraLife head (with metal reinforcement) with 3.00 mm dia. line 300 mm dia. disc with 3 blades	130 mm dia. Load&Go ExtraLife head (with metal reinforcement) with 3.00 mm dia. line 300 mm dia. disc with 3 blades
double professional harness	double professional harness	single	double professional harness	double professional harness
1.50 L	1.50 L	1.20 L	1.20 L	1.20 L
93/105 dB(A)	93/105 dB(A)	103.5/113.6 dB(A)	103.5/113.6 dB(A)	103.5/113.6 dB(A)
2.6/3.7 m/s ²	3.7/4.0 m/s ²	2.9/5.9 m/s ²	6.0/7.1 m/s ²	3.5/5.8 m/s ²
8.2 kg	8.5 kg	8.5 kg	9.4 kg	9.9 kg

[efco']

Backpack petrol engine Brushcutters

The backpack brushcutters are designed to be carried on the shoulders like a backpack, to distribute the weight evenly. They are the ideal tool for professionals seeking a working machine that combines high performance with maximum comfort. These models use an engine housed in a frame and have a longer shaft than the other brushcutters, allowing them to be used even on terrain that is particularly inaccessible or difficult to reach. Thanks to the ergonomic backpack with height-adjustable shoulder straps and lumbar support in breathable material, the operator can enjoy unparalleled freedom for working near ditches, escarpments and undergrowth.



Piston with 2 rings, nickel-plated diecast cylinder, forged connecting rod and crankshaft: all features guaranteed to make the engine extremely rugged and durable.



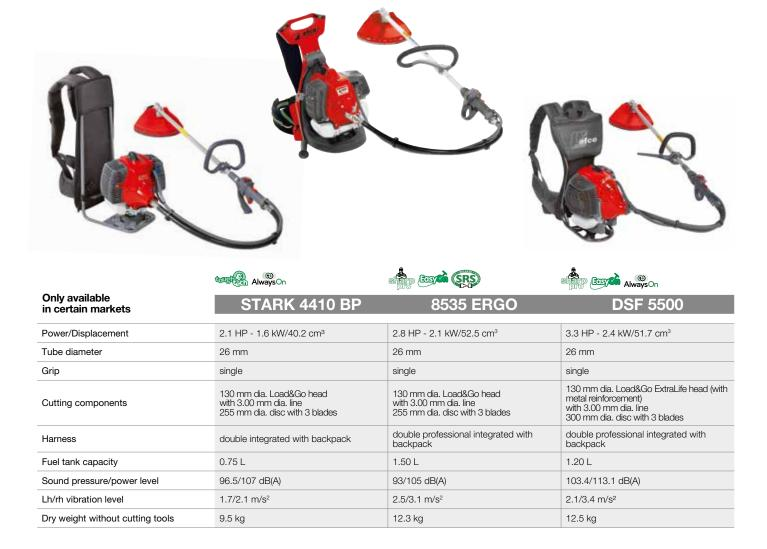
Innovative Load&Go ExtraLife head with reinforced knob: ensures extremely quick and simple reload, with just 20 seconds needed to rewind the line and resume cutting operations (DSF 5500).



Model **DSF 5500** equipped with an ergonomic metal backpack, designed for enhanced comfort. The integral utility tote can accommodate a line head.



Large-sized paper air cleaner for enhanced filtration capacity and long working times.









Additional tools for Brushcutters - Pruner / Adjustable hedgetrimmers

Pruner PH 30

Model for home gardens, available with 10" guide bar and chain, adaptable to **DSH 250** and **DSH 2500** brushcutters. Product number **61469208**

Pruner EP 90

Adaptable to models **STARK 25** and **STARK 2500**. Same characteristics as model **EP 100**. Product number **63069002C**





Pruner EP 100

Implement for brushcutters with shaft diameter of 24 mm, 26 mm (excluding models **STARK 25**, **STARK 2500**, **DSH**) and 28 mm. Extremely easy and quick to fit, with no tools required: replaces the cutting head. The automatic oil pump mounted on the cutting implement ensures that an ideal flow is delivered to bar and chain at all times. The special profile of the fine, lightweight chain is designed to protect against the effects of kickback, thus offering maximum operator safety. Product number **63069001E**



Pruner EP 120

Professional model for intensive use, available with 10" guide bar and chain, adaptable to brushcutters with shaft arm diameter of 26 mm* (except for models **STARK 25, STARK 2500, DSH**).

Product number for version with 10" bar 63090033B

* In order to use the attachment on **DS 3200** models it is necessary to replace flexible coupling shaft p/n **61280064AR**, with rigid adapter p/n **61280104** (can be ordered individually).

Swivel hedgetrimmers HH 30

For use in home gardens, compatible with **DSH 250** and **DSH 2500** brushcutters. Product number **61469209**

Swivel hedgetrimmers

Compatible with rigid and backpack brushcutters with shaft arm diameter 26 mm (excluding models **STARK 25**, **STARK 2500**, **DSH**).

Model EH 50 (48 cm blade) is particularly suitable for hedge maintenance and can rotate through 270° with numerous fixed positions in between. Also available for pruner **PTX 2710**.

Model EH 48 is applicable to brushcutter DS 2410.

EH 48 p/n **58059012A** for shafts Ø 24 mm can be fitted to **DS 2800** model with adapter p/n **61280095**

EH 50 p/n **58059001B** for shafts Ø 26 mm can be fitted to **DS 3200** model with adapter p/n **61280104**





EH 48 - EH 50

EP 120





Additional tools for Brushcutters - Pruner / Adjustable hedgetrimmers

			Pruner				Swivel hedgetrimmers		
Machines	Shaft arm outer Ø	Bevel gear Ø	PH 30	EP 90	EP 100	EP 120	HH 30	EH 48	EH 50
Part number			61469208	63069002C	63069001E	63090033B	61469209	58059012A	58059001B
8061	22	M8 male							
8091	22	M8 male							
DSi 30	_	_							
DSH 250 S / DSH 2500 S	26	M10 male	0				0		
DSH 250 T / DSH 2500 T	26	M10 male							
DSH 250 D / DSH 2500 D	26	M10 male	0				0		
DSH 4000 S	26	M10 male							
DSH 400 T / DSH 4000 T	26	M10 male							
DSH 400 BP / DSH 4000 BP	26	M8 male							
STARK 25 TR / STARK 2500 TR	22	M8 female							
STARK 2500 S	26	M8 female		0					
STARK 25 / STARK 2500 T	26	M10 male		0					
STARK 3810 S	28	M10 male			0				
STARK 3810 T	28	M10 male			0				
STARK 4410 S	28	M10 male			0				
STARK 4410 T	28	M10 male			0				
STARK 4410 BP	26	M10 male			0	0			0
DS 2410 S	24	M10 male			0			0	
DS 2410 T	24	M10 male			0			0	
DS 2700 S	26	M10 male			0	0			0
DS 2700 T	26	M10 male			0	0			0
DS 3000 S	26	M10 male			0	0			0
DS 3000 T	26	M10 male			0	0			0
DS 2410 D	24	M10 male			0			0	
DS 3000 D	26	M10 male			0	0			0
DS 3500 S	26	M10 male			0	0			0
DS 3500 T	28	M10 male			0				
DS 4000 S	28	M10 male			0				
DS 4000 T	28	M10 male			0				
8410	28	M10 male			0				
8460 IC	28	M10 male			0				
8460	32	M10 male							
8530	32	M10 male							
8550 BOSS	32	M10 male							
DS 5300 S	28	M10 male			0				
DS 5300 T	32	M10 male							
DS 5500 BOSS	32	M10 male							
DSF 4300	26	M10 male			0	0			0
8465 ERGO	26	M10 male			0	0			0
8535 ERGO	26	M10 male			0	0			0
DSF 5500	26	M10 male			0	0			0
DISCONTINUED MODELS	10								
DS 4300 S	28	M10 male			0				
DS 4300 TL	28	M10 male			0				
8530 IC	28	M10 male			0				
DSF 5300	26	M10 male			0	0			0
DS 3600 4S	26	M10 male			0	0			0
DS 3600 43	26	M10 male			0	0			0





[Tap&Go with 2 nylon lines								
-				۷	0				
-	Ø 105 mm, M8x1.25 left hand female shaft thread, anti-clockwise rotation	Ø 105 mm, M8x1.25 left hand female shaft thread, anti-clockwise rotation	Ø 105 mm, M8x1.25 left hand male shaft thread, anti-clockwise rotation	Ø 109 mm, M8x1.25 left hand female shaft thread, anti-clockwise rotation	Ø 130 mm, M8x1.25 left hand female shaft thread, anti-clockwise rotation				
Part number	60012020A	61062023A	63029008A	63080011A	4199040CR				
				Reel and line	Reel and line				
Part number				63080012R	4199045R				
line diameter	1.65 mm	2.00 mm	2.00 mm	1.60 mm	2.00 mm				
8061	•	2.00 mm	2.00 mm	1.00 mm	2.00 mm				
8091	0			•					
DSi 30	Ű			-					
DSH 250 S / DSH 2500 S									
DSH 250 T / DSH 2500 T									
DSH 250 D / DSH 2500 D DSH 4000 S									
DSH 400 T / DSH 4000 T									
DSH 400 BP / DSH 4000 BP		-							
STARK 25 TR / STARK 2500 TR		•	_						
STARK 2500 S			0						
STARK 25 / STARK 2500 T			0						
STARK 3810 S									
STARK 3810 T									
STARK 4410 S									
STARK 4410 T									
STARK 4410 BP									
DS 2410 S									
DS 2410 T									
DS 2700 S									
DS 2700 T									
DS 3000 S									
DS 3000 T									
DS 2410 D									
DS 3000 D									
DS 3500 S									
DS 3500 T									
DS 4000 S									
DS 4000 T									
8410									
8460 IC									
8460									
8530									
8550 BOSS									
DS 5300 S									
DS 5300 T									
DS 5500 BOSS									
DSF 4300									
8465 ERGO									
8535 ERGO									
DSF 5500									
DISCONTINUED MODELS									
DS 4300 S									
DS 4300 S DS 4300 TL									
8530 IC									
DSF 5300									
DS 3600 4S									
DS 3600 4T									

• standard equipment • compatible tools



	Tap&Go EVO			Tap&Go with 2 nylon lines	Universal multi-line	Universal multi-line with 4 and 8 lines		
	0	-0	-0		Ì	28		
	Ø 110 mm, M8x1.25 left hand male shaft thread,+ M10x1.25 left hand female shaft thread, anti-clockwise rotation	Ø 130 mm, M8x1.25 left hand male shaft thread, + M10x1.25 left hand female shaft thread, anti-clockwise rotation	Ø 130 mm, M10x1.25 left hand female shaft thread, anti-clockwise rotation	Ø 160 mm, M10x1.25 left hand female shaft thread, anti-clockwise rotation	Ø 4.7"/120 mm, 4 lines Platin-Cut, 20-25.4 mm bore "Muttiline Pro Head" in aluminium	Ø 3.15"/80 mm, 8 four-lobed trimmer lines 20-25.4 mm hole "superpro" aluminium		
Part number	61469101	61459101	61459103	61112061A	63119003	4180057		
						and the second		
	Reel without line	Reel without line	Reel without line	-		-		
Part number	61460023	63120010R	63120010R	-				
	Plastic knob	Plastic knob	Plastic knob	Reel and line	Set of 50 lines, four-lobe			
Part number	61460022	63120011R	63120011R	63032003BR	length 3 4180			
line diameter	2.40 mm	2.40 mm	3.00 mm	3.50 mm	3.50 mm	3.50 mm		
8061								
8091								
DSi 30								
DSH 250 S / DSH 2500 S	•							
DSH 250 T / DSH 2500 T	•							
DSH 250 D / DSH 2500 D	•							
DSH 4000 S		•	0		0	0		
DSH 400 T / DSH 4000 T		•	0		0	0		
DSH 400 BP / DSH 4000 BP		•	0		0	0		
STARK 25 TR / STARK 2500 TR								
STARK 2500 S		0						
STARK 25 / STARK 2500 T		0						
STARK 3810 S		0	0		0	0		
STARK 3810 T		0	0		0	0		
STARK 4410 S		0	0		0	0		
STARK 4410 T		0	0		0	0		
STARK 4410 BP		0	0		0	0		
DS 2410 S		0						
DS 2410 T		0						
DS 2700 S		0						
DS 2700 T		0						
DS 3000 S		0						
DS 3000 T		0						
DS 2410 D		0						
DS 3000 D		0						
DS 3500 S		0	0		0	0		
DS 3500 T		0	0		0	0		
DS 4000 S		0	0	0	0	0		
DS 4000 T		0	0	0	0	0		
8410		0	0	0	0	0		
8460 IC		0	0	0	0	0		
8460		0	0	0	0	0		
8530		0	0	0	0	0		
8550 BOSS		0	0	•	0	0		
DS 5300 S		0	0		0	0		
DS 5300 T		0	0	0	0	0		
DS 5500 BOSS		0	0	•	0	0		
DSF 4300		0	0		0	0		
8465 ERGO		0	0		0	0		
8535 ERGO		0	0		0	0		
DSF 5500		0	0		0	0		
DISCONTINUED MODELS			Ŭ		2	0		
DS 4300 S		0	0	0	0	0		
DS 4300 TL		0	0	0	0	0		
8530 IC		0	0		0	0		
DSF 5300		0	0		0	0		
DSF 3300 DS 3600 4S		0	Ŭ		Ŭ	Ŭ		
DS 3600 43		0						
	atible tools	U						







Speed&Go: the revolutionary system that allows you to refill with line in just **10 seconds** a world first, revolutionary in terms of convenience, speed and ease of filling.

The head can be refilled using a ready-to-use pre-wound line disk featuring easy opening without using tools. For brushcutters from 20 to 40 cc.

The pack contains:

- Speed&Go head
- Line disk M (Ø 2.4 mm)
- Adapter M10x1.25 lh female thread

Technical specifications:

- Speed&Go easy line refilling system
- Tap&Go line feed system
- Replaceable aluminium eyelets
- Replaceable low profile cap
- Fibreglass reinforced structure

Just 10 seconds and 3 simple steps to refill



Open with a click... by pressing the two side tabs with no need for tools.



Insert the disk... on the aluminium plate and feed the two line ends through the eyelets.



Close! by realigning the two halves and gently pressing them together **& GO...**

The innovative disk type refilling system is available in 2 sizes: - M: Ø 2.4 mm / .095" (7 m / 275" of line)

- L: Ø 3.0 mm / .118" (5.5 m / 216" of line)



	Head	Part code	Line	Refill	Part code	
				3 pcs Ø 2.4 mm – M line	63040300	
		Ø 130 mm 63139002 Ø 2.4 mm	Ø 2.4 mm	10 pcs Ø 2.4 mm – M line	63040302	
Ø 130 mm	03139002	Ø 2.4 mm			3 pcs Ø 3.0 mm – L line	63040301
				10 pcs Ø 3.0 mm – L line	63040303	



The smart line head: **twenty** seconds to refill, **zero** tools required, **zero** difficulties encountered.

Extra life available with the optional metal reinforced cap.

The pack contains	Ø 103 mm	Ø 110 mm	Ø 130 mm	Ø 130 mm	Technical specifications:
Load&Go head	•	•	•	•	
2.0 mm line	Pro-Silent	-	-	-	- Load&Go easy line refilling system
2.4 mm line	-	Greenline	Greenline	0	- Tap&Go line feed system
3.0 mm line	-	-	Greenline	First	- Interchangeable reinforced aluminium eyelets
M10x1.25 adapter, Ih female thread	•	•	•	•	 Reinforced cap with hex socket*
Plastic knob	•	•	•	0	- Reinforced plastic body
Metal knob	-	-	0	•	

• standard equipment o compatible tools

Just 20 seconds and 3 simple steps to refill







Load....

effort to rewind the line.

align the eyelets. Insert the line in the head through one eyelet and feed it out through the opposite one until obtaining two tails of identical length.

&...

turn the profiled knob counter-clockwise.

Go! the head is now ready for use.





Insert the spark plug wrench into the Turn clockwise. corresponding hex socket.

Ø 103 mm Knob Code Line Standard adapters Minimum quantity Engine Plastic 63149002 Ø 2.0 mm M8x1.25 lh female thread 20 20 – 25 cc Spare parts available Knob 63140005R 5 Reel without line 63140008R 1 _ -Ø 110 mm Knob Code Line Standard adapters Minimum quantity Engine M8x1.25 lh male thread + M10x1.25 lh female thread Plastic 63109001 Ø 2.4 mm 20 20 – 30 cc Spare parts available Knob 63100007R 5 _ Reel without line 63100020R 1 --Ø 130 mm Knob Code Line Standard adapters Minimum quantity Engine Ø 2.4 mm + Ø 3.0 mm Plastic 63129007 M10x1.25 lh female thread 20 20 – 55 cc Metal 63129014 Ø 3.0 mm M10x1.25 lb female thread 20 30 – 55 cc Spare parts available 63120007AR 5 Knob Reel without line 63120020AR --1 63120030AR 5 Reinforced knob _





Adapters kit for Tap&Go EVO, Speed&Go and Load&Go line heads

The case contains 120 adapters (12 type of insert, different in terms of drive pin characteristics and thread pitch). The compatibility table allows fast identification of the type of line head adapter required in accordance with the make and model of brushcutter, guaranteeing total compatibility with the majority of models produced by the various makers and present on the world market. Dealers can re-order the most popular part codes with a minimum quantity of 10 items.

Universal with 12-adapter kit case											
Tap&Go EVO	Speed&Go	Load&	Load&Go with plastic cap, metal knob and rapid line refill system								
			Adapt	ters kit	Part code						
	Complete kit of 12 adapters compatible with our competitors' models										
Spare p	arts available	Stand	ard adapters	Part code	Minimum quantity						
			18x1.25LHF	63120046	10						
Õ			M10x1LHF 63120047		10						
Õ		N	110x1.5LHF	63120050	10						
Õ		м	M12x1.25LHF 63120051		10						
Ŏ		N	112x1.5LHF	63120052	10						
á l		M	M10x1.25LHM 63120048		10						
Ą		M	10x1.5LHM	63120049	10						
Ę			M7x1LHM	63120045	10						
		3	/8-24FLHF	63120054	10						
Õ		м	12x1.75LHF	63120053	10						
		N	114x1.5LHF	63120055	10						
, and a second s		м	8x1.25LHM	63120042R	10						
Available withou	t case in 10-piece kits	:									
Q		м	10x1.25LHF	63120041R	10						
		N	18x1.25LHF	63120057	10						



	Spee	d&Go	Load&Go with plastic cap, metal knob and rapid line refill system				stem
					-		
	left hand fema	i, M10x1.25 ale shaft thread, vise rotation	Ø 103 mm, M8x1.25 left hand female shaft thread, anti-clockwise rotation	Ø 110 mm, 2 inserts: M8x1.25 left hand male shaft thread + M10x1.25 left hand female shaft thread, anti-clockwise rotation	Ø 130 mm, plastic knob, 1 insert M10x1.25 left hand female shaft thread, line Ø 2.40 and 3.00 mm, anti-clockwise rotation		Ø 130 mm, metal knob, 1 left hand female shaft thread M10x1.25 insert, Ø 3.00 mm line, anti-clockwise rotation
Part number	6313	39002	63149002	63109001	6312	9007	63129014
Part number 👘 🔘	3 M refills 63040300	3 L refills 63040301	Reel without line 63140008R	Reel without line 63100020R		hout line 020AR	Reel without line 63120020AR
Part number 👘 🌑	10 M refills 63040302	10 L refills 63040303	Plastic knob 63140005R	Plastic knob 63100007R		c knob 007AR	Plastic knob 63120007AR
Part number						netal knob 030AR	Standard metal knob 63120030AR
line diameter	2.40 mm	3.00 mm	2.00 mm	2.40 mm	2.40 mm	3.00 mm	3.00 mm
8061							
8091			O + 63120057				
DSi 30			•				
DSH 250 S / DSH 2500 S				0			
DSH 250 T / DSH 2500 T				0			
DSH 250 D / DSH 2500 D	0	<u></u>		0	~	<u>^</u>	
DSH 4000 S		0			0	0	
DSH 400 T / DSH 4000 T DSH 400 BP / DSH 4000 BP	0	0			0	0	
STARK 25 TR / STARK 2500 TR	0	U			0	0	
STARK 2500 S	0				0		
STARK 25 / STARK 2500 T	0				0		
STARK 3810 S	0	0			-	•	0
STARK 3810 T	0	0				•	0
STARK 4410 S		0				•	0
STARK 4410 T		0				•	0
STARK 4410 BP		0				•	0
DS 2410 S	0		0	0	•		
DS 2410 T	0		0	0	•		
DS 2700 S	0			0	•		
DS 2700 T	0			0	•		
DS 3000 S	0			0	•		
DS 3000 T	0			0	•		
DS 2410 D	0		0	0	•		
DS 3000 D	0			0	•		
DS 3500 S	0	0			0	•	0
DS 3500 T	0	0			0	•	0
DS 4000 S DS 4000 T						•	
8410		0			0		0
8460 IC		0			0	•	0
8460						•	0
8530						•	0
8550 BOSS						0	0
DS 5300 S						0	•
DS 5300 T						0	•
DS 5500 BOSS						0	0
DSF 4300		0			0	•	0
8465 ERGO						•	0
8535 ERGO						•	0
DSF 5500						•	0
DISCONTINUED MODELS							
DS 4300 S		0			0	•	0
DS 4300 TL		0			0	•	0
8530 IC						•	0
DSF 5300						•	0
DS 3600 4S	0				•	0	0
DS 3600 4T	0	ools			•	0	0

• standard equipment o compatible tools



Accessories for Brushcutters - Blades



[Special steel blades for grass cutting		3-tooth blades in special steel		Fixed 3-tooth steel blade
=					-65
Part number	4095567AR	4095675BR	4095637AR	4095638AR	4095643R
	Ø 10"/255 mm, thickness 1.6 mm, bore 25.4 mm	Ø 12"/305 mm, thickness 2.5 mm, bore 25.4 mm	Ø 9"/230 mm, thickness 1.4 mm, bore 25.4 mm	Ø 10"/255 mm, thickness 1.4 mm, bore 25.4 mm	Ø 10"/255 mm, thickness 1.4 mm, bore 25.4 mm
8061	5010 20.11111		5010 20.11111	5010 20. 11111	5010 20.11111
8091					
DSi 30					
DSH 250 S / DSH 2500 S			0	0	
			0	0	
DSH 250 T / DSH 2500 T					
DSH 250 D / DSH 2500 D	2		0	0	
DSH 4000 S	0	0	0	0	
DSH 400 T / DSH 4000 T	0	0	0	0	
DSH 400 BP / DSH 4000 BP	0	0	0	0	
STARK 25 TR / STARK 2500 TR					
STARK 2500 S			0	0	
STARK 25 / STARK 2500 T			0	0	
STARK 3810 S					
STARK 3810 T					
STARK 4410 S					
STARK 4410 T		0		0	0
STARK 4410 BP	0			0	0
DS 2410 S			0	0	0
DS 2410 T			0	0	0
DS 2700 S			0	0	
DS 2700 T			0	0	
DS 3000 S	0			0	0
DS 3000 T	0			0	0
DS 2410 D				-	
DS 3000 D	0			0	0
DS 3500 D	0			0	0
DS 3500 S	0			0	0
	0				
DS 4000 S				0	0
DS 4000 T		0		0	0
8410		0		0	0
8460 IC		0		0	0
8460		0		0	0
8530		0		0	0
8550 BOSS		0		0	0
DS 5300 S		0		0	0
DS 5300 T		0		0	0
DS 5500 BOSS		0		0	0
DSF 4300		0		0	0
8465 ERGO		0		0	0
8535 ERGO		0		0	0
DSF 5500		0		0	0
DISCONTINUED MODELS					
DS 4300 S				0	0
DS 4300 TL		0		0	0
8530 IC		0		0	0
DSF 5300		0		0	0
DS 3600 4S	0			0	0
	0				0
DS 3600 4T	0			0	0

 standard equipment compatible tools



Accessories for Brushcutters - Blades



	3-tooth blades i	n tempered steel	4-tooth blades in tempered steel			
	Å	A	I			
Part number	4095673BR	4095674AR	4095681AR	4095568AR	4095563AR	
	Ø 10"/255 mm, thickness 1.8 mm, bore 25.4 mm	Ø 12"/305 mm, thickness 2.4 mm, bore 25.4 mm	8"/200 mm dia., thickness 2.0 mm, bore 25.4 mm	Ø 9"/230 mm, thickness 1.4 mm, bore 25.4 mm	Ø 10"/255 mm, thickness 1.4 mm, bore 25.4 mm	
8061						
8091						
DSi 30						
DSH 250 S / DSH 2500 S	0		0	0	0	
DSH 250 T / DSH 2500 T	•		0	0	0	
DSH 250 D / DSH 2500 D	0		0	0	0	
DSH 4000 S	0	0	0		0	
DSH 400 T / DSH 4000 T	•	0	0		0	
DSH 400 BP / DSH 4000 BP	0		0		0	
STARK 25 TR / STARK 2500 TR						
STARK 2500 S	0		0	0	0	
STARK 25 / STARK 2500 T	•		0	0	0	
STARK 3810 S	0					
STARK 3810 T	•					
STARK 4410 S	•					
STARK 4410 T	•	0			0	
STARK 4410 BP	•				0	
DS 2410 S	•		0	0	0	
DS 2410 T	•		0	0	0	
DS 2700 S	•			0	0	
DS 2700 T	•			0	0	
DS 3000 S	•			0	0	
DS 3000 T	•			0	0	
DS 2410 D	•					
DS 3000 D	•			0	0	
DS 3500 S	•				0	
DS 3500 T	•				0	
DS 4000 S	•	0			0	
DS 4000 T	•	0			0	
8410	•	0			0	
8460 IC	0	0			0	
8460	0	0			0	
8530	0	0			0	
8550 BOSS	0	0			0	
DS 5300 S	0	0			0	
DS 5300 T	0	0			0	
DS 5500 BOSS	0	0			0	
DSF 4300	•	0			0	
8465 ERGO	•	0			0	
8535 ERGO	•	0			0	
DSF 5500	•	0			0	
DISCONTINUED MODELS		-			2	
DS 4300 S	•	0			0	
DS 4300 TL	•	0			0	
8530 IC	0	0			0	
DSF 5300 DS 3600 4S	•	0			0	
	•	0			0	
S 3600 4T Standard equipment & compate	-	0			0	

• standard equipment o compatible tools



Accessories for Brushcutters - Blades



	8-tooth blades in tempered steel		22-tooth blades in tempered steel	60-tooth blades in tempered steel	
	0	0	0	0	0
Part number	4095565AR	4095065AR	4095666AR	4095636AR	4095635AR
	Ø 9"/230 mm, thickness 1.4 mm, bore 25.4 mm	Ø 10"/255 mm, thickness 1.4 mm, bore 25.4 mm	Ø 8"/200 mm, thickness 1.6 mm, bore 25.4 mm	Ø 9"/230 mm, thickness 1.4 mm, bore 25.4 mm	Ø 10"/255 mm, thickness 1.4 mm, bore 25.4 mm
8061					
8091					
DSi 30					
DSH 250 S / DSH 2500 S	0				
DSH 250 T / DSH 2500 T	0				
DSH 250 D / DSH 2500 D	0				
DSH 4000 S					
DSH 400 T / DSH 4000 T					
DSH 400 BP / DSH 4000 BP					
STARK 25 TR / STARK 2500 TR					
STARK 2500 S	0				
STARK 25 / STARK 2500 T	0				
STARK 3810 S					
STARK 3810 T					
STARK 4410 S					
STARK 4410 T	0	0	0	0	0
STARK 4410 BP				0	0
DS 2410 S	0	0			
DS 2410 T	0	0			
DS 2700 S	0				
DS 2700 T	0				
DS 3000 S	0	0			
DS 3000 T	0	0			
DS 2410 D					
DS 3000 D	0	0			
DS 3500 S	0	0		0	0
DS 3500 T	0	0		0	0
DS 4000 S	0	0	0	0	0
DS 4000 T	0	0	0	0	0
8410	0	0	0	0	0
8460 IC		0	0		0
8460		0	0		0
8530		0	0		0
8550 BOSS		0	0		0
DS 5300 S		0	0		0
DS 5300 T		0	0		0
DS 5500 BOSS		0	0		0
DSF 4300		0			0
8465 ERGO		0	0		0
8535 ERGO		0			0
DSF 5500		0			0
DISCONTINUED MODELS					
DS 4300 S	0	0	0	0	0
DS 4300 TL	0	0	0	0	0
8530 IC		0	0		0
DSF 5300		0			0
DS 3600 4S	0	0		0	0
DS 3600 4T	0	0		0	0

• standard equipment o compatible tools



Accessories for Brushcutters - Blades

	80-tooth blades i	n tempered steel	3-tooth brush blade	s in tempered steel	Shredder blades with 2 curved teeth in special steel
	•	•	Å		
Part number	4095564AR	4095066AR	4095641BR	4095665BR	4095677AR
	Ø 9"/230 mm, thickness 1.4 mm, bore 25.4 mm	Ø 10"/255 mm, thickness 1.4 mm, bore 25.4 mm	Ø 10"/255 mm, thickness 3.0 mm, bore 25.4 mm	Ø 12"/305 mm, thickness 3.0 mm, bore 25.4 mm	Ø 12"/305 mm, thickness 3.0 mm, bore 25.4 mm
8061					
8091					
DSi 30					
DSH 250 S / DSH 2500 S					
DSH 250 T / DSH 2500 T					
DSH 250 D / DSH 2500 D					
DSH 4000 S			0	0	
DSH 400 T / DSH 4000 T			0	0	
DSH 400 BP / DSH 4000 BP			0		
STARK 25 TR / STARK 2500 TR					
STARK 2500 S					
STARK 25 / STARK 2500 T					
STARK 3810 S					
STARK 3810 T					
STARK 4410 S		0			
STARK 4410 T	0	0	0		
STARK 4410 BP	0	0	0		
DS 2410 S					
DS 2410 T					
DS 2700 S					
DS 2700 T					
DS 3000 S			0		
DS 3000 T			0		
DS 2410 D					
DS 3000 D			0		
DS 3500 S	0	0	0		
DS 3500 T	0	0	0		
DS 4000 S	0	0	0		
DS 4000 T	0	0	0	0	0
8410	0	0	0	0	0
8460 IC		0	0	•	0
8460		0	0	•	0
8530		0	0	•	0
8550 BOSS		0	0	•	0
DS 5300 S		0	0	•	0
DS 5300 T		0	0	•	0
DS 5500 BOSS		0	0	•	0
DSF 4300		0	0	0	0
8465 ERGO 8535 ERGO		0	0	0	0
8535 ERGO DSF 5500		0	0	0	0
DSF 5500 DISCONTINUED MODELS		U	0	U	U
DS 4300 S	0	0	0	0	0
DS 4300 TL	0	0	0	0	0
8530 IC	0	0	0	•	0
DSF 5300		0	0	•	0
DSF 5300 DS 3600 4S	0	0	0	0	0
DS 3600 4S DS 3600 4T	0	0	0		
• standard equipment • comp		Ų.	U		

• standard equipment o compatible tools



Accessories for Brushcutters - Guards



	Plastic guards				Metal guards							
				_	Flastic	guarus		-			Weta	guarus
		3						-			1.0	8.7
Part number	60022007R	54042007R	41981140	60012008	61370633	61072044BR	61030198	BF000029R	61380124	61280333	4174280R	4174279R
			_					_				<i></i>
	For 600 W electric	For DSi battery- powered	For 850 W/1000 W	For petrol engine trimmer	For DS 2200/2400	For 8250 ERGO	For STARK	For DSH-D	For 38/46/53 cc	For 25/30/34/38 cc	Ø 200 metal guard for	Ø 255 metal guard for
	trimmer	brushcutters	electric trimmer	STARK TR	brushcutters	brushcutters	brushcutters	brushcutters 25/40 cc	brushcutters		22-tooth blade	60/80-tooth blade
8061	•											
8091			•									
DSi 30		•										
DSH 250 S / DSH 2500 S								•				
DSH 250 T / DSH 2500 T								•				
DSH 250 D / DSH 2500 D								•				
DSH 4000 S								•				
DSH 400 T / DSH 4000 T								•				
DSH 400 BP / DSH 4000 BP								•				
STARK 25 TR / STARK 2500 TR				•								
STARK 2500 S							•					
STARK 25 / STARK 2500 T							•					
STARK 3810 S									0	•		0
STARK 3810 T									0	•		0
STARK 4410 S									0	•		0
STARK 4410 T									0	•		0
STARK 4410 BP										•		0
DS 2410 S					•							
DS 2410 T					•							
DS 2700 S					0	•						
DS 2700 T					0	•						
DS 3000 S										•		
DS 3000 T										•		
DS 2410 D					•							
DS 3000 D					•					•		
DS 3500 S									•			0
DS 3500 T									•			0
DS 4000 S									•		0	0
DS 4000 T									•		0	0
8410									•		0	0
8460 IC									•		0	0
8460									•		0	0
8530									•		0	0
8550 BOSS									•		0	0
DS 5300 S									•		0	0
DS 5300 T									•		0	0
DS 5500 BOSS									•		0	0
DSF 4300										•		0
8465 ERGO										•		0
8535 ERGO										•		0
DSF 5500										•		0
DISCONTINUED MODELS												
DS 4300 S									•		0	0
DS 4300 TL									•		0	0
8530 IC									•		0	0
DSF 5300										•		0
DS 3600 4S									•			0
DS 3600 4T									•			0

• standard equipment o compatible tools



Accessories for Brushcutters - Harnesses



	Single harness		Harness v	vith cushion	Double	harness	Professional	
	5.5						harness	
		D	A	Æ			P.	
Part number	4160463AR	60010143R	4179164R	4179172R	61200106R	63050018AR	63070002AR	
	with snap hook	without snap hook	with cushion	with "comfort" cushion	double	double with quick release	professional	
8061	0	0	0	0				
8091	0	•	0	0				
DSi 30	0	0	0	0				
DSH 250 S / DSH 2500 S	•	0	0	0				
DSH 250 T / DSH 2500 T	•	0	0	0	0	0		
DSH 250 D / DSH 2500 D	•	0	0	0				
DSH 4000 S	•	0	0	0				
DSH 400 T / DSH 4000 T			0	0	•	0	0	
DSH 400 BP / DSH 4000 BP								
STARK 25 TR / STARK 2500 TR	0	0	0	0				
STARK 2500 S	٠	0	0	0				
STARK 25 / STARK 2500 T	•	0	0	0	0	0		
STARK 3810 S	•	0	0	0				
STARK 3810 T					•	0	0	
STARK 4410 S	•	0	0	0				
STARK 4410 T					•	0	0	
STARK 4410 BP								
DS 2410 S	•	0	0	0				
DS 2410 T	0	0	•	0	0	0	0	
DS 2700 S	•	0	0	0			-	
DS 2700 T	0	0	•	0	0	0	0	
DS 3000 S	•	0	0	0	-	-	-	
DS 3000 T	-	Ŭ	•	0	0	0	0	
DS 2410 D	•	0	0	0	Ū.	Ŭ	Ŭ	
DS 3000 D	•	0	0	0				
DS 3500 S	•	0	0	0				
DS 3500 T	•	0	0	0	0	0	•	
DS 4000 S	•	0	0	0	0	0	•	
DS 4000 S	•	0			0	0	•	
			0	0	0	0	-	
8410 8460 IC	•	0	0	0	•	0	0	
	•	0	0	0			-	
8460							•	
8530							•	
8550 BOSS	_		-				•	
DS 5300 S	•	0	0	0				
DS 5300 T							•	
DS 5500 BOSS							•	
DSF 4300								
8465 ERGO								
8535 ERGO								
DSF 5500								
DISCONTINUED MODELS								
DS 4300 S	•	0	0	0				
DS 4300 TL					0	0	•	
8530 IC	٠	0	0	0				
DSF 5300								
DS 3600 4S	٠	0	0	0				
DS 3600 4T					0	•	0	

• standard equipment o compatible tools



					Ô						
		Diar	neter		Mini blister		Blister pack 1 lb-0.450 kg		Spool 4 lbs-1.8 kg		Spool 17.64 lbs-8 kg
Line	Туре	mm	inches	Length (m)	Code	Length (m)	Code	Length (m)	Code	Length (m)	Code
8			↓ •	the air wit powered o the motor a	h minimal resistar	nce, leading this line ree	to reduced nois duces power abso	e and lower	vibration levels.	Especially s	tion. Slices through uitable for battery- ınd long life of both
Pro-Silent	spiral	1.6	.065"	15	63040314						
10-Silein	spirai	2.0	.080"	15	63040315	123	63040317				
			↓ 		line made of co-p specifications: clea						
		1.6	.065"	15	63040219A						
		2.0	.080"	15	63040220A						
		2.4	.095"	15	63040221A	87	63040057B	349	63040060A	1560	63042013A
Greenline	round	2.7 3.0	.106"	15 15	63040183A	72 56	63040180A	280 223	63040239 63040061 A	1232	63042006A
		3.0	.119	15	63040222A 63040223A	41	63040058C 63040171B	164	63040061A 63040172A	736	63042008A 63042001A
		4.0	.139	12	UJUHUZZJA	31	63040171B	104	03040172A	100	000+200TA
ireenline	square	2.4 2.7 3.0 3.5	.095" .106" .119" .139"	15 15 15	63040230A 63040282A 63040283A	69 56 44 32	63040236A 63040284A 63040199B 63040200B	217 175 129	63040285 63040202A 63040272	968 784 576	63042007A 63042009A 63042016A
	0	•	◆ ↑	for high ab	rasion resistance.	More than	30% longer-lasting	than conve	ntional lines.	, C	optimal toughness s; high cutting speed.
		2.4	.095"	15	63040232A	87	63040237A				
First	round	3.0	.119"	15	63040281A	56	63040091B	223	63040270	1000	63042012A
		3.5 4.0	.139" .157"	12	63040294A	41 31	63040093B 63040257A	164 123	63040265 63040259	736 560	63042015A 63042010A
) ★	the line has provides w	s a double layer cr ear resistance.	tees the m oss section	aximum performa : the core assures reeds, scrub and bru	nce in terms exceptional	of resistant to a ly high breaking i n in the vicinity of s	brasion, brea resistance, w	kage and sticking; hile the outer sheaf s; high cutting speed.
Titanium	round	3.0	.119"			56	63040214B	168	63040210A*	1000	63042003A
		3.5	.139"	rability of u resistance, 280°C. Technical s	up to 40% longer t , while the outer sh	t han conve r teath impar	ntional lines. Douk ts very high wear i veeds, scrub and bru	ole layer cros resistance. E	ss section: the co xcellent weld res	ore provides istance to ter	63042004A p-of-the-range du- very high breakage nperatures of up to s; high cutting speed.
		2.7	.106"	15	63040233A	57	63040241A				
latin-Cut	serrated	3.0	.119"			44	63040243A	175	63040245		
	square	3.5	.139"			32	63040250A	128	63040251	632	63042002A
blade		4.0	.157"	for the max	professional line t kimum cutting perf	ormance.		-			ed sawtooth profile
1 mm											
opp		35	130"	cutting spee	ed; quieter than conv	entional line	and safer and more	practical than		el blade.	o op to 12 mini, nigh

37

27

63040247B

63040253B

143

63040274

Saw-Blade

Gold

3.5

4.0

sawtooth

.139"

.157"

efco"

			or						0		1	670	1	~	$ \lambda $				K
			1		•			S	9	D		Y	- 7	0					~
electric trimmers	22.00	ecomm 25 cc				44 cc	more than 50 cc	Tap&Go Ø 105	Tap&Go Ø 109	Tap&Go	mmended Load&Go Ø 103	head Load&Go Ø 110	Load&Go Ø 130	Multiline	Grass	Recor Weeds, scrub	nmended app Brushwood, shrubs	lication Undergrowth	Pav ca
					<u> </u>		<u> </u>							1		1		<u> </u>	
•	•							•	•		•				•				
		•									•								
	•	•						•	•	•	•	•			•				
		•	•	•	•	•	•					•	•	•	•	•	•	•	
						•	•			•			•	•	•	•	•	•	
_	•	•	•	•	•	•			•	•		•	•		•	•			
_				•	•	•	•			•		•	•	•	•	•	•	•	
					1		1						-						
_	•	•	•	•	•	•	•	•	•	•	•	•	•	•	•	•	•	•	
			1	1	1							1							
_				•	•	•	•			•		•	•	•	•	•	•	•	
_		•	•	•	•	•	•			•		•	•	•	•	•	•		
-						•	•			•		•	•	•	•	•	•	•	



Lawnmowers for any grassed area, plus bespoke solutions.

Technology and comfort

Efco offers a range of machines for mowing different types of grassed areas. The push-type lawnmower was developed for use in confined spaces, where the agility of the machine is more important; in contrast propulsion-type lawnmowers are more suitable for the maintenance of larger size lawns. Our models are diversified also in terms of their technical features so they can meet all possible requirements: cutting height can be independently adjusted on each wheel or adjusted via a centralised control, starting can be manual or electric, and motive power can be provided by a battery, petrol engine or mains power cable. The professional lawnmowers are distinguished by their superior productivity on larger size areas, including irregular terrain, thanks to the steel transmission and front bumper, aluminium wheels, and reinforced deck.





Practical, lever-operated cutting height adjustment system.



Large-size wheels, ideal for even the roughest terrain.



4-cutting device: cutting system that includes mulching, collection and side discharge as standard with deflector for rear discharge.



Aluminium wheels: maximum strength, even when tackling the most demanding jobs.



Professional grade 3-speed transmission to modulate the ground speed to suit the type of work and the terrain.



The full bag indicator alerts the operator when the grass catcher needs emptying, thus eliminating constant stops to check the level and preventing spillage caused by overfilling.



Lawnmowers

Guide to selection

		HOME	COUNTRYSIDE	URBAN
	Electric	PR 35 PR 40 LR 44 LR 48		
	Battery-powered	LRi 40 LRi 44 LRi 48		
	COMFORT PLUS push-type		R 44 R 48	
CUTTING THE GARDEN LAWN	COMFORT PLUS self-propelled	Lf	R 44 R 48 R 53	
	ALLROAD PLUS 4 self-propelled	LR 48 LR 53		
	ALLROAD ALUMINIUM self-propelled	AR 48 AR 53		
	ALUIMINIUM PRO self-propelled		AR 53	
	MR 55 self-propelled professional		MR 55	

efco"

Electric Lawnmowers

Maintenance of the open spaces around your home calls for versatile and practical tools, able to provide durable service and withstand prolonged use over time. The electric lawnmowers are ideal for looking after small and medium size areas. These mowers work efficiently in gardens and grassed areas, allowing simple, functional and low noise grass cutting. Unlike petrol engine models, electric lawnmowers provide a threefold advantage: no need for top-ups, zero pollutant emissions and major reduction in noise levels.



Independent cutting height adjustment on each wheel.



Blade operated by a practical lever on the handlebars.



The aluminium deck imparts greater strength and ruggedness to this model.



Street 300 m ²	S50 m ²	600-800 m ²	700-800 m ²
PR 35 S	PR 40 S	LR 44 PE COMFORT	PLUS LR 48 PE COMFORT PLU

ABS	ABS	steel	steel
1.1 kW	1.3 kW	1.5 kW	1.6 kW
33 cm	38 cm	41 cm	46 cm
push-type	push-type	push-type	push-type
independent	independent	independent	independent
20-36-52 mm	28-44-60 mm	from 28 to 75 mm	from 28 to 75 mm
25 L	40 L	60 L	60 L
not available/not available	not available/not available	not available/not available	not available/not available
12.2 kg	15.0 kg	21.0 kg	24.0 kg
	1.1 kW 33 cm push-type independent 20-36-52 mm 25 L not available/not available	1.1 kW1.3 kW33 cm38 cmpush-typepush-typeindependentindependent20-36-52 mm28-44-60 mm25 L40 Lnot available/not availablenot available/not available	1.1 kW1.3 kW1.5 kW33 cm38 cm41 cmpush-typepush-typepush-typeindependentindependentindependent20-36-52 mm28-44-60 mmfrom 28 to 75 mm25 L40 L60 Lnot available/not availablenot available/not available



Battery-powered Lawnmowers

The transition to battery power offers significant benefits even for lawnmowers, including results that rival classic petrol engine machines. With these machines (of which **LRi 44** and **LRi 48** are also available in a self-propelled version), mowing duties benefit from ease of use, reduced noise levels and the complete elimination of exhaust gas. Forget about having to empty the fuel tank to prepare for winter storage, replace the spark plug, clean the air filter, or worry about stored fuel-oil mixture deteriorating: all this is no more than a distant memory with battery-powered motors, without any compromise in performance. The **LRi 44** and **LRi 48** are both equipped with a double battery housing, making it possible to extend running time with up to two 5 Ah batteries, sufficient for mowing larger areas. Both machines feature a steel deck, centralised cutting height adjustment controls, generously sized grass catcher and, for **LRi 48** models, a 4-in-1 cutting function, allowing for cutting without grass collection, with mulching system or side discharge. Model **LRi 40 P** is suitable for small gardens thanks to its compact plastic deck and maneuverability.



	< 300 m ² Plus	< 700 m²	< 500 m²		
	LRi 40 P***	LRi 44 P	LRi 44 T***	LRi 48 P	LRi 48 T
Motor type	Brushless	Brushless	Brushless	Brushless	Brushless
Voltage	40 V	40 V	40 V	40 V	40 V
Max no. of batteries	up to 1	up to 2	up to 2	up to 2	up to 2
Operating batteries	Bi 2,5 EF / Bi 5,0 EF	Bi 2,5 EF / Bi 5,0 EF	Bi 5,0 EF	Bi 5,0 EF	Bi 5,0 EF
Deck material	polypropylene	steel	steel	steel	steel
Propulsion	push-type	push-type	self-propelled	push-type	self-propelled
Cutting diameter	37 cm	41 cm	41 cm	46 cm	46 cm
Cutting height	from 18 to 60 mm	from 28 to 75 mm	from 28 to 75 mm	from 28 to 75 mm	from 28 to 75 mm
Grass catcher capacity	40 L	70 L	70 L	70 L	70 L
Mulching/Side-discharge	not available/not available	not available/not available	not available/not available	standard/standard	standard/standard
Mowing surface area up to (*)	150 m² (1x2.5 Ah) 300 m² (1x5.0 Ah)	175 m² (1x2.5 Ah) 350 m² (2x2.5 Ah) 350 m² (1x5.0 Ah) 700 m² (2x5.0 Ah)	250 m² (1x5.0 Ah) 500 m² (2x5.0 Ah)	250 m² (1x5.0 Ah) 500 m² (2x5.0 Ah)	250 m² (1x5.0 Ah) 500 m² (2x5.0 Ah)
Weight without batteries	13 kg	23 kg	25 kg	27 kg	29 kg
Charging time with CRG	110' (2.5 Ah) / 220' (5.0 Ah)	110' (2.5 Ah) / 220' (5.0 Ah)	220' (5.0 Ah)	220' (5.0 Ah)	220' (5.0 Ah)
Charging time with FAST CRG	50' (2.5 Ah) / 70' (5.0 Ah)	50' (2.5 Ah) / 70' (5.0 Ah)	70' (5.0 Ah)	70' (5.0 Ah)	70' (5.0 Ah)

(*) Cutting performance depends on several factors including: garden shape, surface characteristics (length, grass moisture), ground speed, type of cut (collection, mulching or side discharge)

*** Available from spring 2021

efco"

COMFORT PLUS push-type Lawnmowers

Push-type lawnmowers are an excellent solution for home users dealing with maintenance of grassed areas no larger than 1,400 m² in size. The **COMFORT PLUS** series of lawnmowers was developed with special attention focused on ergonomics and functional styling. The steel deck imparts greater strength and ruggedness to this model.



The steel deck imparts greater strength and ruggedness to this model.



EMAK and Briggs & Stratton 4-stroke engines, designed using advanced technology that guarantees easy starting, optimum performance, reliability and a long working life.



Independent cutting height adjustment on each wheel.



The mulching blade supplied as standard and the streamlined deck ensure optimal cutting efficiency and perfect feed to the grass catcher.





Kilome 800-1000 m

LR 44 PB COMFORT PLUS

Deck	steel	steel		
Displacement	139 cm ³	125 cm ³		
Engine make/model	Emak K 605 OHV	Briggs & Stratton 450E OHV series		
Cutting width	41 cm	41 cm		
Propulsion	push-type	push-type		
Cutting adjustment	independent	independent		
Cutting height	from 28 to 75 mm	from 28 to 75 mm		
Grass box capacity	70 L	70 L		
Mulching/Side discharge	not available/not available	not available/not available		
Weight	24.0 kg	23.4 kg		

efco[®]

COMFORT PLUS push-type Lawnmowers



Strong and versatile 70 L capacity plastic and fabric grass catcher (assembled without tools) with full-bag indicator.



Innovative design wheels mounted on bearings ensure smooth movement of the machine.



Optional mulching kit: the grass clippings are broken down into fine particles and released back onto the turf to keep the lawn clean and uniform after each cut.

LR 48/66110127R





1000-1400 m²

LR 48 PBQ COMFORT PLUS

Deck	steel	steel
Displacement	139 cm ³	140 cm ³
Engine make/model	Emak K 605 OHV	Briggs & Stratton 550E OHV series
Cutting width	46 cm	46 cm
Propulsion	push-type	push-type
Cutting adjustment	independent	independent
Cutting height	from 28 to 75 mm	from 28 to 75 mm
Grass box capacity	70 L	70 L
Mulching/Side discharge	optional/not available	optional/not available
Weight	25.4 kg	24.4 kg



COMFORT PLUS self-propelled Lawnmowers

Self-propelled lawnmowers are the most suitable option for working on sloping lawns with overgrown areas. The main characteristic of self-propelled lawnmowers is the coupling between the wheels and the engine or motor. Thanks to this solution, the machine is accompanied rather than pushed and cutting performance is optimised. The **COMFORT PLUS** series, with single speed propulsion system, is the ideal solution for larger areas and for uneven or gently sloping ground. Also available: **TKE** models with battery starting for smooth and effortless start-up.



The steel deck imparts greater strength and ruggedness to this model.



Rugged and ergonomic plastic levers completely embracing the handlebar ensure a comfortable and positive grip.



The mulching blade supplied as standard and the streamlined deck ensure optimal cutting efficiency and perfect feed to the grass catcher.



Strong and versatile 70 L capacity plastic and fabric grass catcher (assembled without tools) with full-bag indicator.



LR 44 TK COMFORT PLUS

LR 48 TK COMFORT

Deck	steel	steel		
Deck	SLEEL	Steel		
Displacement	139 cm ³	139 cm ³		
Engine make/model	Emak K 605 OHV	Emak K 605 OHV		
Cutting width	41 cm	46 cm		
Propulsion (speed)	self-propelled (3.6 km/h)	self-propelled (3.6 km/h)		
Cutting adjustment	central	central		
Cutting height	from 28 to 75 mm	from 28 to 75 mm		
Grass box capacity	70 L	70 L		
Mulching/Side discharge	not available/not available	optional/not available		
Weight	28.3 kg	30.4 kg		



COMFORT PLUS self-propelled Lawnmowers



Practical, lever-operated cutting height adjustment system.



Innovative design wheels mounted on bearings ensure smooth movement of the machine.



Optional mulching kit: the grass clippings are broken down into fine particles and released back onto the turf to keep the lawn clean and uniform after each cut.

LR 48/66110127R



LR 48 TKE COMFORT PLUS LR 48 TBQ COMFORT PLUS LR 48 TBX COMFORT PLUS

Deck	steel	steel	steel
Displacement	166 cm ³	140 cm ³	150 cm ³
Engine make/model	Emak K 655i OHV battery powered electric starting	Briggs & Stratton 550E OHV series	Briggs & Stratton 625EXi OHV series
Cutting width	46 cm	46 cm	46 cm
Propulsion (speed)	self-propelled (3.6 km/h)	self-propelled (3.6 Km/h)	self-propelled (3.6 Km/h)
Cutting adjustment	central	central	central
Cutting height	from 28 to 75 mm	from 28 to 75 mm	from 28 to 75 mm
Grass box capacity	70 L	70 L	70 L
Mulching/Side discharge	optional/not available	optional/not available	optional/not available
Weight	31.5 kg	28.4 kg	30.6 kg

efco"

COMFORT PLUS self-propelled Lawnmowers



TKE models with Emak engine and rechargeable battery-powered electric starting ensure effortless starting every time. The engine is also equipped with recoil starter.



Optional mulching kit: the grass clippings are broken down into fine particles and released back onto the turf to keep the lawn clean and uniform after each cut.





LR 53 TK COMFORT PLUS LR 53 TKE COMFORT PLUS LR 53 TBX COMFORT PLUS

Deck	steel	steel	steel
Displacement	166 cm ³	166 cm ³	150 cm ³
Engine make/model	Emak K 655 OHV	Emak K 655i OHV battery powered electric starting	Briggs & Stratton 625EX OHV series
Cutting width	51 cm	51 cm	51 cm
Propulsion (speed)	self-propelled (3.6 Km/h)	self-propelled (3.6 Km/h)	self-propelled (3.6 Km/h)
Cutting adjustment	central	central	central
Cutting height	from 28 to 75 mm	from 28 to 75 mm	from 28 to 75 mm
Grass box capacity	70 L	70 L	70 L
Mulching/Side discharge	optional/not available	optional/not available	optional/not available
Weight	31.8 kg	32.9 kg	31.6 kg



ALLROAD PLUS 4 self-propelled Lawnmowers

In addition to rear pick-up mode, the **ALLROAD PLUS 4** series includes mulching operation and side discharge as part of the standard package. The single-speed propulsion system or propulsion with variable speed drive (model **VK**) combined with the large size of the wheels, make for smoother progress, even over uneven ground. Also available: **TBXE** and **TKE** models with battery starting for smooth and effortless start-up.



The steel deck imparts greater strength and ruggedness to this model.



Large size wheels (280 mm rear and 200 mm front) with ball bearings for smoother movement and optimal traction on all types of terrain.



"4-cutting device": cutting system that includes mulching, collection and side discharge as standard, with deflector for rear discharge.



Mulching kit as standard: the grass clippings are broken down into fine particles and released back onto the turf to keep the lawn clean and uniform after each cut.

LR 48/66110127R



(1400-1800 m²)

1400-1800 m² **2iK-GO**

LR 48 TKE ALLROAD PLUS 4

Deck	steel	steel
Displacement	166 cm ³	166 cm ³
Engine make/model	Emak K 655 OHV	Emak K 655i OHV battery powered electric starting
Cutting width	46 cm	46 cm
Propulsion (speed)	self-propelled (3.6 Km/h)	self-propelled (3.6 Km/h)
Cutting adjustment	central	central
Cutting height	from 28 to 75 mm	from 28 to 75 mm
Grass box capacity	70 L	70 L
Mulching/Side discharge	standard/standard	standard/standard
Weight	36.0 kg	36.0 kg

LR 48 TK ALLROAD PLUS 4

efco"

ALLROAD PLUS 4 self-propelled Lawnmowers



TBXE models with Briggs & Stratton engine and rechargeable batterypowered electric starting ensure effortless starting every time.



Mulching kit as standard: the grass clippings are broken down into fine particles and released back onto the turf to keep the lawn clean and uniform after each cut.

LR 48/66110127R



			1
Deck	steel	steel	steel
Displacement	163 cm ³	196 cm ³	150 cm ³
Engine make/model	Briggs & Stratton 675 iS OHV series battery powered electric starting	Emak K 805 OHV	Briggs & Stratton 625EX OHV series
Cutting width	46 cm	51 cm	51 cm
Propulsion (speed)	self-propelled (3.6 Km/h)	self-propelled (3.6 Km/h)	self-propelled (3.6 Km/h)
Cutting adjustment	central	central	central
Cutting height	from 28 to 75 mm	from 28 to 75 mm	from 28 to 75 mm
Grass box capacity	70 L	70 L	70 L
Mulching/Side discharge	standard/standard	standard/standard	standard/standard
Weight	36.0 kg	37.4 kg	34.4 kg

LR 48 TBXE ALLROAD PLUS 4 LR 53 TK ALLROAD PLUS 4 LR 53 TBX ALLROAD PLUS 4



ALLROAD PLUS 4 self-propelled Lawnmowers



Model **VK** is equipped with stepless traction control so that ground speed can be adapted continuously to match the needs of the job.





LR 53 TBXE ALLROAD PLUS 4 LR 53 THX ALLROAD PLUS 4 LR 53 VK ALLROAD PLUS 4

Deck	steel	steel	steel
Displacement	163 cm ³	166 cm ³	196 cm ³
Engine make/model	Briggs & Stratton 675 iS OHV series battery powered electric starting	Honda GCVx 170 OHV	Emak K 805 OHV
Cutting width	51 cm	51 cm	51 cm
Propulsion (speed)	self-propelled (3.6 Km/h)	self-propelled (3.6 Km/h)	propulsion with variable speed control (from 2.5 to 4.5 km/h)
Cutting adjustment	central	central	central
Cutting height	from 28 to 75 mm	from 28 to 75 mm	from 28 to 75 mm
Grass box capacity	70 L	70 L	70 L
Mulching/Side discharge	standard/standard	standard/standard	standard/standard
Weight	37.0 kg	34.0 kg	38.6 kg

efco"

ALLROAD ALUMINIUM self-propelled Lawnmowers

The **ALLROAD ALUMINIUM** models are a paradigm of ruggedness: with their 46 or 51 cm deck in 4 mm gauge diecast aluminium, the structure is designed to withstand impact and corrosion. The high capacity mulching blade and the streamlined shape of the deck assure optimal cutting performance and perfect bag filling, while the wheels with shielded ball bearings allow the machine to progress smoothly over all types of terrain.



4 mm gauge diecast aluminium deck: ensures low weight with high strength and excellent corrosion resistance.



Large size IMPACT series wheels (Ø 280 mm rear and Ø 200 mm front) with shielded ball bearings: guarantee of smoother movement and optimal traction on all types of terrain.



Mulching kit as standard: the grass clippings are broken down into fine particles and released back onto the turf to keep the lawn clean and uniform after each cut.



AR 48 TK ALLROAD ALUMINIUM AR 53 TK ALLROAD ALUMINIUM AR 53 TBX ALLROAD ALUMINIUM

Deck	aluminium	aluminium	aluminium
Displacement	166 cm ³	196 cm ³	163 cm ³
Engine make/model	Emak K 655 OHV	Emak K 805 OHV	Briggs & Stratton 675EXi OHV series
Cutting width	46 cm	51 cm	51 cm
Propulsion (speed)	self-propelled (3.6 km/h)	self-propelled (3.6 km/h)	self-propelled (3.6 km/h)
Cutting adjustment	central	central	central
Cutting height	from 28 to 75 mm	from 28 to 75 mm	from 28 to 75 mm
Grass box capacity	80 L	80 L	80 L
Mulching/Side discharge	standard/not available	standard/not available	standard/not available
Weight	41.5 kg	42.6 kg	40.9 kg



ALLROAD ALUMINIUM self-propelled Lawnmowers



The **TBXE** model with Briggs & Stratton engine is equipped with an electric starter with rechargeable battery for effortless starting every time.



Model **VBD** is equipped with stepless traction control so that ground speed can be adapted continuously to match the needs of the job.



Centralised cutting height adjustment device controlled by a rugged and ergonomic handle: offers 5 different height positions that can be selected easily and effortlessly from a minimum of 28 mm to a maximum of 75 mm.



Deck	aluminium	aluminium	aluminium
Displacement	163 cm ³	161 cm ³	166 cm ³
Engine make/model	Briggs & Stratton 675iS OHV series electric starting	Briggs & Stratton 750EX OHV series	Honda GCVx 170 OHV
Cutting width	51 cm	51 cm	51 cm
Propulsion (speed)	self-propelled (3.6 km/h)	self-propelled, variable speed drive (from 2.5 to 4.5 km/h)	self-propelled (3.6 km/h)
Cutting adjustment	central	central	central
Cutting height	from 28 to 75 mm	from 28 to 75 mm	from 28 to 75 mm
Grass box capacity	80 L	80 L	80 L
Mulching/Side discharge	standard/not available	standard/not available	standard/not available
Weight	42.5 kg	45.5 kg	41.6 kg



ALUMINIUM PRO self-propelled Lawnmowers

These machines are ideal for large size spaces of more than 2,000 m², also for continuous use; they ensure unvarying quality standards through time thanks to their technical solutions including the steel transmission, aluminium wheels and reinforced deck. The ergonomic two-piece handlebar allows easy manoeuvring of the mower. The cutting height adjustment system (handy knob in an easily accessible central position) and the plastic and fabric grass catcher (with full bag indicator) are just two of the solutions adopted for the maximum operator comfort.



4 mm gauge diecast aluminium deck: ensures low weight with high strength and excellent corrosion resistance.



Front bumper with integrated carry handle: increases the level of protection against accidental impact.



Large diameter aluminium wheels (208 mm front, 235 mm rear) with ball bearings and replaceable tyres.



Mulching kit as standard: the grass clippings are broken down into fine particles and released back onto the turf to keep the lawn clean and uniform after each cut.

AR 53/66060372R



AR 53 TK ALUMINIUM PRO

AR 53 VBD ALUMINIUM PRO

Deck	aluminium	aluminium
Displacement	196 cm ³	161 cm ³
Engine make/model	Emak K 805 OHV	Briggs & Stratton 750EX OHV series
Cutting width	51 cm	51 cm
Propulsion (speed)	self-propelled (3.4 Km/h)	self-propelled, variable speed drive (from 2.5 to 4.5 km/h)
Cutting adjustment	central	central
Cutting height	from 30 to 70 mm	from 30 to 70 mm
Grass box capacity	80 L	80 L
Mulching/Side discharge	standard/not available	standard/not available
Weight	50.1 kg	49.4 kg

[] efco'

MR 55 self-propelled professional Lawnmowers

Extremely rugged and with high load capacity, even on wet grass, these models offer all the features required by groundcare professionals (professional-grade aluminium transmission, 80 I grass catcher and large diameter aluminium wheels). Ideal for large areas (exceeding 2,300 m²) and continuous or intensive use, these models offer exceptional reliability and consistently first-rate performance over time.



Generously sized protections at the front and sides of the aluminium deck.



Centralised cutting height adjustment by means of a practical lever with preset positions.



Optional mulching kit: the grass clippings are broken down into fine particles and released back onto the turf to keep the lawn clean and uniform after each cut (bade + blade hub + plug).

MR 55/8203502AR



Deck	aluminium	aluminium	aluminium
Displacement	161 cm ³	190 cm ³	163 cm ³
Engine make/model	Briggs & Stratton 750EX OHV series	Briggs & Stratton 850PXi OHV series	Honda GXV 160 OHV
Cutting width	53 cm	53 cm	53 cm
Propulsion (speed)	self-propelled (3.6 Km/h)	3 speeds (1ª: 2.2 – 2ª: 3.6 – 3ª: 4.5 Km/h)	3 speeds (1ª: 2.2 – 2ª: 3.6 – 3ª: 4.5 Km/h)
Cutting adjustment	central	central	central
Cutting height	from 20 to 75 mm	from 20 to 75 mm	from 20 to 75 mm
Grass box capacity	80 L	80 L	80 L
Mulching/Side discharge	optional/not available	optional/not available	optional/not available
Weight	53.3 kg	51.3 kg	63.3 kg



Healthy soil that breathes and is nourished: for the flourishing development of our lawns.

Technology and comfort

Designed and engineered for demanding home users, as well as professional gardeners and groundskeepers, these are the ideal machines for freeing turf of moss and thatch. Lawns should be scarified at least twice during the season, as this will allow the soil to breathe and enable moisture, air and nutrients to reach the roots of the grass, favouring steady and healthy growth.





Sturdy hardened steel spikes (floating on the **SCA 50 H** model), ideal even for the hardest terrain.



Glides perfectly over any surface thanks to the sturdy wheels mounted on bearings (metal bearings on the **SCA 50 H** model).



Reinforced steel deck, designed to withstand even the harshest of conditions.



Height adjustment system with memory enables the machine to be set down quickly at the same height when repositioned.



Fold-down handlebar released by a handy lever, designed to save space during storage.



EURO 5 engines with low environmental impact: compliant with the most stringent anti-pollution regulations.



Scarifiers

Guide to selection

		HOME	COUNTRYSIDE	URBAN
	For home use	SCA 38 R		
SCARIFYING THE LAWN	Professional		SCA	50 H

efco'

Scarifiers for home use

Practical and manoeuvrable scarifier for home use in gardens of up to 1000 m²; the ideal tool for use with lawnmowers for turf scarification in preparation for early-season grass cutting, it gets rid of weed, moss and thatch and provides better aeration of the lawn. Also useful prior to grass seeding and fertilisation, enabling better penetration of the soil.



Foldable handlebar to reduce footprint during storage.



Practical working depth adjustment lever. Located on the side of the handlebar, it enables quick and easy adjustment while using the machine.



Rotor comprising 15 fixed blades.



SCA 38 R

Deck	steel
Displacement	179 cm ³ (4.7 HP)
Engine	Rato R 180
Working width	38 cm
Blades	15, fixed
Wheels	diameter 200 mm, plastic
Working depth	0-22 mm, adjustable with memory
Dimensions	130x59x109 cm
Weight	35 kg



Professional scarifiers


Lawn scarifiers of rugged construction equipped with powerful engines, designed to tackle even the most stubborn of soils with complete confidence. Regular scarifying and mowing will ensure lawns stay lush, green and healthy.



Working depth adjustment spring. Always maintains the preset position.



Metal wheels with ball bearings.



Rotor with 28 floating blades mounted on ball bearings and grease nipple system.



SCA 50 H

Deck	steel
Displacement	163 cm ³ (5.0 HP)
Engine	Honda GP 160 OHV
Working width	50 cm
Blades	28, floating
Wheels	diameter 210-250 mm, metal with bearings
Working depth	0-15 mm, adjustable with memory
Dimensions	120x82x102 cm
Weight	65 kg



All the power you need to tackle overgrown areas and woodland undergrowth, powerful cutting with no half measures.

Technology and comfort

Efco wheeled brushcutters and shredders guarantee exceptional cutting quality, including when tackling dense and thick-stemmed vegetation or medium diameter brushwood. Typified by high strength and cutting power, as well as superior operator comfort, these machines ensure that professional jobs of this kind can be completed swiftly and efficiently.



The cutting unit rotor, mounted on reinforced and shielded bearings, ensures the entire assembly is balanced and resistant to impact.



Ergonomic control levers (wheel lock release, brakes and gears) neatly arranged within easy reach.



Reinforced steel cutting decks, with large discharge area for release of cut material.



Large size rear wheels ensure smooth progress even in the presence of depressions and irregularities in the terrain.



Reinforced blade for effective cutting action even on thicker vegetation, brambles or undergrowth.



Easy cutting height adjustment by means of a worm screw lever.





Wheeled brushcutters/Shredders

Guide to selection

		-	HOME	COUNTRYSIDE	WOODLAND	URBAN
TRIMMING AND MOWING GRASS, WEEDS, INVASIVE VEGETATION		For home use	DEB 517			
	Wheeled brushcutters	For intensive use		DEB 518		DEB 518
		Professional		DEB 5158 DEB 528		
	Shredders	Professional		DR 65 DR 80		

efco'

Wheeled brushcutters for home use

Compact and manoeuvrable, this model is the ideal workmate for demanding home users and smallholders who need to clear small to medium-sized areas infested with weeds, scrub or other types of invasive vegetation.





Large rear wheels with differential effect.

Sturdy side discharge in steel.



Removable and pivoting front wheel.





DEB 517

steel	
173 cm ³ (4.3 HP)	
RATO RV 170	
1 forward speed	
2.8 km/h	
51 cm	
diameter 200-420 mm with single front wheel in plastic	
centralised, 4 positions (adjustable from handgrip)	
55-70-90-110 mm	
52 kg	



Wheeled brushcutters for intensive use

Characterised by high strength and, at the same time, compact and manoeuvrable, these models are the ideal workmates for smallholders who need to clear medium-sized areas infested with weeds, scrubs or other invasive vegetation.



Cutting height adjustment through 4 positions, quick and convenient thanks to its positioning.



High-performance cutting system, suitable for any type of grass or scrub.



Double lockable front wheel, offers stability and strength even on uneven surfaces.





DEB 518

Deck	steel
Displacement	190 cm ³ (5.4 HP)
Engine	YAMAHA MA 190
Gear speeds	1 forward speed
Speed	2.8 km/h
Cutting width	51 cm
Wheels	diameter 200-420 mm with double front wheel in plastic
Cutting height adjustment	centralised, 4 positions (adjustable from handgrip)
Cutting height	55-70-90-110 mm
Weight	54 kg

efco'

Professional wheeled brushcutters

Powerful professional models, designed for produce growers with heavy and constant workloads to manage. These machines are also ideal for landscaping contractors working on dense vegetation, with release of green waste to the ground.



Handlebar with vertical and horizontal adjustment using the handlebar-mounted lever.



Variable gear shift system (DEB 5158).



Cutting deck with front opening to help tackle scrub and tall vegetation (**DEB** 528).



DEB 5158 DEB 528 Deck steel steel Displacement 190 cm3 (5.4 HP) 225 cm3 (5.3 HP) YAMAHA MA 190 RATO RV 225 Engine 7 variable speeds Gear speeds 2 forward speeds - 1 reverse Speed 2 – 4.2 km/h 2.6 - 3.3 km/h in forward drive Cutting width 51 cm 52 cm diameter 200-370 mm with single front wheel in metal 3.50x6" tyred wheels with anti-puncture liquid Wheels Cutting height adjustment centralised, 4 positions (adjustable from handgrip) 2 positions, adjustable by means of spacers Cutting height 55-70-90-110 mm 52-75 mm Weight 62 kg 75 kg



Professional shredders

Professional flail mowers are designed for professional and intensive work on grass, shoots, twigs and low vegetation, scrub and stubble. These machines are ideal for heavy-duty applications that are beyond the reach of conventional mowers, such as clearing of overgrown areas, roadside verges, steep slopes, brambles and undergrowth. The professional cutting unit with 38/46 Y-shaped flails offers exceptional cutting quality, while the pivoting and lockable front wheels, fitted on model **DR 80 HR11**, make it possible to maintain the required cutting trajectory also when working in the proximity of steeply sloping terrain. Technology proceeds hand in hand with ergonomics: these models have comfortable handlebars with height and lateral adjustment, and the wheel release, brakes and gearbox control levers all grouped together and within easy reach.



Independent steering clutches on the driving wheels with wheel locking function, making the machine extremely easy to manoeuvre.



The handlebars have 4 vertical adjustment positions and 5 horizontal adjustment positions.



Rotor with powerful and sturdy 'Y' shaped knives to cut and shred grass and clippings efficiently with no risk of impact or damage.



The gear selection lever on the handlebar is simple to operate.



Displacement	302 cm ³	389 cm ³	389 cm ³
Engine make/model	Emak K 1100 H	Honda GX 340	Honda GX 340
Cutting width	65 cm - 38 blades	65 cm - 38 blades	80 cm - 46 blades
Transmission	3 forward speeds + reverse	3 forward speeds + reverse	3 forward speeds + reverse
Cutting height adjustment	centralised (20 - 80 mm)	centralised (20 - 80 mm)	centralised (20 - 80 mm)
Handlebar adjustment	4 height settings + 5 width settings	4 height settings + 5 width settings	4 height settings + 5 width settings
Wheels	2 + 2 pivoting with brake	2 + 2 pivoting with brake	2 + 2 pivoting with brake
Speed	1 st : 1.2 - 2 nd : 2.2 - 3 rd : 3.4 Rev: 2.2 Km/h	1 st : 1.2 - 2 nd : 2.2 - 3 rd : 3.4 Rev: 2.2 Km/h	1 st : 1.2 - 2 nd : 2.2 - 3 rd : 3.4 Rev: 2.2 Km/h
Dimensions	1657x1092x814 mm	1657x1092x814 mm	1657x1092x964 mm
Weight	160 kg	173.5 kg	175 kg



Tackle any lawn with comfort and power at the wheel of an **Efco** garden tractor.

Technology and comfort

A garden tractor is an invaluable helpmate for the management of large size gardens, grounds and public spaces. In situations of this type, the use of an agile and powerful garden tractor can make all the difference. Rugged and exceptionally manoeuvrable, **Efco** garden tractors are equipped with agile steering systems that allow them to negotiate even the tightest turns. The ease of manoeuvring in the proximity of trees and shrubs makes for greater precision and speed for lawn finishing operations. The **Efco** models are designed to adapt their progress to match the type of terrain. The hydrostatic transmission system means that direction of travel and speed can be controlled with a single pedal, without having to stop the machine. The engine – a decisive factor in relation to the tractive power of the machines and the cutters rotation system – comes in different power ratings for different models to ensure users can always find the right machine for the size of the garden or park to be managed.





"4-cutting device": versatile cutting system that includes mulching, collection and side discharge as standard, with deflector for rear discharge.



The electromagnetic clutch engages quickly and quietly by way of a handy dash-mounted button.



New side-discharge lawn tractors with speed controlled by means of a double pedal that acts directly on the hydrostatic transmission. This solution allows reversal of the direction of travel and precise speed control during operation.



The LCD display provides quick and intuitive consultation of the main information of the garden tractor, including working hours, battery voltage, and fuel level.



Front axle cast in steel to withstand even the heaviest of duties and resist accidental impact.



Mulch/collect "Change over" system: using a handy lever, the operator can close off the collection duct and switch automatically to mulching mode, without stopping.



Garden Tractors

Guide to selection

		URBAN	HOME	COUNTRYSIDE	WOODLAND
	Rider		zı	EPHYR	
	Side-discharge		EF 98 L EF 108 L		
CUTTING THE LAWN GRASS ON A LARGE SCALE	Rear-discharge		EF 84 EF 92 EF 93 EF 103 EF 106 EF 123		
	Professional all-terrain			TUAREO	3 92 EVO



Rider Mowers

Rider mowers are designed to manage small and medium sized lawns of up to 4,000 m². Small and compact, with engine power of up to 13 HP, the rider mowers are designed to move with ease and precision around gardens with a large number of trees, bushes and other obstacles. Several models are convertible for mulching operation, while the 4-cutting device model can be set up for side clippings discharge by fitting a deflector, supplied as standard. Rider mowers offer a comfortable and safe driving experience in all situations and on all types of terrain.



Practical cutting height adjustment with a conveniently positioned lever, with a graduated scale to show the cutting height at a glance.



The telescopic bag emptying lever positioned within easy reach of the driver's seat allows the operator to tip and empty the full bag effortlessly and without twisting the body.



The electromagnetic clutch is engaged quickly and quietly by way of a handy dash-mounted button.



The garden tractor can be stored in a vertical position over winter to save space.





Side-discharge Garden Tractors

Side-discharge garden tractors are ideal for areas of up to 8,000 m². These models feature hydrostatic transmission for smooth travel and easily accessible controls conveniently located on the dashboard. Thanks to an easy-to-install kit, certain models can be converted for mulching mode operation: the mulching system keeps the clippings circulating under the deck for longer, reducing them to a fine particulate so they can be returned directly to the terrain where they constitute a valuable nutrient for the lawn.



Practical cutting height adjustment with a conveniently positioned lever, with a graduated scale to show the cutting height, selected from among 7 positions.



The electromagnetic clutch is engaged quickly and quietly by way of a handy dash-mounted button.



The quick-fit "Deck Wash System" connector on the mowing deck makes it possible to direct water inside the deck for quick and easy cleaning of the cutting mechanism.



		Columna and a second se
Only available in certain markets	EF 98 L/14,5 K	EF 108 L/16 K
Displacement	432 cm ³	452 cm ³
Engine make/model	Emak K 1450 AVD	Emak K 1600 AVD
Cutting width	98 cm	108 cm
Cutting height	30-80 mm, 7 positions	30-80 mm, 7 positions
Propulsion	hydrostatic	hydrostatic
Speed	from 0 to 8.8 Km/h forward from 0 to 3.8 Km/h reverse	from 0 to 8.8 Km/h forward from 0 to 3.8 Km/h reverse
Turning radius	70 cm	65 cm
Overall dimensions	172x119x106 cm	172x132x106 cm
Mulching/Side discharge	standard/standard	standard/standard
Weight	160 kg	171 kg

efco'

Rear-discharge Garden Tractors

Rear-discharge garden tractors are the synthesis of strength and reliability, with elevated cutting and load capacity. Designed to manage areas of up to 9,000 m², these machines are equipped with hydrostatic transmission and an electromagnetic clutch for cutter blades engagement; they can also be set up to operate in mulching mode. The **EF 84/14,5 K** rear-discharge garden tractor, with its 84 cm cutting width, is perfect for cutting with pick-up in smaller spaces. The entire range of rear-discharge garden tractors is designed to meet the needs of more demanding users seeking advanced mowing performance combined with unprecedented driving pleasure. They can be set up for grass collection, using the generously sized grass catcher (up to 320 litres), for rear-discharge onto the ground, or to chop the clippings into fine particles and return them to the lawn as a nutrient (mulching function).





The quick-fit "Deck Wash System" connector on the mowing deck makes it possible to direct water inside the deck for quick and easy cleaning of the cutting mechanism (84).

Generously sized front bumper in steel for high strength and resistance in the case of accidental impact.



efco'

Rear-discharge Garden Tractors



The towing hitch, fitted as standard, makes the machine even more versatile, allowing it to tow a trailer or lawn roller (93).



Generously sized front bumper in steel for high strength and resistance in the case of accidental impact.



The quick-fit "Deck Wash System" connector on the mowing deck makes it possible to direct water inside the deck for quick and easy cleaning of the cutting mechanism (103).



The towing hitch, fitted as standard, makes the machine even more versatile, allowing it to tow a trailer or lawn roller (103).



EF 93/16 K

Displacement	452 cm ³	452 cm ³
Engine make/model	Emak K 1600 AVD	Emak K 1600 AVD
Cutting width	92 cm	102 cm
Cutting height	25-80 mm, 7 positions	25-80 mm, 7 positions
Propulsion	hydrostatic	hydrostatic
Speed	from 0 to 8.8 km/h in forward drive from 0 to 3.8 km/h in reverse drive	from 0 to 8.8 km/h in forward drive from 0 to 3.8 km/h in reverse drive
Turning radius	80 cm	88 cm
Bag capacity	290 L	290 L
Overall dimensions	249x96x114 cm	249x105x114 cm
Mulching/Side discharge	standard/not available	standard/not available
Weight	198 kg	222 kg

efco"

Rear-discharge Garden Tractors





The quick-fit "Deck Wash System" connector on the mowing deck makes it possible to direct water inside the deck for quick and easy cleaning of the cutting mechanism (**103**).

The towing hitch, fitted as standard, makes the machine even more versatile, allowing it to tow a trailer or lawn roller (**103**).



EF 103/21

EF 106/22 H

Displacement	540 cm ³	656 cm ³
Engine make/model	B&S Intek 5210PX OHV series	B&S Professional V-Twin 7220PXi series
Cutting width	102 cm	102 cm
Cutting height	25-80 mm, 7 positions	30-95 mm, 7 positions
Propulsion	hydrostatic	hydrostatic
Speed	from 0 to 8.8 km/h in forward drive from 0 to 3.8 km/h in reverse drive	from 0 to 9.0 Km/h forward from 0 to 4.5 Km/h reverse
Turning radius	88 cm	40 cm
Bag capacity	290 L	320 L
Overall dimensions	249x105x114 cm	242x106x116 cm
Mulching/Side discharge	standard/not available	optional/not available
Weight	224 kg	278 kg

efco'

Rear-discharge Garden Tractors



The quick-fit "Deck Wash System" connector on the mowing deck makes it possible to direct water inside the deck for quick and easy cleaning of the cutting mechanism (**123**).



The towing hitch, fitted as standard, makes the machine even more versatile, allowing it to tow a trailer or lawn roller (**123**).



The LCD display assures quick and intuitive consultation of the main garden tractor information, including working hours, battery voltage, and fuel level (123).



Two-cylinder Briggs & Stratton engine to meet different operating requirements, with working areas of up to $9,000 \text{ m}^2$ (123).





EF 123/22 V

Displacement	656 cm ³
Engine make/model	B&S Professional V-Twin 7220PXi series
Cutting width	122 cm
Cutting height	30-90 mm, 7 positions
Propulsion	hydrostatic
Speed	from 0 to 8.8 Km/h forward from 0 to 4.5 Km/h reverse
Turning radius	90 cm
Bag capacity	320 L
Overall dimensions	242x105x107 cm
Mulching/Side discharge	standard/not available
Weight	231 kg

Professional all-terrain Garden Tractors

Rugged and reliable, professional all-terrain garden tractors are suitable for managing large size surface areas of up to 9,000 m². These machines are designed for clearing and tidying overgrown areas with thick vegetation and on uneven and sloping ground where pick-up is not required. These garden tractors are equipped with various devices to facilitate the work of the operator, such as the hydrostatic transmission controlled by a single pedal for travel direction and speed, the self-locking differential and the cutter drive electromagnetic clutch.



Self-locking differential for the maximum traction in all conditions of terrain and gradient.



The large tyre footprint and low centre of gravity combine to maximise stability of the machine, even on steeper gradients and when working alongside verges and ditches



Equipped as standard with roll bar, front and rear bumpers, side protections and seat belt to assure the maximum safety, even when tackling the most demanding situations.



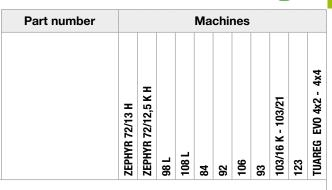
Halogen headlights and LED worklights ensure a good view of the cutting area, even in low light conditions.



in certain markets		
Displacement	570 cm ³ 708 cm ³	627 cm ³ 708 cm ³
Engine make/model	B&S Vanguard V-Twin Emak K 2400 AVD V-Twin	B&S Vanguard V-Twin Emak K 2400 AVD V-Twin
Cutting width	92 cm	92 cm
Cutting height	50-120 mm, 6 positions	50-120 mm, 6 positions
Propulsion	hydrostatic self-locking differential	hydrostatic 4 WD self-locking differential
Speed	from 0 to 8.5 Km/h in forward drive from 0 to 4.5 Km/h in reverse	from 0 to 9.0 Km/h in forward drive from 0 to 5.0 Km/h in reverse
Turning radius	65 cm	65 cm
Overall dimensions	231x101x151 cm	231x101x151 cm
Mulching/Side discharge	standard/not available	standard/not available
Weight	317 kg	350 kg



Accessories for Garden Tractors



Mulching kit

This kit serves to shred grass cuttings into very fine particles and distribute them around the base of the grass stems, leaving a perfectly clean lawn and ensuring a clean and uniform cut.

	68130438	•										
	68132062		0									
	68050016			•								
	68050017				•							
	68050003					•						
Mulching kit	68120005A											0
	68120008A							0				
	68120025						0					
	68050019								•			
	68120018									•		
	68050021										•	

Discharge deflectors

To discharge the grass cuttings onto the lawn surface when working.

L .		68130404	0	0						
T		68050006				0				
	Rear deflector	68120003					0			
		68050022						0	0	
		68050023								0
	Side deflector	68130591	•							
	Side discharge conversion kit	68132044A		0						

Steering wheel knob

Increases ergonomic comfort while driving the tractor or emptying the grass catcher, allowing the operator to steer the vehicle with just one hand.



Steering wheel knob

68130600

0



Accessories for Garden Tractors



Part number					Ма	chiı	nes				
	ZEPHYR 72/13 H	ZEPHYR 72/12,5 K H	98 L	108 L	84	92	106	93	103/16 K - 103/21	123	TUAREG EVO 4x2 - 4x4

Battery charger

To keep the battery in good working order during periods of disuse, ensuring the optimum charge level and longer lifetime.

	Battery charger	68130481	•	•	•	•	•	0	0	•	•	•	0
Towing kit Makes it possible to tow a small trailer.			-										
		68130458	•	0									
		68050004			0	0							
	Towing kit	68050005					0						
		68120007											0
		68050024								•	•		
Snow blade		68050025										•	

Snow blade


Extremely robust metallic blades, ideal for clearing snow from steps and pedestrian access ways.

1	Snow blade with	68120009A			0		0
	rubber edge	68120026		0			
	120 cm snow blade	68050027				0	
24.11		68120031			0		
241	Snow blade connection lange	68120015					0
TTAN		68120027		0			

• standard equipment o compatible tools



Accessories for Garden Tractors



106

93

84 92

123

98 L

Snow chains

For enhanced grip and traction when working on snow-covered terrain. Easy fitting and removal.

Snow chains for 20 x 10-8 wheels	68120014			0		
Snow chains for 18 x 8.50-8 wheels	68050026				0	

Trailer

Lightweight and durable, ideal for transporting grass cuttings, green waste or other material. Detachable steel frame with reinforced bar. Dimensions: 72 x 103 x 28 cm. Max load capacity approx. 230 kg.

Lawn roller	Trailer	68130005A	0	0	0	0	0	0	0	0	0	0	0
Lawn roller, perfect for soil compaction after	sowing.	68050010	0	0	0	0	0	0	0	0	0	0	0



Efco water pumps: readily accessible water power to irrigate the soil.

Technology and comfort

The complete range of **Efco** water pumps complies both with the needs of home users and with those of professionals, for use in agriculture and on building sites. Lightweight and practical but simultaneously rugged and exceptionally reliable through time, these units are designed for the irrigation of plants, vineyards and allotments or for emptying duties. **Efco** water pumps feature a high suction head to flow rate ratio for the utmost flexibility in all working conditions and optimal efficiency, also when located at a distance from water sources.





Thanks to its plastic body, the machine is extremely light.



Tough tubular steel frame facilitating transport of the machine and affording protection from accidental impact.

0							Ρ.
35 🛰	-		_				50
30 25	-			 			 4(
20		<u>.</u>	· · · ·	 			 30
15		-		 			 20
10	IP 30	000		PA 10	50		 10
5				-		-	0

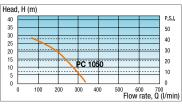
Self-priming water pumps: **Efco** models are characterised by an excellent Head/Flow Rate ratio.



Tough aluminium pump casing ensures maximum long-term durability.



Steel crankshaft and piston with 2 rings guarantee prolonged service life.



Non self-priming water pumps: **Efco** models are characterised by an excellent Head/Flow Rate ratio.



Water Pumps

Guide to selection

MP 3000					Total he	ad H (m)			
		1.5	3	5	10	15	20	25	30
	5	137	132	128	124	108	98	72	57
	20	108	104	100	89	76	63	57	41
Total length of pipeline	50	82	79	76	67	58	46	33	12
Ø 25 mm	100	62	60	57	50	43	34	25	10
	200	46	44	42	37	32	25	16	
	500	28	27	25	22	20	15		
	L (m)				Flow rate	Q (I/min)			
PA 1050					Total he	ad H (m)			
		1.5	3	5	10	15	20	25	30
	5	266	260	247	205	185	150	100	50
	20	240	230	220	195	167	132	85	45
Total length of pipeline	50	202	195	185	165	142	115	72	40
Ø 40 mm	100	170	162	157	140	118	98	70	37
	200	130	127	120	107	92	76	55	
	500	90	87	82	72	63	51	40	
	L (m)				Flow rate	Q (I/min)			
PC 1050					Total he	ad H (m)			
		1.5	3	5	10	15	20	25	30
	5	308	300	286	250	205	160	120	55
	20	270	260	250	220	185	150	100	53
Total length of pipeline	50	222	212	203	180	152	123	90	50
Ø 40 mm	100	177	171	165	148	125	102	78	40
~ 10 1111	200	137	130	125	110	98	80	58	
	500	90	88	82	75	65	52	40	
	L (m)				Flow rate	Q (I/min)			

efco'

Self-priming Water Pumps

Self-priming water pumps are ideal for irrigation of gardens and small crop cultivation areas. Compact, extremely lightweight and reliable, these machines provide running time of one hour with a full tank. Model **MP 3000** features significantly reduced noise levels and vibration thanks to the new engine configuration, with its lower speed operating setting. Reducer fittings kit, complete with seals to ensure optimal watertightness and high performance. The fittings allow easy connection between the pump and the most commonly used rubber hoses.











Water filter with 1" ½ fitting Optional curved fitting kit

341000102

1" fittings kit (as standard on **MP 3000**, **PA 1050**).

34000002R

. standard on MP 300 1050). 340000001R

Water filter with 1" fitting (as \emptyset 1" spiral hose, length 4m standard on **MP 3000**, **PA** (optional on **MP 3000**). **1050**).

340000031

1" ½ fittings kit (standard on **PA 1050**). Water filter with 1" ½ fit (standard on **PA 1050**).

341000016A

341000017

Optional curved fitting kit with 1" ½ to 1" reduction (standard on **PA 1050**).

<image>







Not self-priming Water Pumps

The non self-priming water pump is the optimal solution for handling high liquid flow rates, thanks also to its long operating time. This unit is equipped with a practical carry handle for easy transport and a solid tubular steel frame to protect it from accidental impact. The **PC 1050** non self-priming water pump is designed to provide lasting operation with reduced wear, thanks to the rugged pump body in aluminium and the ceramic mechanical seals. Reducer fittings kit, complete with seals to ensure optimal watertightness and high performance. The fittings allow easy connection between the pump and the most commonly used rubber hoses.





1" ½ fittings kit (as standard).

341000016A

Water filter with 1" ½ fitting and foot valve (as standard).

332000010R





PC 1050

Power	2.1 HP - 1.6 kW
Displacement	50.2 cm ³
Max. flow rate/Max. head	320 L/min/30 m
Suction Ø/Delivery Ø/Suction head	1.50"/38.1 mm/7.3 m
Pump type	centrifugal
Fuel tank capacity	1.10 L
Sound pressure/power level	88/100.8 dB(A)
Total dry weight	6.5 kg



Easy to handle, versatile and smart: high performance for your groundcare requirements.

Technology and comfort

The backpack mistblowers are a paradigm of ergonomics and efficiency, combining top performance and operator comfort. The controls located on the handle are perfectly accessible, the tanks are generously sized, and the aluminium fan is safe and efficient. The petrol engine guarantees reliability and a long working life, while the adjustable jet allows the machine to be adapted to suit the type of treatment to be performed and the type of vegetation involved.





The opening angle of the jet can be adjusted rapidly and conveniently without having to stop working, enabling treatment to be customised according to each individual type of vegetation.



The controls are readily accessible and the handle can be easily adjusted in accordance with the crops to be treated, also with a forward angle for the optimal wrist position when spraying with the tube positioned vertically.



The booster pump (supplied on request) increases the liquid throw to improve reach height.



The optional ULV kit allows optimal atomisation of the sprayed liquid to ensure targeted treatment, eliminating overspray and wastage of product.



Maximum user comfort thanks to the ergonomic harness and vibrationdamping system of the frame.



Easy-to-install powder kit affords numerous options for selection of the quantity delivered.



Backpack Mistblowers

Guide to selection

		COUNTRYSIDE	URBAN
DISINFESTING PLANTS, VINEYARDS, ORCHARDS	Backpack	AT 800 / / AT 900 / /	

efco"

Backpack Mistblowers

For treatment and pest control of crops, small plantations and nurseries. These machines can deliver liquids (such as fungicides and pesticides) or powders. The mistblowers have an ergonomic harness and frame mounted on a vibration-damping system for the maximum user comfort.



Access to the filter is extremely simple without using tools for ease of maintenance.



The booster pump keeps the solution of liquids in the tank thoroughly mixed, increasing and stabilising the delivery flow rate of the product. Model **AT 900/ AT 9000** is available also in a 'filling' version to fill the tank without having to remove the backmack



Fastening the shoulder straps directly to the tank on model **AT 900/AT 9000** has made it possible to lower the mistblower's centre of mass to minimise oscillation during movements.



AT 8000

AT 9000

Power	5.0 HP - 3.7 kW (SAE)	5.0 HP - 3.6 kW
Displacement	72.4 cm ³	77 cm ³
Max. air flow	16.0 m³/min	27 m³/min
Air speed	120 m/sec	105 m/sec
Liquid delivery rate	0.5 ÷ 3 L/min	0.1 ÷ 3.5 L/min
Liquid tank capacity	14 L	17 L
Sound pressure/power level	95.7/109.6 dB(A)	103/115 dB(A)
Lh/rh vibration level	< 2.5 m/s ²	< 2.5 m/s ²
Weight	12.5 kg	11.8 kg



Accessories for backpack Mistblowers



Part number	Mach	nines
	AT 800/AT 8000	AT 900/AT 9000

Dusting kit

Conversion kit for treatment based on microgranule chemical powder. Rather than entering into contact with the fan, the powder/ granules are conveyed directly into the blower tube.

During life	365200114	0	
Dusting kit	56062004		0

Diffusers kit

Allow the operator to direct or reduce the intensity of the liquid jet in accordance with application directions of the treatment liquids.

Double jet kit	365100062A	0	
Kit containing 3 diffusers	56062003		0

ULV kit

Provides optimal atomization of the sprayed liquid to ensure targeted treatment eliminating overspray and wastage of product.

	ULV kit	365200203A	0	
Carpo - man		56062005		0

Booster pump

The booster pump keeps the solution of liquids in the tank thoroughly mixed, increasing and stabilizing the delivery flow rate of the product. The booster and filler version allows the tank to be filled without obliging the operator to take off the backpack.

I.	Booster pump kit	365200273CR	0	
J	Booster pump kit	56062001		0
C 🛀	Booster and filler pump kit	56062002		0

Extension tubes kit

Extension tubes make it possible to change the blower tube terminal angle to adapt the jet for different treatment types.

	Extension tubes kit	56062006	0	
--	---------------------	----------	---	--



Rugged and reliable, **Efco** rotary tillers prepare the terrain for small and large-scale landscaping projects.

Technology and comfort

Efco rotary tillers are rugged and reliable, manoeuvrable and easy to use. Safe and made of materials capable of guaranteeing lasting strength, **Efco** rotary tillers are a valid aid for gardeners, smallholders and landscapers working on medium sized plots. For higher levels of comfort, certain models are equipped with handlebars with height adjustment to adapt to the operator's stature, and lateral adjustment for easier working alongside crop rows without having to walk over previously tilled ground. Several accessories can be fitted to the machine, including an adjustable furrower and steel or tyred wheels, making it a multipurpose tool for use in the allotment and in the garden.



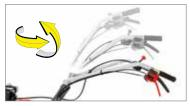
The chain guard is reinforced to withstand flying stones and accidental impact.



The front wheel is included for transport purposes, and can be raised when the machine engages the soil.



External gear selector, ergonomically designed and easily accessible.



The handlebars are fully adjustable: up and down, to adapt to the user's height and build, and sideways (offset), allowing the operator to walk alongside crops without treading on the freshly turned soil.



Towing hitch.



Oil-bath gear drive for high mechanical strength and reduced maintenance.



Rotary Tillers

Guide to selection

		HOME	COUNTRYSIDE
	Compact	M	Z 2055
SOWING AND CULTIVATING	Medium power		Z 2075 Z 2098

efco'

Compact Rotary Tillers

Ideal for home users who need to prepare vegetable gardens and flower beds for seeding, this model offers an excellent combination of manageability and user-friendliness.



Rear wheel for easy transportation of the machine.



Speed regulator with integrated on-off system and control lever located within easy reach.



46cm rotor with three elements on each side, reducible to 32-22 cm.



Scarifier.

69209018



MZ 2055 K

Engine make/model	Emak K 300 H OHV
Displacement	80 cm ³
Gearbox	1 forward speed
Rotor	3+3 blades - 46 cm
Handlebars	with vertical adjustment
Transmission	in steel
Dimensions	115x110x46 cm
Weight	27 kg



Medium power Rotary Tillers

Compact and lightweight, medium power rotary tillers are designed for the care and maintenance of allotments, gardens and plots of medium size, and also smaller spaces and around low height plants. Manoeuvrable, lightweight, and easy to use. The handlebars are adjustable to all positions so they can be adapted to match the preferences of any user or working situation; for model **MZ 2098 RKS** adjustment is achieved with a practical lever on the handlebars.









Ideal for deep furrowing of hard and uncultivated terrain and to prepare the ground for tillage.

Lateral transpot wheels to easily move the machine on hard surfaces in case of different activities on the soil.



Homo

MZ 2075 RKS

MZ 2098 RKS

CUT

Engine make/model	Emak K 800 HT OHV	Emak K 800 HC OHV
Displacement	182 cm ³	182 cm ³
Gearbox	1 forward speed + 1 reverse	2 forward speed + 1 reverse
Rotor	3+3 blades – 82 cm reducible to 55-35 cm, with protection discs	3+3 blades – 85 cm reducible to 35 cm, with protection discs
Handlebars	fully adjustable	fully adjustable
Rear tool holder	optional (part number 69209087)	standard
Dimensions	140x80x82 cm	163x105x85 cm
Weight	57 kg	63 kg



Power, manoeuvrability and precision for drilling all types of terrain.

Technology and comfort

Efco earth augers are ideal for drilling holes for vines or trees, greenhouse poles, fence uprights and lamp posts. Our models offer high stress resistance under the most extreme conditions and in all working environments.





Ergonomic handle for exceptional comfort: equipped with throttle trigger lockout to prevent unintentional acceleration.



Diaphragm carburettor allows the machine to operate in any position without leakage of fuel.



Professional aluminium gearbox with gears running in ball bearings: guarantee of long life, quiet operation and reduced vibration.

Guide to selection

HOME

DRILLING THE SOIL

Medium power



Earth Augers

Medium power Earth Augers

A medium-power earth auger is ideal for small drilling operations on rural terrain, such as for planting vines or trees, or for drilling holes for greenhouse poles or fence uprights. In this case the job can be done by just one operator. Model TR 1551 is particularly safe and comfortable: all the controls are combined on the ergonomic handgrip, including a safety lever to protect against uncontrolled acceleration.



Single flight bits with single or double cutting edge (double cutting edges ensure more efficient penetration and facilitate the discharge of earth). With tip and cutting edge made of special steel to ensure top performance and excellent wear resistance. Compatible

ø 8x100 cm 375100028A 375100029A ø 10x100 cm ø 15x100 cm 375100030A ø 20x100 cm 375100031A



30 cm extension with cotter pin for increased boring depth. Compatible

375100115





terst (A)

	TR 1551
Power	2.1 HP - 1.6 kW
Displacement	50.2 cm ³
Reduction ratio	40 : 1
Bit diameter	8-10-15-20 cm
Sound pressure/power level	100/108 dB(A)
Lh/rh vibration level	13.5/13.5 m/s ²
Weight without bit	9.1 kg



Air to keep your outdoor spaces clean, from the garden to the drive: a solution for home users and professionals alike.

Technology and comfort

Silent, lightweight and easy to use, **Efco** blowers and vacuum cleaners are valid, reliable work companions. Powerful and efficient tools designed to clear leaves, olives, hazelnuts and small debris from any surface: in private settings, to clear small areas (handheld blowers), and for professional use on farmland and in large urban spaces (backpack blowers).



"VibCut" professional anti-vibration system, utilizing mounts with 4 steel springs to isolate the operator totally from machine vibrations.



Rubber covered handle ensures a firm and comfortable grip on the machine, while at the same time isolating the hands of the operator from vibrations.



Vacuumed material is chopped up by a rotor with 4 steel blades (standard feature) to reduce the volume when inside the bag, down to 1/12 of original size, so that more work can be done with fewer emptying stops.



Double bladed fan delivers high performance in terms of air flow and velocity, while increasing the cooling capacity of the engine.



Paper air filter with increased capacity and filtration surface area; allows efficient and quick maintenance and is more durable.



Digital coil with variable ignition advance and flywheel with new fin geometry: engine guaranteed to run more smoothly, and cooling rendered more efficient.





Blowers and Vacuum Cleaners

Guide to selection

		HOME	COUNTRYSIDE	WOODLAND	URBAN
BLOWING AND	Battery-powered	SA	i 60		
COLLECTING LEAVES	Handheld	-	2500 3000		
BLOWING OLIVES, LEAVES, HAZELNUTS	Backpack			SA 2063 SA 9010	

efco'

Battery-powered Blowers

With the leaf blower having become an essential piece of equipment for clearing work in the yard and garden, the **SAi 60** is the most modern and practical version thanks to its battery operation, ideal power output for various duties, and air velocity control.



Air outlet velocity regulator.



Constant performance irrespective of battery charge.



Well-balanced tool.



Home

	SAi 60
Motor type	Brushless
Voltage	40 V
Operating batteries	Bi 2,5 EF / Bi 5,0 EF
Max outlet air velocity	40 m/s
Adjustable air velocity	yes, specific command (roller)
Sound pressure/power level	83.2/97 dB(A)
Vibration level	< 2.5 m/s ²
Running time, maximum speed	15' (2.5 Ah) / 30' (5.0 Ah)
Running time, minimum speed	40' (2.5 Ah) / 90' (5.0 Ah)
Weight without battery	3.3 kg
Charging time with CRG	110' (2.5 Ah) / 220' (5.0 Ah)
Charging time with FAST CRG	50' (2.5 Ah) / 70' (5.0 Ah)



Handheld Blowers and Vacuum Cleaners

Ideal for clearing the garden of leaves and other small debris or grass cuttings, the handheld blower is designed to get the job done quickly and efficiently. Model **SA 2500** combines high performance with perfect balance, while its light weight enables prolonged use without fatigue. The rubber-clad handgrip and professional anti-vibration system ensure maximum operator comfort at all times. Model **SA 3000** combines high performance with quiet operation, so it can be used in built-up residential areas. This model also features very low vibration levels, thanks to the rubber-clad handle and VibCut professional antivibration system, to ensure maximum operator comfort at all times. With the dedicated conversion kit, which is available to order, the appliances can be converted into handy vacuum cleaners with a 36-litre collection bag to create effective tools for the removal of leaves, grass cuttings or small wood debris.



Star-shaped metal shredder blade. Mounted on the standard fan, the shredder blade is invaluable when the tool is used with the vacuum cleaner kit (optional).



'S' style scroll assembly: eliminates twisting force, guaranteeing enhanced comfort during prolonged use of the machine (**SA 2500**).



Telescopic tube that allows the machine to be stored in confined spaces, without the use of tools (**SA 2500**).

[] efco



Vib Cut **SA 2500** SA 3000 1.3 HP - 1.0 kW 1.3 HP - 1.0 kW Power 30.5 cm³ Displacement 25.4 cm³ Max air volume 720 m³/h 720 m³/h Max air speed 70 m/sec 70 m/sec 36 L 36 L Collection bag capacity 88.5/99 dB(A) 96.5/104 dB(A) Sound pressure/power level 6.3 m/s² Vibration level 3.5 m/s² Dry weight, without blower tube 3.7 kg 4.5 kg optional optional Single harness with double snap hook 61140011R 61140011R optional optional Conversion kit from blower to vacuum 56552001A 56602004 optional Blower tube with duckbill style nozzle standard 56552002A



Backpack Blowers

Backpack blowers are designed for use in rural areas, for clearing spaces such as farmyards and forecourts, and in the city, for clearing parks, sports grounds, flowerbeds and roads. They are also recommended for moving and compacting fruit and other produce as it falls from the tree. Low weight plus high air velocity and air delivery volume mean these tools can guarantee practicality, power and high performance.



Conversion kit from blower to mistblower (**SA 2063**).

56022030

Dusting kit for mistblower (SA 2063).

56022027



standard: rectangular/round section, both equipped with hemispherical support so the tube can rest on the ground on level terrain to reduce operator fatigue (SA 9010).

SA 2063

53

SA 9010

Power	4.5 HP - 3.3 kW	5.0 HP - 3.6 kW
Displacement	61.3 cm ³	77 cm ³
Max. air volume	1200 m³/h	1645 m³/h
Max. air speed (with terminal)	90 m/sec	90 m/sec
Fuel tank capacity	2.1 L	2.3 L
Sound pressure/power level	101/109 dB(A)	103/105 dB(A)
Vibration level	< 3.3 m/s ²	< 2.5 m/s ²
Dry weight, without blower tube	9.4 kg	10.4 kg
Air delivery nozzle rectangular section	optional CFI2412201	standard
Air delivery nozzle circular section	optional CFI2412301	standard
Air delivery nozzle adapter	optional 56520188	standard







Cleaning anywhere, in all conditions: cleanliness and hygiene take centre stage with **Efco** high-pressure washers.

Technology and comfort

Combining the power of water and pressure produces amazing results. **Efco** high-pressure washers are technologically advanced machines designed to clean and sanitise all types of surfaces. While the cold water high-pressure washers are perfect for cleaning duties around the home, the hot-water models are more suitable for use in industrial surroundings or for cleaning very large areas, including courtyards and covered walkways.



Axial 3-piston pump with thermal protection.



Water suction quick fitting.



Easy transport thanks to large sized wheels.



Practical handle for easier movement.



Removable detergent tank with externally visible liquid level.



Practical storage recesses to ensure accessories are always in easy reach.





High-pressure Washers

Guide selection

		HOME	COUNTRYSIDE	URBAN
WASHING THE CAR, WASHING THE OUTSIDE FLOORING	Cold water	9 19 19 19 19	1150 1250 1400 1500 1750 1900 (2000	
	Hot water			

efco"

Cold water High-pressure Washers

The range of cold water high-pressure washers meets the needs of home users engaged in either occasional or intensive cleaning activities. These machines are designed to assist with cleaning of areas outside the home, in the garden, and of objects and vehicles. Packed with features for different types of use, these machines incorporate several devices aimed at maximising user comfort such as the large wheels for ease of transport and the generously sized recesses for stowing accessories and the power cable.



Easy transport thanks to large size wheels.



Practical handle for easier movement.



Removable detergent tank with externally visible liquid level.



Practical recesses to ensure accessories are always in easy reach.



IP 1150 \$



IP 1250 S

Pressure	125 bar	150 bar
Flow rate	360 L/h	500 L/h
Rated power	1.75 kW (230 V/50 Hz)	2.35 kW (230 V/50 Hz)
Pump	aluminium	aluminium
Standard equipment	gun with protection lance with nozzle head fitting adjustable nozzle head rotary nozzle head detergent nozzle head hose reel 8 m, thermoplastic built-in detergent tank fixed brush	gun with protection lance with nozzle head fitting adjustable nozzle head rotary nozzle head detergent nozzle head hose reel 8 m, thermoplastic integral detergent tank fixed brush

efco"

Cold water High-pressure Washers



Easy transport thanks to large size wheels.



Practical handle for easier movement.



Easily removable integrated detergent tank.



Hose reel at top for practical hose management.



Homo

IP 1400 S

IP 1500 S

Pressure	140 bar	150 bar
Flow rate	400 L/h	450 L/h
Rated power	2.1 kW (230 V/50 Hz)	2.2 kW (230 V/50 Hz)
Pump	aluminium	brass
Standard equipment	gun with protection lance with nozzle head fitting adjustable nozzle head rotary nozzle head detergent nozzle head hose reel 8 m, thermoplastic built-in detergent tank fixed brush	gun with protection lance with adjustable nozzle head (Securfix) lance with adjustable nozzle/foaming lance foaming lance hose reel 8 m thermoplastic hose fixed brush

efco"

Cold water High-pressure Washers



Triplex pump with axial pistons arranged vertically. Brass pump head.



Practical housing of lance gun.



Easy transport thanks to large size wheels (Ø 250mm).



Self-priming pump and petrol engine, for jobs in places lacking an electrical power outlet (**IPX 2000 S**).



IP 1750 S

IP 1900 S

IPX 2000 S

Pressure	150 bar	160 bar	200 bar
Flow rate	510 L/h	600 L/h	720 L/h
Rated power	2.4 kW (230 V/50 Hz)	2.9 kW (230 V/50 Hz)	-
Rated power	-	-	6 HP
Pump	brass	brass	brass, self-priming with control valve
Standard equipment	gun with protection angled lance with adjustable nozzle 8 m rubber hose built-in detergent tank	gun with protection angled lance with adjustable nozzle angled lance with swivel nozzle hose reel 12 m rubber hose built-in detergent tank fixed brush	gun with protection lance with detergent head 8 m rubber hose

[Z efco']

Hot water High-pressure Washers

Hot water high-pressure washer models are essential for cleaning activities on extensive areas such as courtyards and covered walkways. In industrial settings these machines are ideal for cleaning large areas of flooring and for all situations calling for the cleaning and sanitising power of hot water.



Triplex pump with axial pistons arranged horizontally with the pump at the bottom of the machine. Brass head.



Ergonomic handgrip for practical operation, with removable handle for easier transport (IP 2500 HS).



Double switch to select hot or cold water (IP 2500 HS).



Water temperature control thermostat (IP 3000 HS).

IP 3000 HS



150 bar 150 bar Pressure Flow Rate 480 L/h 540 L/h 2.3 kW (230 V/50 Hz) 2.7 kW (230 V/50 Hz) Engine power Pump brass brass 60°C (max 90°C) 60°C (max 90°C) Hot water temperature gun with protection gun with protection lance with detergent head angled lance with protection hose reel foaming lance Standard equipment 10 m rubber hose 8m rubber hose built-in detergent tank built-in diesel tank built-in diesel tank hot/cold water selector temperature control thermostat

IP 2500 HS



Accessories for High-pressure Washers



										C	5
	_	Part number	Machines								
			IP 1150 S	IP 1250 S	IP 1400 S	IP 1500 S	IP 1750 S	IP 1900 S	IPX 2000 S	IP 2500 HS	IP 3000 HS
Gun Gun with protection.											
	Gun	68500059 68500029 68500030 68500031 68500078		•	•	•	•	•	•	•	•
Lance with nozzle head fitting Lance designed to accept adjustable or rotating	nozzle heads.										
	Lance with nozzle head fitting	68500061 68500071	•	•	•					•	
Foaming lance Lance with integral detergent dispenser for mor	e efficient washing.										
	Foaming lance	68500063 68500049 68500050 68500051	•	•	•		0	0	0	•	0
Floor wash lance This tool is specially designed for washing floors	and surfaces on which (projected spray must	be av	/oide	ed.			1	1		
	Floor wash lance	68500014A 68500004A 68500070	0	0	0	0	0	0		0	0
Rotojet lance	penerated turbine effect.										<u> </u>
	Rotojet lance	68500046 68500047 68500013A 68500080 68500073				•	0	•	0	0	0
Lance with adjustable nozzle Allows the force of the water jet to be adjusted	o match requirements.										
	Lance with adjustable nozzle	68500036 68500037 68500038 68500039 68500079				•	•	•	•		•
Sandblast lance		68500072								•	
Highly practical and easy to use, the sandblast	ance removes rust, old p	aint films, and accum	nulate	d de	posi	ts.					
		68500001A				0	0	0	0	0	

• standard equipment • compatible tools



Accessories for High-pressure Washers



	_												
		Part number		1		Ma	ichir	nes					
			IP 1150 S	IP 1250 S	IP 1400 S	IP 1500 S	IP 1750 S	IP 1900 S	IPX 2000 S	IP 2500 HS	IP 3000 HS		
Adjustable nozzle head Allows the force of the water jet to be ad	justed to match requirements.												
	Adjustable nozzle head	68500069 68500068 68500076	•	•	•								
Rotary nozzle head Increases effectiveness thanks to the pre	ssure-generated turbine effect.												
	Rotary nozzle head	68500062 68500077	•	•	•								
Brush Driven by the pressure of the water jet. N	lade of natural bristles, the brush	nes are designed for	clean	ing c	delica	ate s	urfac	ces.	-				
	Rotary brush	68500065 68500002A	0	0	0	0	0	0		0	0		
	Professional rotary brush Fixed brush	68500010A 68500064 68500003A	•	•	•	•	0	•	0		0		
High-pressure hose Flexible and strong, this hose connects t	he unit to the gun with protection												
	High-pressure hose	68500023 68500024 68500025 68500026					•	•	•	•			
Extension hose A pressure hose for the maximum range	of action.												
	6 m extension hose	68500067 68500060 68500012A	•	•	•	•	0						
	8 m extension hose	68500006A 68500052 68500075						0	0	0	0		
Drain clearing attachment Unblocks drains and pipelines rapidly.													
Ó	8 m drain clearing attachment 10 m drain clearing attachment 15 m drain clearing attachment 25 m drain clearing attachment	68500074 68500066 68500005A 68500011A	0	0	0	0	0	0		0	0		
Nozzle for drain clearing attachment Compatible with specific models based of						1							
	Drain clearing nozzle (6-9 L/min) Drain clearing nozzle (10-15 L/min)	68500056 68500057					0	0		0	0		
Water filter kit Water filter for protecting the pump and r	nozzles from impurities in the wat	er.											
	Water filter kit	68500016A					0	0	0		0		



The maximum loading performance and exceptional stability: **Efco** transporters fear no rivals.

Technology and comfort

Ideal for use in building construction and agriculture, **Efco** transporters are designed to carry bulky and heavy loads, also over steep and uneven terrain. Designed in compliance with the highest quality standards, these machines offer optimum performance in terms of load capacity, reliability through time, and safety. The load capacity ranges from 450 to 550 kg, allowing these machines to be used in rural surroundings, in the garden and around the farm or on building sites.





Telescoping flat body optimises transport operations, even with bulky loads.



Wide crawler tracks ensure solid grip on any type of terrain.



Tight turning radius for ease of manoeuvre on building sites or in greenhouses and vineyards.



Rugged undercarriage with track tensioner sprocket, perfectly balanced for correct weight distribution and excellent grip on all types of terrain.



Rear metal guard to maximize operator safety.



Rugged steel chassis. A low centre of gravity provides optimal stability during the job, also when working on steep gradients. The high position of the engine and transmission facilitates maintenance tasks.



Transporters

Guide to selection

		HOME	COUNTRYSIDE	WOODLAND
	Compact	TN 3400		
TRANSPORTING LOADS, WOOD, SOIL	Professional		TN 4 TN 5	

efco'

Compact Transporters

Compact and manoeuvrable, small transporters facilitate the transport of materials of various types, from firewood to fruit. Thanks to their features, these machines are perfect for use in rural areas for transporting loads in confined spaces and on sloping terrain. Their tight turning radius (700 mm), not only makes the transporters easier to manoeuvre, it also helps protect the surrounding vegetation during transit of the machine.



Handlebar-mounted gear lever.

Only available



Speed selection control lever.



Manual dump with automatic locking system.



High sides kit to facilitate transportation of bulky loads (compatible).

68722010



AHome

TN 3400

in certain markets	TN 3400 H	TN 3400 K
Displacement	166 cm ³	166 cm ³
Engine make/model	Honda GCVx 170 OHV	Emak K 655 OHV
Gearbox	2 + 2	2 + 2
Speed	1 st : 1.60 - 2 nd : 3.60 1 st Rev: 1.40 - 2 nd Rev: 3.40	1 st : 1.60 - 2 nd : 3.60 1 st Rev: 1.40 - 2 nd Rev: 3.40
Lift/dump	manual	manual
Minimum turning radius	700 mm	700 mm
Dump angle	45°	45°
Loading deck/Payload	telescoping / 350 kg	telescoping / 350 kg
Body length	93 - 106 cm	93 - 106 cm
Body width	52 - 90 cm	52 - 90 cm
Overall dimensions	153x60x90 cm	153x60x90 cm
Weight	140 kg	140 kg

TN 3400 H



Professional Transporters

The professional transporters are designed in compliance with stringent quality standards to provide elevated performance in terms of load capacity and the maximum reliability through time. These machines are ideal for easy manoeuvring around building sites or in greenhouses and vineyards. Thanks to the wide tracks on these machines, the operator can travel in safety also on the steepest slopes, with perfect grip of the machine on all types of terrain.



Independent 2100 rpm PTO.



Steering with independently controlled release and brakes.



Expandable loading deck for transporting even very bulky loads.



High sides kit to facilitate transportation of bulky loads (compatible).

TN 4500/68722003

TN 5600/68722004



Only available in certain markets	TN 4500	TN 5600
Displacement	163 cm ³	163 cm ³
Engine make/model	Honda GX 160 OHV	Honda GX 160 OHV
Gearbox	3 + 1R	4 + 2R
Speed	1 st : 1.88 - 2 nd : 4.13 - 3 rd : 7.00 Rev: 1.86	1 st : 1.88 - 2 nd : 3.16 - 3 rd : 4.13 - 4 th : 7.00 1 st Rev: 1.86 - 2 nd Rev: 3.13
Lift/dump	manual	manual
Minimum turning radius	700 mm	700 mm
Dump angle	50°	50°
Loading deck/Payload	telescoping / 450 kg	telescoping / 550 kg
Body length	93 - 106 cm	100 - 118 cm
Body width	56 - 94 cm	65 - 110 cm
Overall dimensions	167x65x102 cm	175x73x102 cm
Weight	180 kg	200 kg



Working calmly and efficiently: the peace of mind that comes from safety.

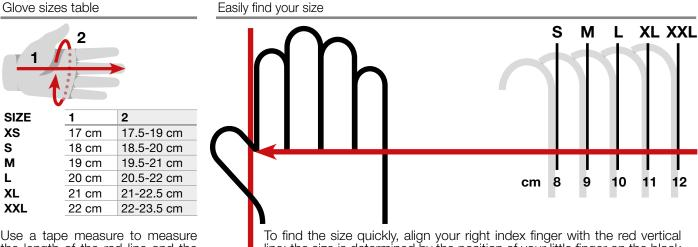
Size guide

Clothing sizes conversion table

INTERNATIONAL	Х	S		S	ſ	N		L	X	Ĺ	X	KL	32	ΧL
ITALY	38	40	42	44	46	48	50	52	54	56	58	60	62	64
FRANCE	34	36	38	40	42	44	46	48	50	52	54	56	58	60
GERMANY	42	44	46	48	50	52	54	56	58	60	62	64	66	68
SPAIN	34	36	38	40	42	44	46	48	50	52	54	56	58	60
U.K.	24	26	28	30	32	34	36	38	40	42	44	46	48	50
U.S.A.	24	26	28	30	32	34	36	38	40	42	44	46	48	50

Lengths in centimetres for each size (chain-resistant jackets and trousers)

INTERNATIONAL		XS	S	м	L	XL	XXL	3XL
	1	84-88	95-96	100-104	108-112	116-120	124-128	132-136
	4	152-168	156-174	164-182	174-190	180-196	184-200	188-204
2 4	2	68-72	76-80	84-88	92-96	100-104	108-112	116-120
	3	78	80	82	84	86	86	86
3	4	152/168	156/172 160/174	164/178 170/182	174/186 178/190	180/192 182/196	184/198 186/200	188/200 190/204



Use a tape measure to measure the length of the red line and the circumference around the knuckles then find the corresponding glove size in the table.

line; the size is determined by the position of your little finger on the black vertical line.

Boots size table										
1		Forms	40	41	42	43	44	45	46	47
2	1	Length cm	26.8	27.5	28.2	28.9	29.6	30.3	31	31.7
	2	Width cm	9.6	9.8	10	10.2	10.4	10.6	10.8	11

SIZE

XS

S

Μ L

XL

XXL







Jackets, trousers, leggings, dungarees, oversleeves and gloves

	Description	Ultra-strong fabric	Standard anti-cut protection	Ultralight anti-cut protection	Performance fabric	Water-repellent	Breathable	Bi-stretch fabric	Multi-stretch fabric	Ventilation zips	Type approval	Cut-resistance class	Anti-cut protective zone	
				sofly	COR <mark>DURA</mark>	2								
Í.	Professional jacket with anti-cut protection	-	-	•	-	•	•	-	-	•	CE	1		si ang
0	Professional Tree Climbing trousers	-	-	•	•	•	•	•	•	-	CE	1	RA	
¥	Professional chain-resistant gloves	•	•	-	-	•	•	•	-	-	CE	1		Shan pro
	Air-light 3 professional chain-resistant trousers	-	-	•	-	•	•	•	-	•	CE	3	RA	stan pro
	Air-light professional chain-resistant trousers	-	-	•	-	•	•	•	-	•	CE	1	RA	si <mark>e</mark> in Sigis
	Energy dungarees with anti-cut protection	-	•	-	-	•	•	-	-	-	CE	1		terrat
	Energy chain-resistant trousers	-	•	-	-	•	•	-	-	-	CE	1	RR	terrat (
	Energy leggings with anti-cut protection	-	•	-	-	•	•	-	-	-	CE	1	RA	tergi
	Universal light jacket	-	-	-	-	•	•	•	-	-	CE	-	-	Sifer pro
	Professional brushcutter operator trousers	•	-	-	-	•	•	-	-	-	CE	-	-	si <mark>k</mark> ing pro
**	Universal utility gloves	•	-	-	-	•	•	-	-	-	CE	-	-	terst
R	Oversleeves with anti-cut protection	-	•	-	-	•	٠	-	-	-	CE	0	11	terst



Boots														
	Description	Ultra-strong fabric	Standard anti-cut protection	Ultralight anti-cut protection	Performance fabric	Water-repellent	Breathable	Bi-stretch fabric	Multi-stretch fabric	Ventilation zips	Type approval	Cut-resistance class	Anti-cut protective zone	
				sofly	COR <mark>DURA</mark>									
M	Chain resistant forestry boots	•	•	-	-	•	•	-	-	-	CE	2		sheiro
	H2OUT chain resistant forestry boots with impermeable membrane	•	•	-	-	Impermeable H ₂ OUT	-	-	-	-	CE	2		sheiro pro
	Chain resistant forestry boots	-	•	-	-	•	-	-	-	-	CE	3		sheiro

Helmets, ear defenders, protective glasses and face shields

	Description	Material Shell structure	Face shield material	Noise protection	Frame material	Lenses	Type approval	
1	Professional protective helmet	ABS	Nylon mesh	26 dB	-	-	CE	
1	Protective helmet	ABS	Metal mesh	23 dB	-	-	CE	ters (A)
	Professional protective and noise-filtering ear defenders	Plastic	-	32 dB	-	-	CE	
 	Noise filtering ear defenders	Plastic	-	30 dB	-	-	CE	tersiten
	Noise filtering ear defenders	Plastic	-	27 dB	-	-	CE	ters (A)
-	Dark protective spectacles	-	-	-	Rigid plastic	Dark wrap-around, anti-scratch and anti-glare in sunlight	CE	ters (2)
Ŷ	Clear protective spectacles	-	-	-	Polycarbonate	Wrap-around, anti-scratch, clear	CE	territen
A.	Super-professional mesh face shield	Plastic	Metal mesh	-	-	-	CE	Sheinp pro
	Super-professional polycarbonate face shield	Plastic	Polycarbonate	-	-	-	CE	Sheinp Pro
5	"Plus" mesh face shield	Plastic	Metal mesh	-	-	-	CE	ters (2)
2	"Plus" polycarbonate face shield	Plastic	Polycarbonate	-	-	-	CE	ters (A)





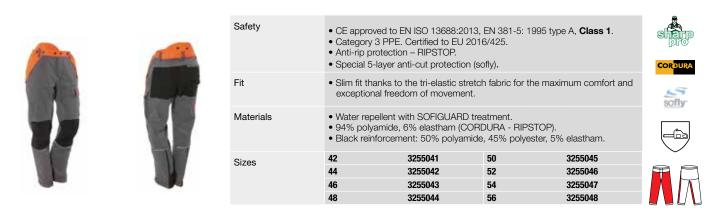
Professional jacket with anti-cut protection

Extremely lightweight and breathable comfort model professional anti-cut safety jacket, reinforced with waterproof fabric with abrasion resistance in the areas most subject to wear. The jacket assures a comfortable fit and freedom of movement for safe use of all chainsaws with cutting speeds of up to **20 m/s**. Anti-cut protection with "Sofly" technology: 5 layers of high-strength anti-cut fabric, extremely light, flexible and breathable. Antibacterial treatment and fast drying performance help to banish odours while enhancing the sensation of freshness and comfort for the wearer. Slim fit.

	Safety	 Category 	ved to EN ISO 13688: 20 3 PPE. Certified to EU 2 -layer anti-cut protection	016/425.	2003, Class 1 .	
	Visibility	• Large ora visibility.	nge coloured trim for the	e maximum daytii	me and night-time	sofly
	Fit	• Excellent	fit thanks to the anti-cut	fabric technology	y (sofly).	
	Sizes	S	3255011A	XL	3255003A	
		м	3255001A	XXL	3255004A	
		L	3255002A	XXXL	3255054	

Professional Tree Climbing trousers

Professional chain-resistant trousers specifically designed and made for tree climbing. Extremely lightweight with breathable fabric, these trousers assure a comfortable fit and freedom of movement for safe use of all chainsaws with cutting speeds of up to **20 m/s.** Anti-cut protection for the legs (180° front, 5 cm right inside leg, 5 cm left inside leg), with "Sofly" technology: 5 layers of high-strength anti-cut fabric, extremely light, flexible and breathable. Antibacterial treatment and fast drying performance help to banish odours while enhancing the sensation of freshness and comfort for the wearer. Slim fit.



Chain-resistant gloves

Designed to protect the most exposed parts of the body from the risk of cuts when using a chainsaw, approved class 1 (**20 m/s**). Optimum fit around the fingers to facilitate control and movement. Suitable for use with other power tools (hedgetrimmers, pruners, pruning saws), thanks to thickness and materials that prevent the penetration of thorns, chips and oil.

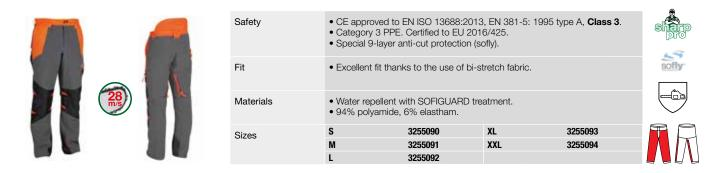
55	Safety	Category 3	 CE approved to EN 388:2016, EN 381-7/99. Category 3 PPE. Certified to EU 2016/425. Class 1 (20 m/sec.). 							
\$	Materials	 Fingers wit Palm with Elasticized Reinforcer 	lyester on the back ar th comfort stitching ar antivibration insert. I cuff with Velcro faste nent on back for enha gth fabric chain prote	nd stretch fabric. ner. anced wear resistan	·					
	Sizes	S-8	3255056	XL-11	3255059					
	0.200	M-9	M-9 3255057 XXL-12 3255060							
		L-10	3255058							





Air-light 3 professional chain-resistant trousers

Professional chain-resistant trousers, guaranteeing the maximum level of protection, a comfortable fit and freedom of movement for safe use of all chainsaws with cutting speeds of up to **28 m/s.** Anti-cut protection with "Sofly" technology: 9 layers of high-strength anti-cut fabric, extremely light, flexible and breathable. Antibacterial treatment and fast drying performance help to banish odours while enhancing the sensation of freshness and comfort for the wearer. 2 ventilation zips at the rear. Leg protection (180° front, 5 cm right inside leg, 5 cm left inside leg). Slim fit.



Air-light professional chain-resistant trousers

Professional model protective chain-resistant trousers, exceptionally light and breathable, guaranteeing a comfortable fit and freedom of movement for safe use of all chainsaws with cutting speeds of up to **20 m/s.** Anti-cut protection with "Sofly" technology: 5 layers of high-strength anti-cut fabric, extremely light, flexible and breathable. Antibacterial treatment and fast drying performance help to banish odours while enhancing the sensation of freshness and comfort for the wearer. 2 ventilation zips at the rear. Leg protection (180° front, 5 cm right inside leg, 5 cm left inside leg). Slim fit.





Sa

Fit Ma

Si

afety	 CE EN ISO 13688 Category 3 PPE. Special 5-layer and 	enisna org							
t	Excellent fit thank	sofly							
laterials	Water repellent with SOFIGUARD treatment.94% polyamide, 6% elastham.								
izes	S	3255082	XL	3255085					
	М	3255083	XXL	3255086					
	L	3255084							



efco'



Energy dungarees with anti-cut protection

Dungarees with anti-cut protection, with classic workwear style and shape and 8-layer anti-cut protection for safe use of all chainsaws with cutting speeds of up to **20 m/s.** The practical bib incorporates a pocket to carry small objects and tools. Adjustable shoulder straps and side pockets.

M M	Safety	CE approCategorySpecial 8				
	Visibility	Orange ofDetail of	coloured bib. pockets.			Chuy
	Materials		ele, water repellent. ton, 70% polyester.			kunf ДД
	Sizes	S	3255070	XL	3255073	
	0.200	Μ	3255071	XXL	3255074	
		L	3255072	XXXL	3255075	

Energy chain-resistant trousers

Chain-resistant trousers with 8-layer anti-cut protection for safe use of all chainsaws with cutting speeds of up to **20 m/s.** Comfortable fit. Leg protection (180° front, 5 cm right inside leg, 5 cm left inside leg). Side pockets, ruler pocket and spark plug wrench pocket.

Safety	Safety • CE approved to EN ISO 13688:2013, EN 381-5: 1995 type A, Class 1. • Category 3 PPE. Certified to EU 2016/425. • Special 8-layer anti-cut protection.						
Visibility	0	abdominal part. :kets, ruler pocket and spark plug wrench pocket, lurr	nbar support.				
Materials	• 30% cot	ole and water repellent. ton, 70% polyester. e KWF STANDARD.	kf				
Sizes	S	3255062					
01263	М	3255063					
	L	3255064					
	XL	3255065					
	XXL	3255066					

Energy leggings with anti-cut protection

Anti-cut protective leggings designed for amateur users and for occasional chainsaw duties. Easy-fit, the waistband is adjusted by means of an elasticated strip and the legs are fastened with zips at the rear. 8-layer anti-cut protection for the legs for safe use of all chainsaws with cutting speeds of up to **20 m/s.** (180° front, 5 cm right inside leg, 5 cm left inside leg).



Safety		EN ISO 13688:2013, EN 381-5: 1995 type A, Cl Certified to EU 2016/425. nti-cut protection.	ass 1. 🐲	≠ € } =```>
Visibility	Orange abdominDetail of pocket.		(Mul Hard
Materials	 Breathable. 33% cotton, 67% 245 g/m². 	6 polyester.		w f
Sizes	Universal	001001360B		





Universal light jacket

Extremely lightweight, breathable universal light jacket with large orange-coloured panels for optimal visibility. Excellent fit thanks to the use of bi-stretch fabric. Comfortable fit. Removable sleeves.

		Safety	Category 1 PPE				stap
A	-	Visibility	 Large front and night-time visibi 	rear orange coloured lity.	d trim for the maxim	um daytime and	pro
		Materials	• 46% polyester,	wind-proof, breatha 37% polyamide, 15% vable sleeves, 2 pocl	6 polyurethane, 2%	elastham.	
		Sizes	S	3255028A	XL	3255031A	
1. 1. 1. 1. 1. 1. 1. 1. 1. 1. 1. 1. 1. 1		0.200	М	3255029A	XXL	3255032A	
			L	3255030A			

Professional brushcutter operator trousers

Protective trousers for brushcutter operators with rugged waterproofed outer fabric and front protection against impact with small size objects (such as stones, thorns, bark, and roots). 2 open hip pockets one closed side pocket.



Safety	Approval CE EN3Category 1 PPE.	40.			sterp			
Visibility	Orange coloured	Orange coloured trims.						
Materials	 Waterproofed fabric 33% cotton, 67% polyester. High strength protection at the front of the leg. Leg protection 30% cotton, 70% polyester. 							
Sizes	S M	3255012 3255013	XL XXL	3255015 3255016				
	L	3255014	XXXL	3255061				

Universal utility gloves

Comfortable, made with chamois leather palm and comfort padding, back in stretch polyester. Knitted cuff and Velcro fastener for easy on/off, maximum comfort also when worn for long periods. No cut protection is provided, so these gloves are suitable for use exclusively with tools that do not call for specific anti-cutting properties (blowers, brushcutters, rotary tillers, etc.). CE approved, mechanical properties to EN 388: abrasion resistance 3, cut resistance 1, tear resistance 2, piercing resistance 2.

-	Safety	 CE marking, compliant with EN 420 2003 - AM1: 2009 EN 388: 2003 / 3122 and directive 89/686/EEC. category 1 PPE. 						
	Materials	 Comfort paddir Elasticated cuff Wrist strap with 	S.		nread.			
	Sizes	S-8	3255018	XL-11	3255021			
	01200	M-9	3255019	XXL-12	3255022			
		L-10	3255020					

efco"



Chain resistant forestry boots

Combining the characteristics of trekking boots with the safety features required by specific PPE regulations. Chain resistant certified to EN ISO 17249 Class 2 (Category 3 PPE, able to resist chain speeds of up to **24 m/s**). Flexible and comfortable, these boots assure a high level of comfort during work activities, maximising control and mobility. The boots offer excellent grip thanks to the deep channel tread pattern of the sole in anti-oil, antistatic, non-slip nitrile rubber with heat resistance up to 300°C.

	Safety	С	E approval, star I-HI-HRO-SRC, ategory 3 PPE.	Clas	ss 2.		,	345:2	011, CL2 S3-	
	Materials	• B • H	/ater-repellent le reathable nonw ligh-strength fat -layer chain pro	voven oric a	i fabric lining. Inti-piercing sol			ind oi	n the sides.	
a com	Sizes	35	3655011	39	3655015	43	001000977C	47	001001421A	9 •
	0.200	36	3655012	40	001001419A	44	001000978C			
		37	3655013	41	001000975C	45	001000979C			
		38	3655014	42	001000976C	46	001001420A			

H₂OUT chain resistant forestry boots

Combining the characteristics of trekking boots with the safety features required by specific PPE regulations. Chain resistant certified to EN ISO 17249 Class 2 (Category 3 PPE, able to resist chain speeds of up to **24 m/s**). Flexible and comfortable, these boots assure a high level of comfort during work activities, maximising control and mobility. The boots offer excellent grip thanks to the deep channel tread pattern of the sole in anti-oil, antistatic, non-slip nitrile rubber with heat resistance up to 300°C. The boots provide the maximum impermeability thanks to the "Tepor" membrane interposed between the upper and the lining.

Safety	С	E approval, star L2 S3-CI-HI-HF ategory 3 PPE.	RO-SI	RC, Class 2 .		,	45:2	011,	
Materials	• B • H	Vater-repellent le ireathable nonw ligh-strength fab -layer chain pro	oven oric a	i fabric lining. Inti-piercing sol			nd or	n the sides.	
Sizes	40	3655001	42	3655003	44	3655005	46	3655007	
0.200	41	3655002	43	3655004	45	3655006	47	3655008	

Chain resistant forestry boots

Rugged high boots in rubber for safe use of chainsaws. Protection from cutting, crushing and piercing thanks to the steel toe cap, chain guard protection covering the entire upper and anti-piercing sole plate made of high strength fabric. The boots offer excellent grip thanks to the deep channel tread pattern of the sole in anti-oil, antistatic, non-slip nitrile rubber with heat resistance up to 300°C.

Safety		Certified to EU 2016	, EN 345-2 1996 SB 5/425.	- E, Class 3.	Shipp
Materials	 Breathable fabric I Protective steel to 	ining and absorbent f	le plate and ankle gua		
Sizes	41	001001079A	44	001001082A	9
	42	001001080A	45	001001083A	
	43	001001081A			





Oversleeves with anti-cut protection

Chain-resistant oversleeves designed for amateur users and for occasional chainsaw duties. The oversleeves can be donned with ease and they are adjusted by means of ties. Designed to withstand chain speeds of **16 m/s**, orange colour for high visibility and featuring anti-intrusion cuffs.



Professional protective helmet

For the maximum protection of the head and face, ideal for jobs carried out at ground level. Lightweight, comfortable and ventilated. Adjustable face shield, side ventilation openings, integral rain channel and large-size pre-moulded nylon shield. Individually adjustable removable ear protectors.



Protective helmet

Helmet with mesh face shield and ear defenders.

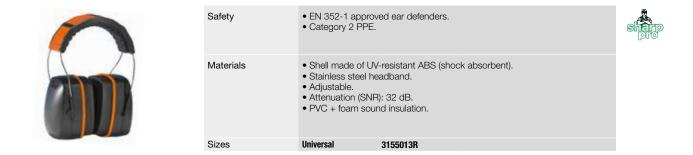
Safety	Approved ear defe	o EU 2016/425 approved to EN 397:2012+A1:2012. ienders to EN 352-3: 1997. iield to EN 1731/S, EN 166.	terreiten
Materials	 Sweatband and n 	ith 4-point suspension. nanual adjustment system. table ear defenders. r.	
Sizes	Universal	3255010	





Professional protective and noise-filtering ear defenders

Professional ear defenders for maximum hearing protection, 32 dB attenuation.



Noise filtering ear defenders

Ear defenders for excellent hearing protection, 30 dB attenuation.

	Safety	EN 352-1 approved ear defenders. Category 2 PPE.	
Contraction of the second seco	Materials	 Shell in ABS. Plastic + stainless steel headband. Adjustable. Attenuation (SNR) 30 dB. PVC + foam sound insulation. 	
	Sizes	Universal 001000835	

Noise filtering ear defenders

Ear defenders for excellent hearing protection, 27 dB attenuation.



• EN 352-1 approved ear defenders. • Category 2 PPE.	the second se
Materials • Shell in PVC. • Plastic headband. • Adjustable. • Attenuation (SNR): 27 dB. • PVC + foam sound insulation.	
Sizes Universal 4175114	



Premium Safety

Protective Clothing

Dark protective spectacles

Versatile, lightweight and ergonomic protective spectacles, dark lens.

Safety	EN 166 apprOptical class	oved protective spectacles. 1.	terreter
Materials	soft silicone	d anti-scratch lens, dark, anti-glare in sunlight, nose pads. strength: Lens FT - Frame FT.	
Sizes	Universal	3155026AR	

Clear protective spectacles

Adjustable, lightweight and ergonomic protective spectacles, clear lens.

	Safety	 Protective spectacles approved to EN 166 (2C-1.2 1FTKN / Z87+U6). Optical class 1. 	tersteen
X	Materials	 Wrap-around clear anti-scratch lens, anti-glare in sunlight, resistant to fogging. Brow-pad, temples and nose bridge in soft anti-slip thermoplastic, for greater comfort and greater protection against dust and droplets. The wraparound lens offers a wide field of vision, while the adjustable temple and lens inclination allows for a customised fit. Mechanical strength: Lens FT - Frame FT. 	
	Sizes	Inversal 3155027AR	

• EN 1731-F approved.

Super-professional face shield

Professional lightweight ergonomic face shield for the maximum safety, mesh and polycarbonate protection.



Safety	• EN 1731-S approved.	sharp
Materials	PVC structure, replaceable and adjustable metal mesh face shield.Foam brow band.	Pro
Sizes	Universal 001000939A	
		-
Safety	 EN 166 approved. Optical class 1, mechanical strength B. 	Sherp
Materials	PVC structure, polycarbonate face shield, antifogging, adjustable, replaceable.Foam brow band.	
Sizes	Universal 001000940A	

Plus face shield

Lightweight ergonomic face shield for the maximum safety, mesh and polycarbonate protection. Safety

7	
0	

	Optical class 1, n	nechanical strength B.	्रद्धा
Materials	 PVC structure, m Foam brow band	netal mesh face shield, adjustable, replaceable. I.	
Sizes	Universal	001000941A	

Safety	EN 166 approveOptical class 1, r	d. mechanical strength B.	terst
Materials	 PVC structure, polyreplaceable. Foam brow bance 	lycarbonate face shield, antifogging, adjustable, d.	
Sizes	Universal	001000942A	

terration



Nothing but the best consumables to keep your machines running smoothly.



Lubricants and sundry Accessories



efco'

Lubricants



Alkilate petrol for 4-stroke engines and Special mixture for 2-stroke engines

EFCO-Alkilate is a highly refined petrol specifically formulated for 4-stroke engines. EFCO-Mix Alkilate is a mixture for 2-stroke engines made from alkylate petrol and biodegradable* synthetic oil compliant with API TC, JASO FC and ISO L-EGD standards. This fuel is premixed and hence ready for use.

* Tested to CEC-L-33-A-93 (80% in 21 days) and OECD 301E (64%).

These fuels contain 10 times less harmful substances than traditional petrol and less than 0.1% benzene and other harmful aromatic hydrocarbons and are therefore less hazardous for health and for the environment. The fuels guarantee: high performance and longer engine life. Extremely pure and stable, the fuels have a long shelf life (up to 4 years in sealed containers with no loss of performance).

 EFCO-Mix Alkilate – 5 I container	3455004
EFCO-Mix Alkilate – 5 I metal container	3455016
EMAK-Mix Alkilate – 18 I metal container	3355007
EFCO-Alkilate – 5 l container	3455012
Not available on all markets.	

PROSINT 2 EVO special oil for 2-stroke engines

Special synthetic ester-based lubricant, expressly formulated for high-performance 2-stroke engines. Special oil for use at 2% (50:1). Effective lubrication at high temperatures. Low emissions, reduced wear and clean engine. Exceeds API TC, JASO FC and ISO-L-EGD specifications Its pre-fluidified composition makes preparing the mixture easy. Colour: dark red. Pack: carton 20 pcs x 100 ml or 12 pcs x 1 | or 4 pcs x 5 |.



EUROSINT 2 EVO special oil for 2-stroke engines

Special oil with 100% synthetic esters. Used at 2% (50:1), this oil is ideal for the lubrication of competition or high performance two-stroke motors. High-resistance lubricating film at high temperatures and excellent anti-wear characteristics. Particularly indicated for exhaust catalysts by virtue of its low smokiness and ash content. Exceeds API TC, JASO FC/FD and ISO-L-EGD specifications. Colour: dark blue. Pack: box 20 + 20 pcs x 100 ml or 12 pcs x 1 l or 4 pcs x 5 l.



100 ml bottle 3455024 1 l can 3455025 1 litre bottle with measure 3455026
1 litre bottle with measure 3455026
5 I container 3455015

Special oil for 4-stroke engines - SAE 10 W - 30

Highly refined SAE 10 W - 30 grade mineral oil, specifically formulated and developed for 4-stroke air- and water-cooled engines designed for gardening sector applications. Mineral type engine oil containing a special combination of additives that give excellent detergent/ dispersant, antioxidant, anticorrisive, and anti-wear properties. Exceeds API SG/CE, MIL - L - 2104 D, MIL - L - 46152 C specifications. Pack: carton 16 pcs x 600 ml. Minimum order: 1 carton.



600 ml can	
200 l drum	

001001554 3555024



Lubricants



CHAIN LUBE guide bar and chain protector

A compound formulated expressly for the protection of guide bars and chains, based on a balanced blend of oils which are specially resistant to low temperatures. Easily biodegradable. Special additives guarantee appreciable protection against wear and seizure. Good viscosity and pour point. Pack: carton of 12 pcs x 1 l or 4 pieces x 5 l. Minimum order: 1 carton.

		1 I can	3455007
Chain Lidee	EDunite Elation	5 I can	3455006
		20 I drum	3455014
a steer	200	200 l drum	3455013

Special grease

Special high quality lithium grease with molybdenum bisulphide for bevel gear pairs, elastic couplings, hedgetrimmer transmissions, earth auger gear reducers. Recommended for use with all mechanical parts subject to high loads. Exceeds ISO 6743-9; DIN 51825 KPF 2K - 30 specifications. Special grease/125 g tube. Pack: carton. Quantity per carton: 24. Minimum order: 2 cartons. Each equipped with dispenser nozzle and slot for display fixture.



ADDITIX 2000 EVO special additive for petrol fuels

Special additive ideal for conditioning two-stroke mixture and leaded or unleaded petrol. Prevents deterioration of fuel for at least 12 months and protects against oxidation. Facilitates starting, keeps fuel system clean (up to the intake valves in the case of 4-stroke engines), and protects against rust and corrosion. It also increases the octane rating. The dispersing-detergent agents in the product disperse any traces of water in the fuel. Pack of 24 x 125 ml bottles. Two full doser caps are sufficient for 5 l of petrol.



125 ml bottle

001000972A

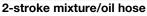
Multipurpose concentrated degreasing detergent

High concentration detergent to obtain excellent results in the cleaning of heavily fouled surfaces such as mechanical parts, engines, tools for gardening, agriculture, and forestry, bicycles and motorcycles. 1 L bottle with spray dispenser. Pack containing 6 pcs x 1 L or 4 pcs x 5 l. Minimum order: 1 carton.



efco'

Sundry Accessories



Resistant to UV radiation and deterioration caused by petrol. Pack: loose.



Starting rope spools

High-strength diamond braided nylon rope for maximum resistance to strain and fraying. Pack: loose.



ø 2.5 mm - 100 m	3503121
ø 3.0 mm - 100 m	3503015
ø 3.5 mm - 100 m	005101050
ø 4.0 mm - 100 m	006101034

3355004A

003401054R

Fuel/oil can

Fuel/oil can, BAM approved, for transporting in the car; red plastic dual purpose can: 6 | petrol + 3 | oil - professional type with graduated scale. Pack: loose.



Fuel/oil can

Fuel can

Fuel can, approved for transporting fuel on the road by the SNCH accreditation agency in compliance with the applicable United Nations standard. Equipped with a flexible extension spout for optimal refueling in all conditions and a "level band" for rapid identification of the remaining fuel level; max capacity 5L. Top quality fuel can, suitable for professional and private use. Pack: carton.



Extension cords to (E - VDE - IMQ standards

Available in various different versions to work easily in the proximity of the home using electric power tools. 250 V/10 A cable 25 m - 3 x 1 mm². Pack: bag.



With Italian plug and Schuko receptacle	001000865
Schuko receptacle	3044102

Funnel

Plastic funnel complete with filter mesh; protects the engine from impurities in the oil. Pack: bag.

V	
a de la companya de l	

Funnel	
i uninci	

Combination wrenches

To remove spark plugs. Also features screwdriver tip for chainsaw chain tensioning. Pack: loose.



19 mm with bar	301000129
17 x 19 mm	2304009R
14 x 21 mm	2304022
10 x 19 mm	2304029
13 x 16 mm	2304017
13 x 19 mm	2304073
19 x 21 mm	66060414



Sundry Accessories



Spark plugs

A comprehesive range of spark plugs, expertly developed for the full range of high performance 2 and 4 stroke engines. A combination of innovative materials and special manufacturing methods will guarantee optimum starting, efficient combustion and lower fuel consumption, prolonging the life of the engine and other moving parts. In addition, the use of high quality oils like **PROSINT 2 EVO** and **EUROSINT 2** EVO ensures that there are fewer unburned residues from combustion, signifying improved performance and less maintenance.

				<u> </u>		TODOU		NOV	011				0 "
Family	Model	1 mm	2 pitch	3 mm	Code	TORCH Model	Code	NGK Model	Code	AMPION Model	ENKER Code Model		Quantity Pack pcs
	125 - 135 - 136 - 138 - 140 - 141 - 142 146 - 151 - 156 - 162 - 170 - 171 - 199 MT 2600 - MT 350 - MT 3500 - MT 370 - MT 3700 - MT 371		M14 x 1.25mm		out	Wodel	3055114	BPMR6A	3055101	RCJ-7Y	out	Widdi	10
	MT 3710 - MT 4100 - MT 411 - MT 4110 - MT 450 - MT 4510	10	M14 v 1 0Emm	0.5		LODIE			2055104D	DC L CV			10
	MTH 440 - MTH 4400 - MTH 510 - MTH 560 - MTH 5100 - MTH 5600 147 - 152 - MT 5200		M14 x 1.25mm M14 x 1.25mm			L8RTF	3055115	BPMR7A	3055104R 3055104R	RCJ-6Y RCJ-6Y			10
Chainsaws	132		M14 x 1.25mm				0000110	Dimini	50030297R	RCJ-8Y			8
	MTT 2500 - MTT 3600 - MT 440 - MT 4400	16	M10 x 1mm	9.5			3055120	CMR7A					10
	MT 6300 - MT 6500	19	M14 x 1.25mm	9.5			3055118	BPMR8Y		RCJ-4			10
	165 HD - 185 HD - 180 - 181 MT 3600 - MT 7200 - MT 8200	19	M14 x 1.25mm	9.5			<mark>3055118</mark>	BPMR8Y					10
	MT 3600 - MT 4000	16	M10 x 1mm	9.5			3055113	CMR6A					10
	PT 2500 - PTX 2500	19	M14 x 1.25mm	9.5			3055115	BPMR7A	3055104R	RCJ-6Y			10
Pruners	PT 2700 - PTX 2700 - PTX 2710	16	M10 x 1mm	9.5			3055120	CMR7A					10
	TS 36 - TS 326 S - TS 327 - TS 327 S - TS 327 L TG 2600 XP - TG 2750 XP - TGS 2750 XP	19	M14 x 1.25mm	9.5			3055115	BPMR7A	3055104R	RCJ-6Y			10
ledgetrimmers	TG 2550 - TG 2650 XP - TG 2800 XP TGS 2800 XP - DS 2800 H - DS 2400 H DS 2400 HL - TG 2460 P - TG 2470 P - TGS 2470 P	16	M10 x 1mm	12.7 *			3055112	CMR7H					10
Blowers	SA 2062 - SA 3000 - SA 2700 - SA 2700 BP		M14 x 1.25mm	9.5			3055114	BPMR6A	3055101	RCJ-7Y			10
Blowers	SA 2026	19	M14 x 1.25mm	9.5			3055115	BPMR7A	3055104R	RCJ-6Y			10
Nultimate	Engine unit	19	M14 x 1.25mm	9.5			<mark>3055115</mark>	BPMR7A	3055104R	RCJ-6Y			1(
	8250 - 8250 D - 8250 ERGO	19	M14 x 1.25mm	9.5			3055115	BPMR7A	3055104R	RCJ-6Y			10
	DS 4000 - DS 4300 - DS 4310 - DS 4310 - DS 4500 DS 5300 - DS 5500 BOSS - DSF 4300 - DSF 4310 DSF 4500 - DSF 5300 - DSF 5500	19	M14 x 1.25mm	9.5			3055118	BPMR8Y					10
	DSH 250 - DSH 2500 - DSH 400 - DSH 4000	19	M14 x 1.25mm	9.5		L8RTF			3055104R	RCJ-6Y			1(
	STARK 25	19	M14 x 1.25mm	9.5			3055114	BPMR6A	3055101	RCJ-7Y	<mark>3055109</mark>	FSC75PR	10
	STARK 2500	19	M14 x 1.25mm	9.5			3055118	BPMR8Y		RCJ-4			
Brushcutters	DS 2700 - DS 2800 - DS2800 H DS 3000 -DS 3000 D - DS 3200	16	M10 x 1mm	9.5			3055120	CMR7A					10
	DS 220 - DS 240 - DS 2200 - DS 2400 - DS 2500	16	M10 x 1mm	12.7 *			3055112	CMR7H					10
	DS 3500 - DS 3800 - DS 4200 - 8300 - 8350 8400 - 8510 - 8460 - 8530 - 8550 BOSS STARK 40 - 8355 - 8405 - 4410 BP DSF 4200 ERGO - 8465 - 8535 ERGO - 8410 STARK 37 - STARK 38 - STARK 42 - STARK 44 STARK 3700 - STARK 3800 - STARK 3810 STARK 4400 - STARK 4410 - EF 3600 - EF 4300	19	M14 x 1.25mm	19			3055115	BPMR7A	3055104R	RCJ-6Y			10
,	B&S: 450 - 550 - 575EX - 675EXI 675IS - 750 - 800 - 850	16	M14 x 1.25mm	19					3055122	RC12YC			10
Engines for: _awnmowers Flail mowers	HONDA: GCV 160 - GXV 160 - GCV 190 - GP 160 GX 160 - GX 200 - GX 270 - GX 340	21	M14 x 1.25mm	19					3055123	RN9YC			1(
Garden Tractors Transporters Rotary Tillers	EMAK: K40 - K50 - K55 - K60 - K500 - K600 K650 - K700 - K800 - K800HC - K800HT	-	M14 x 1.25mm						3055123	RN9YC			10
lotary micro	EMAK 300 H		M14 x 1.25mm		3055007R	E6RTC			0055400	DOTOVO			
	EMAK: K1250AVD - K1450AVD - K1600AVD MP 300 - MP 3000		M14 x 1.25mm M14 x 1.25mm				3055118	BPMR8Y	3055122	RC12YC RCJ-4			10
Nater Pumps	PA 1030 - PA 1040 - PA 1050 - PA 1100 - PC 1050 - C19/20		M14 x 1.25mm				3055114	BPMR6A	3055101	RCJ-7Y			10
	AT 2062		M14 x 1.25mm				3055114	BPMR6A	3055101	RCJ-7Y			10
Backpack Vistblowers	AT 800 - AT 8000	19	M14 x 1.25mm	9.5			3055115	BPMR7A	3055104R	RCJ-6Y			1(
VIISIDIOWEIS	AT 2050 - AT 2080 - AT 2090	19	M14 x 1.25mm	9.5			3055114	BPMR6A	3055101	RCJ-7Y			1
Backpack Sprayers	IS 2026	19	M14 x 1.25mm	9.5			3055115	BPMR7A	3055104R	RCJ-6Y			1
Wheelbarrow sprayers	IC 2050 - IC 2080	19	M14 x 1.25mm	9.5			3055114	BPMR6A	3055101	RCJ-7Y			1(
	SO 2500 - SO 2500 L	19	M14 x 1.25mm	9.5			3055115	BPMR7A	3055104R	RCJ-6Y			10
Shakers	SO 5300 ERGO - SO 5500 ERGO	19	M14 x 1.25mm	9.5			3055114	BPMR6A	3055101	RCJ-7Y			1(
Rotary Tillers	MZ 2050 RKS - MZ 2080 RKS MZ 2075 RK - MZ 2097 RK	21	M14 x 1.25mm	19					3055123	RN9YC			1(
Forth August	TR 1585 R	19	M14 x 1.25mm	9.5			<mark>3055118</mark>	BPMR8Y		RCJ-4			1(
Earth Augers	TR 1540 - TR 1551 - TR 1581	19	M14 x 1.25mm	9.5			3055114	BPMR6A	3055101	RCJ-7Y			10
Powercutters	TT 162 - TT 163 - TT 180 - TT 183	19	M14 x 1.25mm	95			3055118	BPMR8Y		RCJ-4			1

* Long thread

Standard Compatible



General warnings

Data and illustrations published in the catalogue are not binding where specifications of materials are concerned, given that these will always be subject to technical improvement. Technical specifications given in the catalogue are subject to change without notice, as also are directions relating to general use of the equipment.

Certain items are not available in all countries, or are available only on request.







Subject to modifications. Some models one available for certain markets only. - Mod. 3085520C - 2021



It's an Emak S.p.A. trademark 42011 Bagnolo in Piano (RE) Italy www.myefco.com Yww www.youtube.com/MyEfco If www.facebook.com/Efcoltalia I www.instagram.com/Efcoltalia